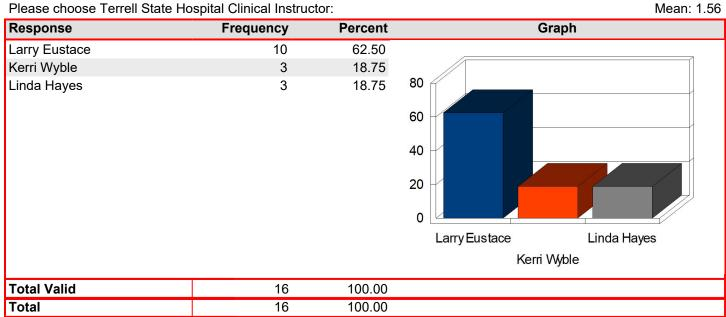
Trinity Valley Community College

ADN Level IV Evaluation Report

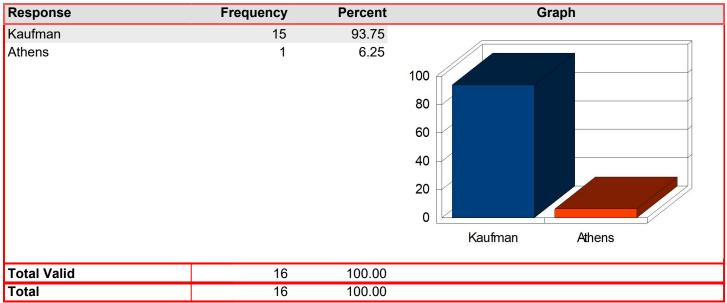
Spring 2019

Response	Frequency	Percent	Graph
Melodie Wong	3	18.75	
Lori Cook	3	18.75	
Bob Lumpkins	0	0.00	40
Gail Ellis	5	31.25	
Rachel Akpom	0	0.00	30
			20 10 0 Melodie Wong Bob Lumpkins Rachel Akpom Lori Cook Gail Ellis
Total Valid	11	68.75	
Invalid Response	5	31.25	
Total	16	100.00	

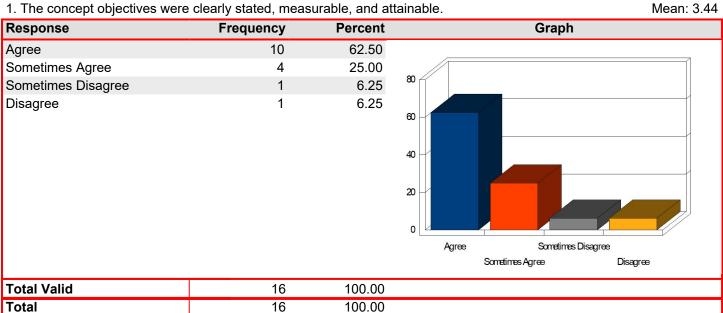
Please choose Terrell State Hospital Clinical Instructor:



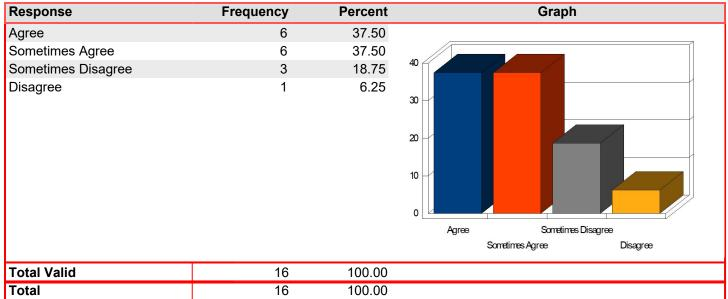
Please choose location:



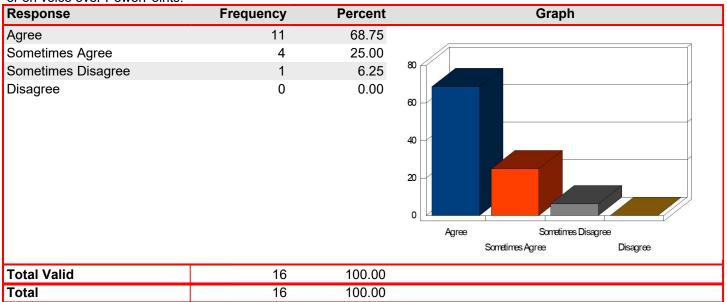
1. The concept objectives were clearly stated, measurable, and attainable.



2. The exams covered the concept objectives.



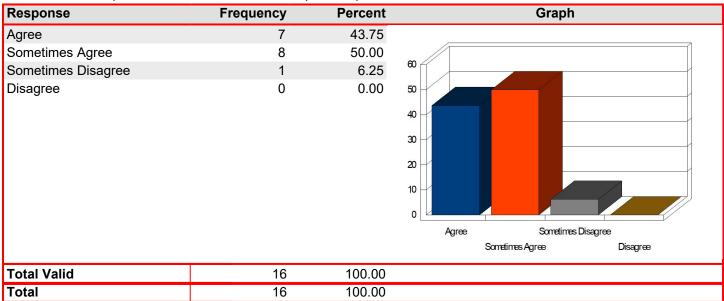
3. The classroom instructors presented current information about their concept and key examples in class Mean: 3.63 or on voice over PowerPoints.



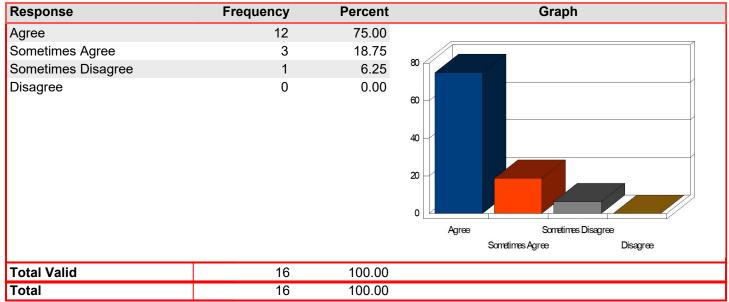
4. The classroom instructors were organized in their presentations in class or on voice over PowerPoints. Mean: 3.56

Response	Frequency	Percent	Graph
Agree	11	68.75	
Sometimes Agree	3	18.75	
Sometimes Disagree	2	12.50	80
Disagree	0	0.00	60 40 40 40 40 40 40 40 40 40 4
Total Valid	16	100.00	
Total	16	100.00	

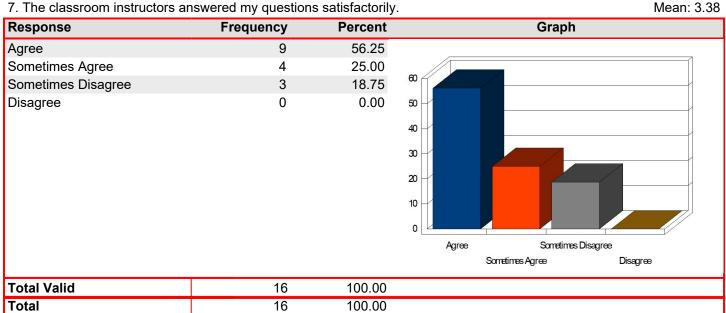
5. The classroom presentations covered the concepts in depth in class or on voice over PowerPoints.



6. The classroom instructors asked questions during class which stimulated discussion and critical thinking. Mean: 3.69

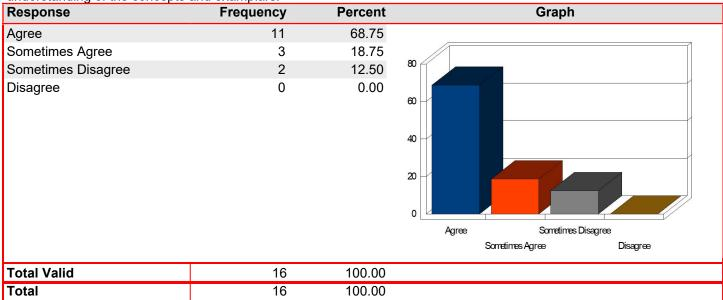


7. The classroom instructors answered my questions satisfactorily.

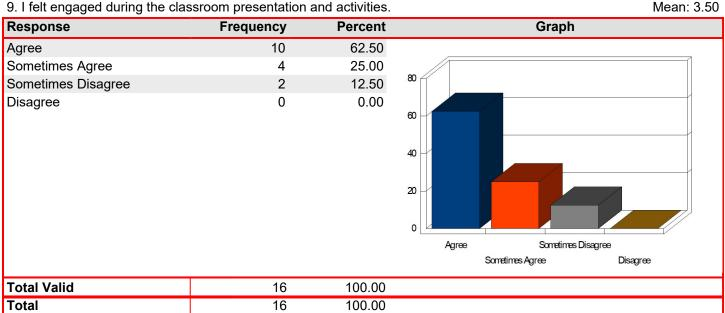


8. The classroom instructors used a variety of interactive activities to help students gain a depth to understanding of the concepts and examplars.

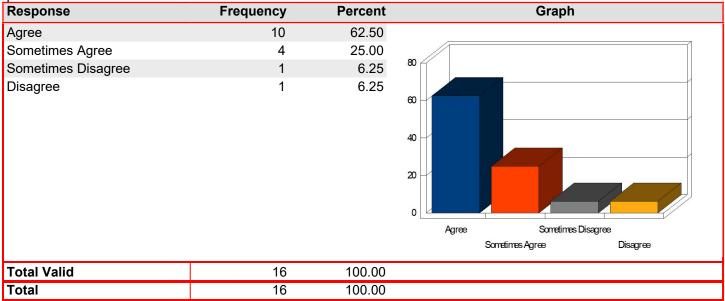
Mean: 3.56



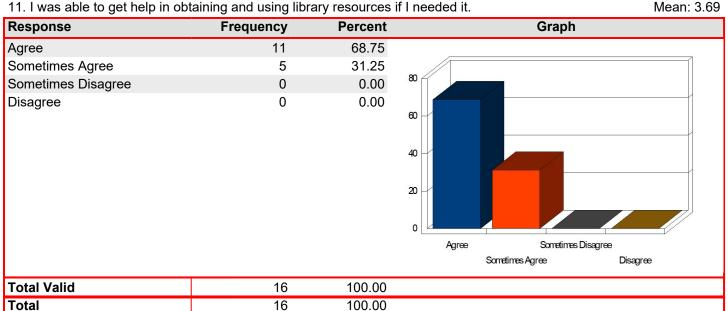
9. I felt engaged during the classroom presentation and activities.



10. I have improved my understanding of concepts and principles related to patient care by the instructors' Mean: 3.44 presentations.

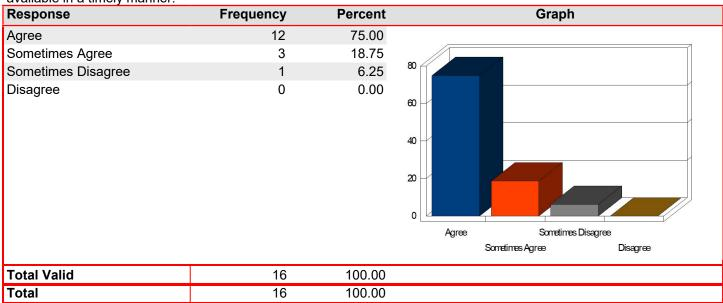


11. I was able to get help in obtaining and using library resources if I needed it.

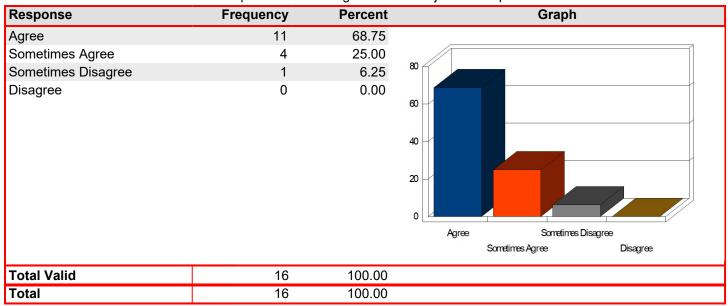


12. Learning resources are current, comprehensive, use contemporary technology, accessible and available in a timely manner.

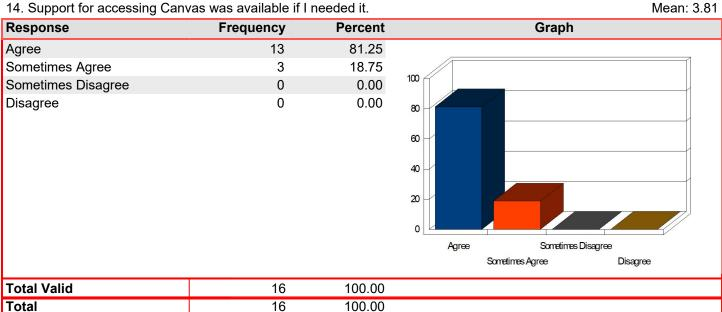
Mean: 3.69



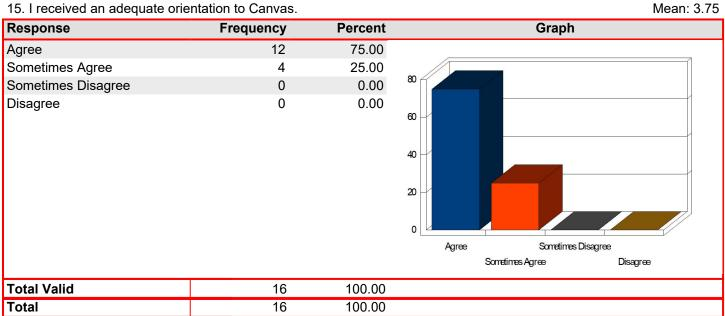
13. Canvas resources and activities helped me in meeting the course objectives/requirements.



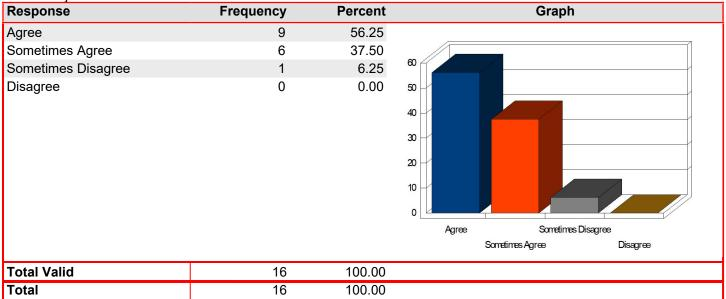
14. Support for accessing Canvas was available if I needed it.



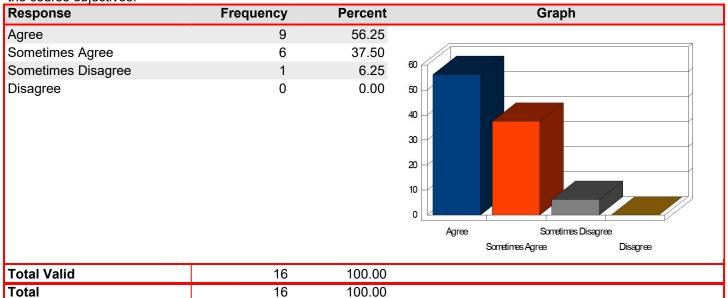
15. I received an adequate orientation to Canvas.



16. The Medical-Surgical Textbook was easy to understand and provided adequate information to meet the Mean: 3.50 course objectives.

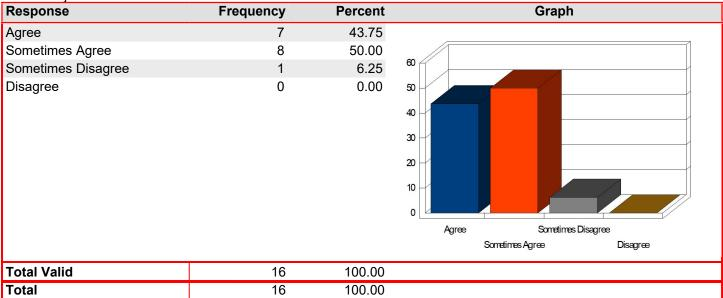


17. The Pediatric/Obstetrics Textbook was easy to understand and provided adequate information to meet Mean: 3.50 the course objectives.

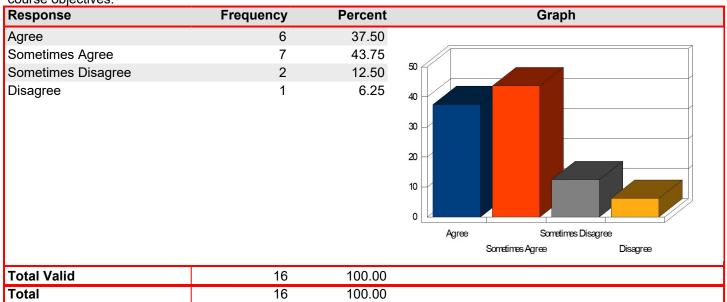


18. The Psychiatric Textbook was easy to understand and provided adequate information to meet the course objectives.

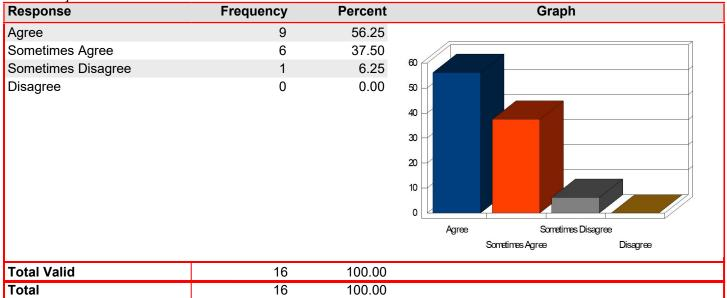
Mean: 3.38



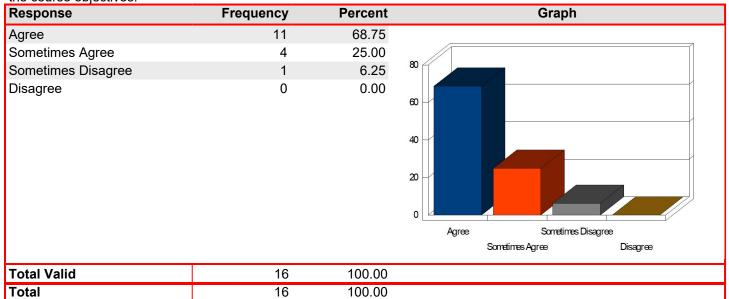
19. The Pharmacology Textbook was easy to understand and provided adequate information to meet the Mean: 3.13 course objectives.



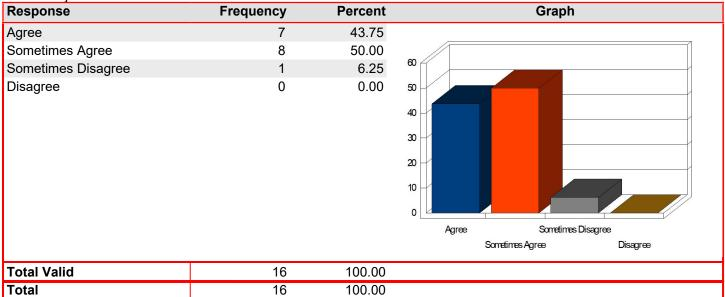
20. The Fundamentals Textbook was easy to understand and provided adequate information to meet the Mean: 3.50 course objectives.



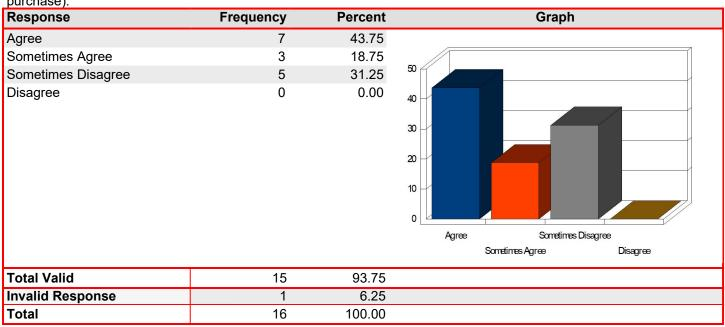
21. The Health Assessment Textbook was easy to understand and provided adequate information to meet Mean: 3.63 the course objectives.



22. The Trends & Issues Textbook was easy to understand and provided adequate information to meet the Mean: 3.38 course objectives.



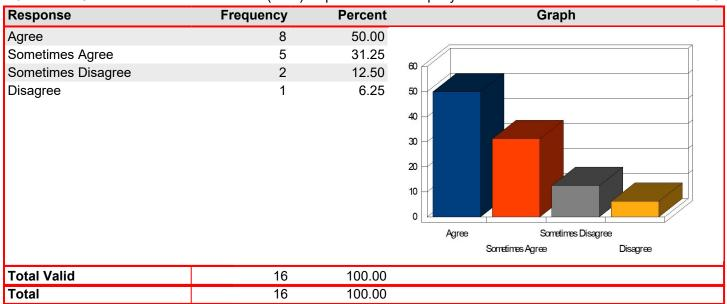
23. The E-books were easy to navigate and helpful to me during the semester (mark N/A if you did not purchase).



24. Nursing Concepts on-line (EAQ) helped me to prepare for exams, including HESI.

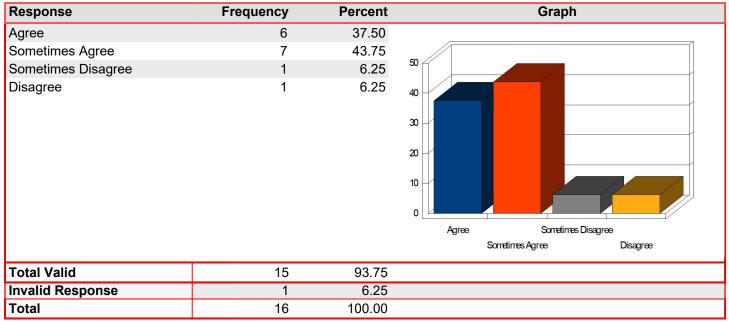
Mean: 3.60

Response	Frequency	Percent	Graph
Agree	9	56.25	
Sometimes Agree	6	37.50	
Sometimes Disagree	0	0.00	
Disagree	0	0.00	50 40 30 20 10 0
			Agree Sometimes Disagree
			Sometimes Agree Disagree
Total Valid	15	93.75	
Invalid Response	1	6.25	
Total	16	100.00	



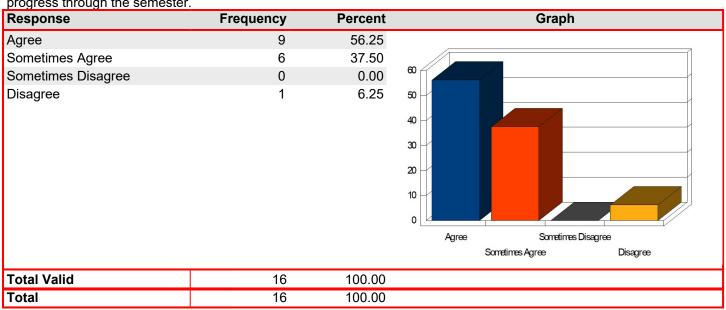
26. The Pharmacology on-line course helped me understand pharmacology.



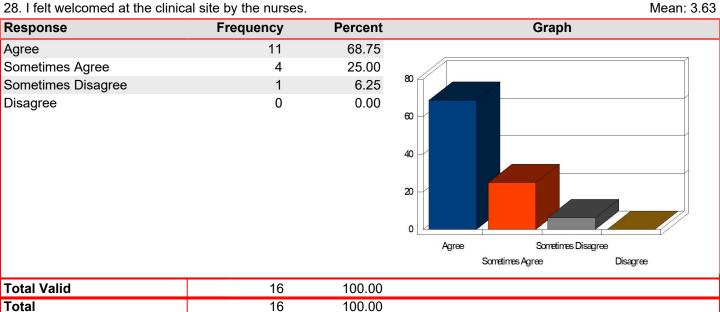


27. The semester syllabus was easy to understand and provided adequate information to guide my progress through the semester.

Mean: 3.44

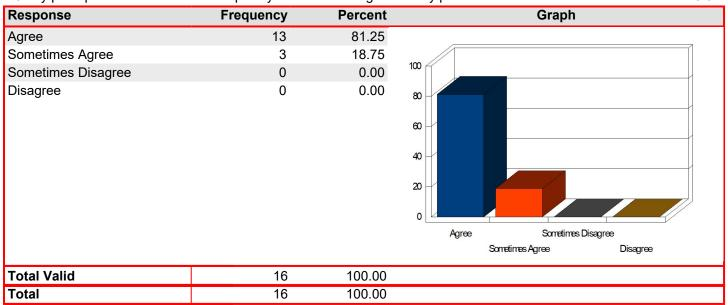


28. I felt welcomed at the clinical site by the nurses.



29. My preceptors communicated adequately with me with regards to my patients.





30. My preceptors demonstrated professional behaviors.

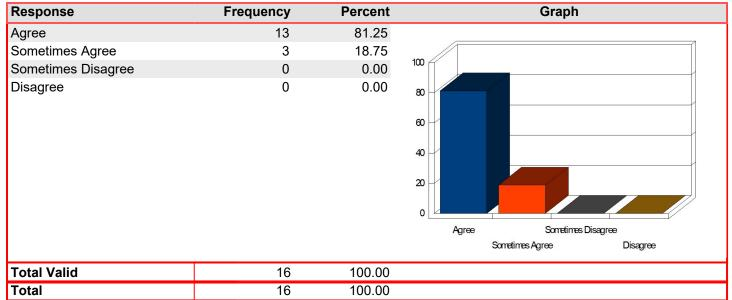
Response Frequency Percent Graph 14 Agree 87.50 Sometimes Agree 2 12.50 100 Sometimes Disagree 0 0.00 Disagree 0 0.00 80 60 40 20 0 Agree Sometimes Disagree Sometimes Agree Disagree **Total Valid** 16 100.00 100.00 Total 16

31. My preceptors provided safe, competent patient care.

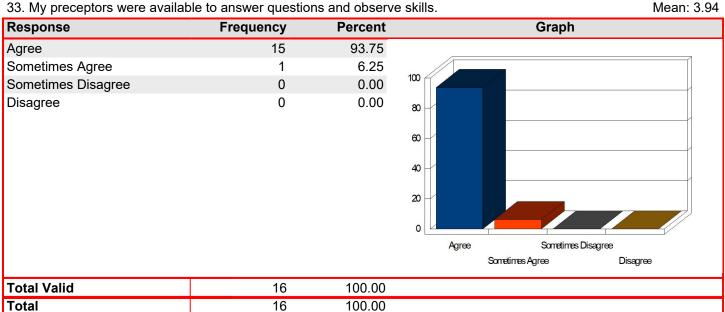
Mean: 4.00 Response Frequency Percent Graph Agree 16 100.00 Sometimes Agree 0 0.00 100 Sometimes Disagree 0 0.00 Disagree 0 0.00 80 60 40 20 0 Agree Sometimes Disagree Sometimes Agree Disagree **Total Valid** 16 100.00 Total 16 100.00

32. My preceptors gave me constructive feedback regarding my performance.



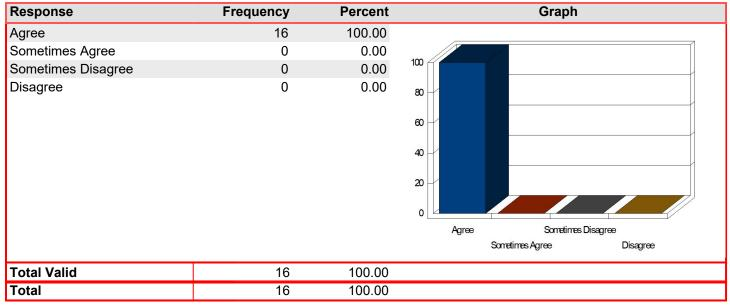


33. My preceptors were available to answer questions and observe skills.

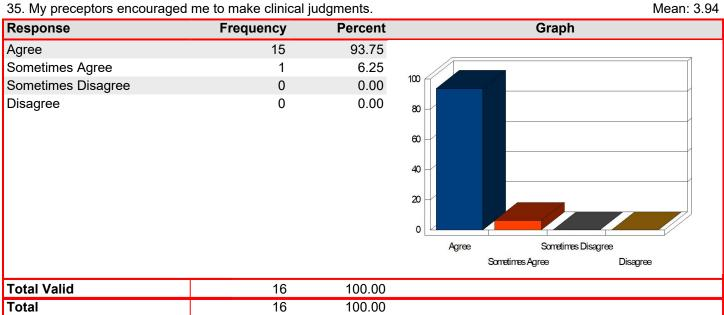


34. My preceptors evaluated my performance fairly.

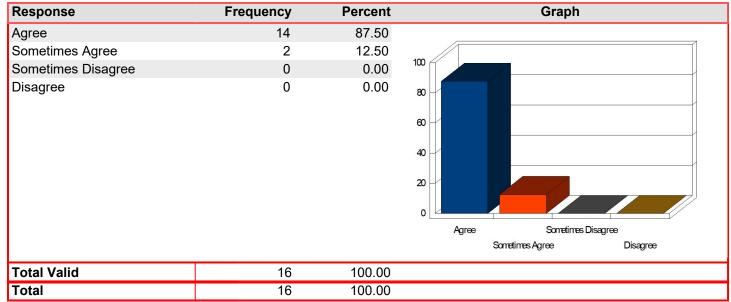
Mean: 4.00



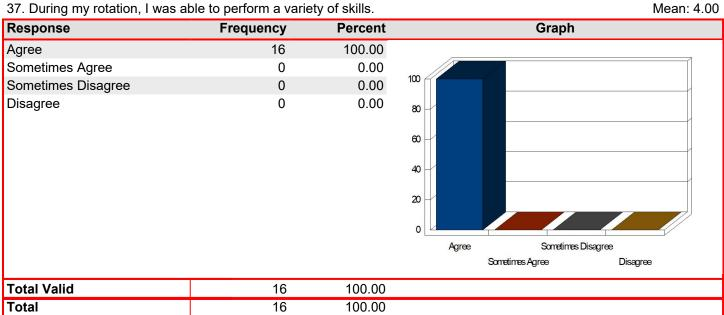
35. My preceptors encouraged me to make clinical judgments.



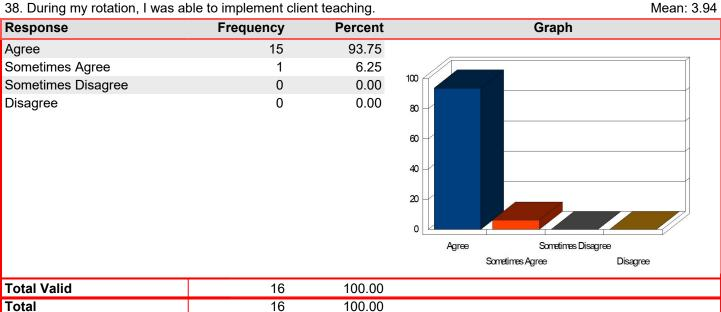




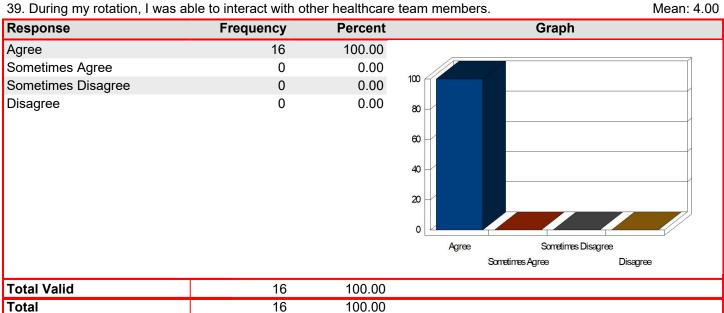
37. During my rotation, I was able to perform a variety of skills.



38. During my rotation, I was able to implement client teaching.

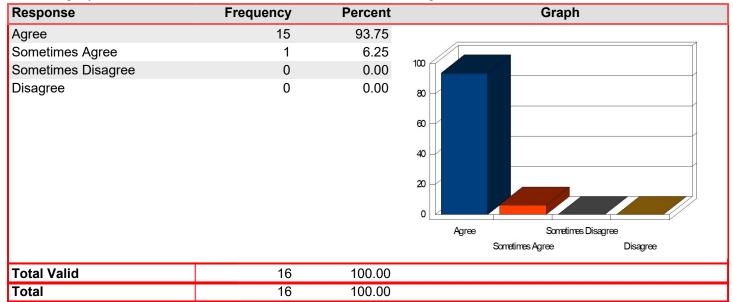


39. During my rotation, I was able to interact with other healthcare team members.

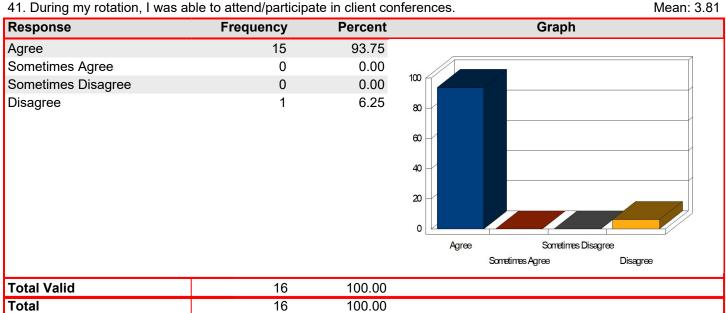


40. During my rotation, I was able to observe the role of the nurse manger.

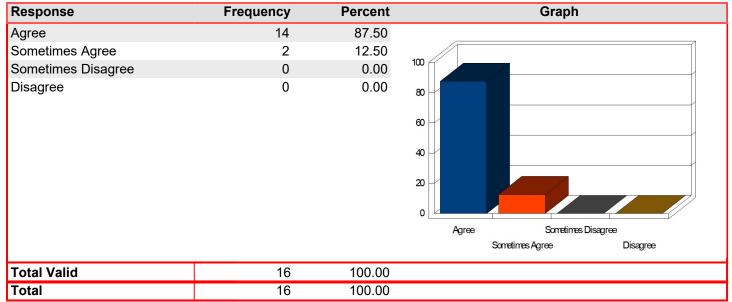




41. During my rotation, I was able to attend/participate in client conferences.

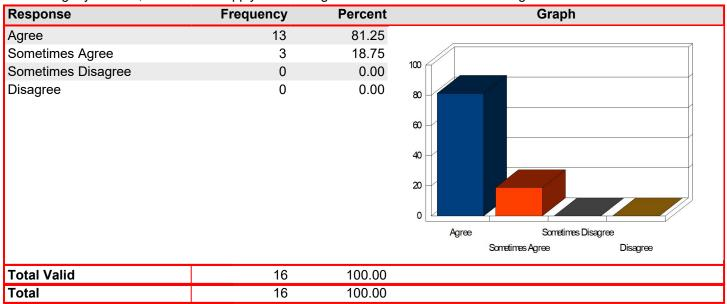


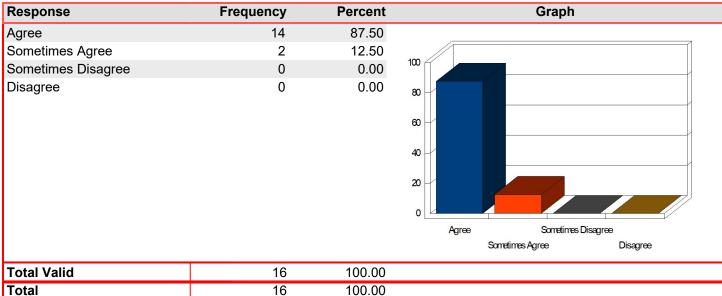




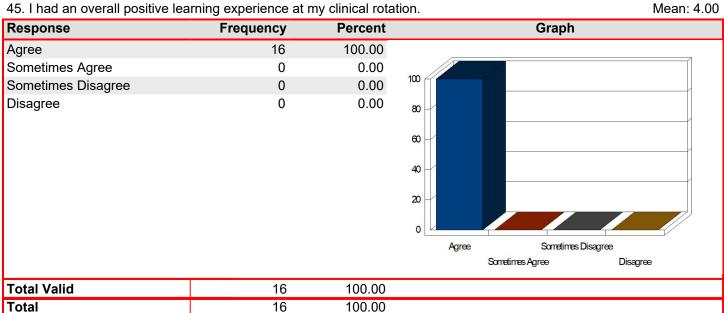
43. During my rotation, I was able to apply the Nursing Practice Act in the clinical setting.







45. I had an overall positive learning experience at my clinical rotation.

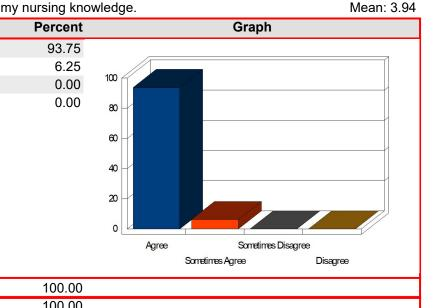


46. This rotation assisted me in preparing for graduation.

Response Frequency Percent Graph 14 87.50 Agree Sometimes Agree 1 6.25 100 Sometimes Disagree 1 6.25 Disagree 0 0.00 80 60 40 20 0 Agree Sometimes Disagree Sometimes Agree Disagree **Total Valid** 16 100.00 16 100.00 Total

47. This rotation helped me to integrate and apply my nursing knowledge.

Response Frequency Percent Graph Agree 15 93.75 Sometimes Agree 1 6.25 100 Sometimes Disagree 0 0.00 Disagree 0 0.00 80 60 40 20 0 Agree Sometimes Disagree Sometimes Agree Disagree **Total Valid** 16 100.00 Total 16 100.00



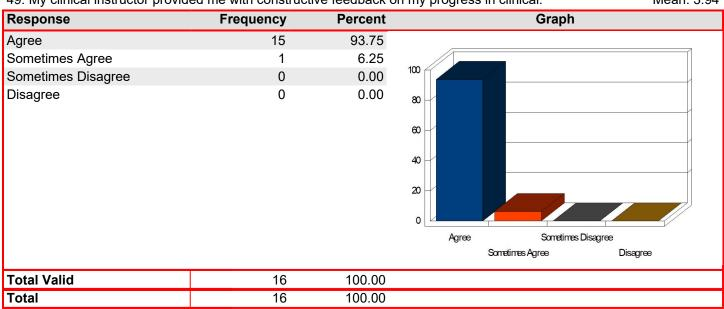
48. My instructor was available if I needed assistance during clinical.

Response Frequency Percent Graph 16 100.00 Agree Sometimes Agree 0 0.00 100 Sometimes Disagree 0 0.00 Disagree 0 0.00 80 60 40 20 0 Agree Sometimes Disagree Sometimes Agree Disagree **Total Valid** 16 100.00 100.00 Total 16

49. My clinical instructor provided me with constructive feedback on my progress in clinical.

Mean: 3.94

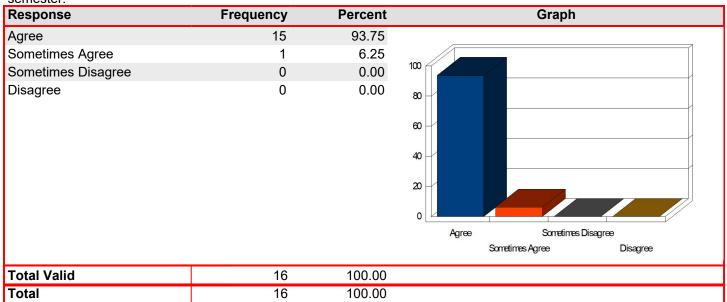
Mean: 4.00



50. Canvas discussions helped me to meet clinical objectives.

Mean: 3.63 Response Frequency Percent Graph 12 75.00 Agree Sometimes Agree 2 12.50 80 2 Sometimes Disagree 12.50 Disagree 0 0.00 60 40 20 0 Agree Sometimes Disagree Sometimes Agree Disagree **Total Valid** 16 100.00 100.00 Total 16

51. I was able to apply my understanding of professional and health care concepts to clinical situations this Mean: 3.94 semester.

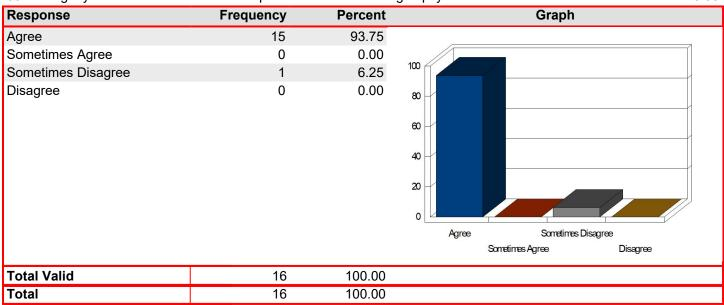


Response	Frequency	Percent	Graph
Agree	12	75.00	
Sometimes Agree	0	0.00	
Sometimes Disagree	0	0.00	80
Disagree	0	0.00	
			Agræ Sometimes Disægræ
			Sometimes Agree Disagree
Total Valid	12	75.00	
Invalid Response	4	25.00	
Total	16	100.00	

53. During my rotation I was	s able to develop a better understanding	ng of psychiatric disorders.

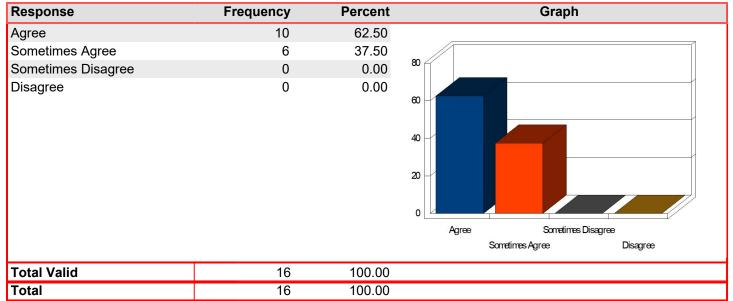


Mean: 4.00

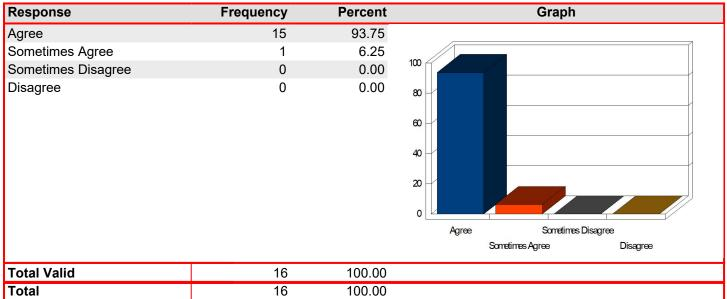


54. During my rotation I was able to improve my communication skills with patients.

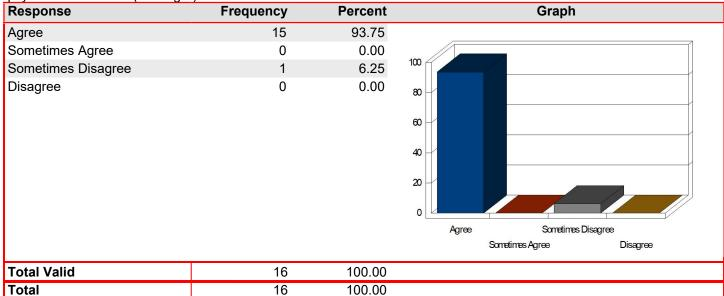




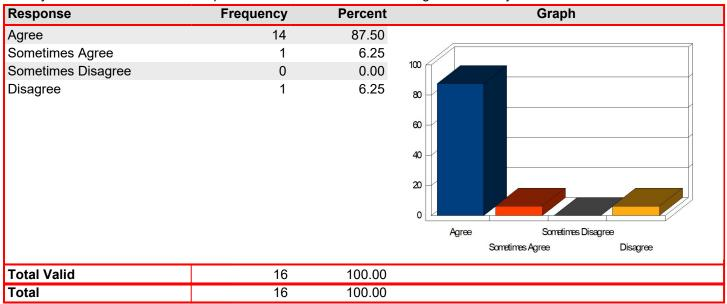
55. During my rotation I developed a better recognition of the safety needs of cognitively impaired patients. Mean: 3.94



56. During my rotation, I developed a better understanding of management of behaviors of patients with Mean: 3.88 psychiatric disorders (i.e. anger)



57. My clinical instructor facilitated post-conference to enhance meeting of clinical objectives.



58. My instructor was available if I needed assistance during clinical.

Response	Frequency	Percent	Graph
Agree	14	87.50	
Sometimes Agree	1	6.25	
Sometimes Disagree	0	0.00	100
Disagree	1	6.25	80 60 40 40 40 40 40 40 40 40 40 4
Total Valid	16	100.00	
Total	16	100.00	