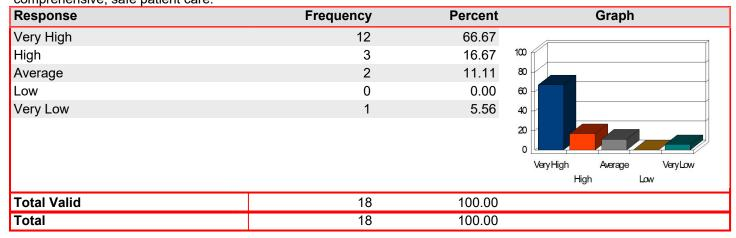
## **Trinity Valley Community College**

## **ADN Graduates**

## 2018

I use clinical reasoning and knowledge based on the nursing program of study, evidenced-based practice outcomes, and research based policies and procedures as the basis for decision-making and comprehensive, safe patient care.

Mean: 4.39



I demonstrate skills in using patient care technologies and information systems that support safe nursing practice.

Mean: 4.33

Response	Frequency	Percent	Graph
Very High	10	55.56	
High	6	33.33	100
Average	1	5.56	80
Low	0	0.00	60
Very Low	1	5.56	40 20 Very High Average Very Low High Low
Total Valid	18	100.00	
Total	18	100.00	

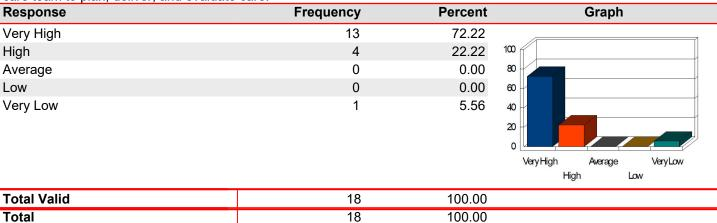
I promote safety and quality improvement as an advocate and manager of nursing care.

Mean: 4.	.4	1
----------	----	---

Response	Frequency	Percent	Graph
Very High	10	58.82	
High	6	35.29	100
Average	0	0.00	80
Low	0	0.00	60
Very Low	1	5.88	40
			20
			VeryHigh Average VeryLow
			High Low
Total Valid	17	100.00	
Total	17	100.00	

I coordinate, collaborate and communicate with diverse patients, families and the interdisciplinary health

care team to plan, deliver, and evaluate care.



I adhere to standards of practice within legal, ethical, and regulatory frameworks of the professional nurse. Mean: 4.61

Response	Frequency	Percent	Graph
Very High	15	83.33	
High	1	5.56	100
Average	1	5.56	80
Low	0	0.00	60
Very Low	1	5.56	40
			20
			VeryHigh Average VeryLow High Low
Total Valid	18	100.00	
Total	18	100.00	

I demonstrate knowledge of delegation, management, and leadership skills.

Mean: 4.17

Mean: 4.56

Response	Frequency	Percent	Graph
Very High	8	44.44	
High	7	38.89	100
Average	2	11.11	80
Low	0	0.00	60
Very Low	1	5.56	VeryHigh Average VeryLow High Low
Total Valid	18	100.00	
Total	18	100.00	

I demonstrate behavior that reflects the values and ethics of the nursing profession, including a spirit of inquiry.

Mean: 4.61

Response Frequency Percent Graph Very High 14 77.78 High 3 16.67 0 Average 0.00 80 Low 0 0.00 60 5.56 Very Low 40 20 Very High **Total Valid** 18 100.00 Total 18 100.00

I received content in my nursing program that was appropriate for me to meet my role expectations as a mean: 3.94 graduate.

Response	Frequency	Percent	Graph
Very High	5	27.78	
High	7	38.89	100
Average	6	33.33	80
Low	0	0.00	60
Very Low	0	0.00	Very High Average Very Low High Low
Total Valid	18	100.00	
Total	18	100.00	

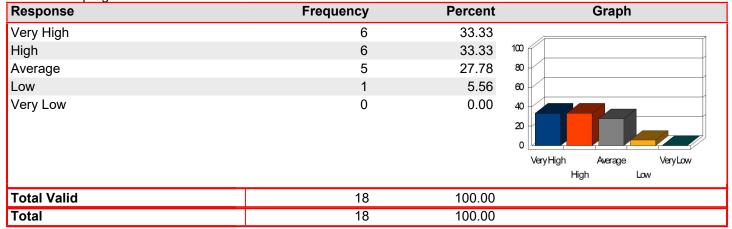
I demonstrate knowledge of course content that is appropriate to the role expectations of graduates. Mean: 4.12

Response	Frequency	Percent	Graph
Very High	7	41.18	
High	7	41.18	100
Average	2	11.76	80
Low	0	0.00	60
Very Low	1	5.88	40
			20
			Very High Average Very Low
			High Low
Total Valid	17	100.00	
Total	17	100.00	

I think the clinical experiences were sufficient in quality and quantity to provide opportunities for me to

Mean: 3.94

achieve the program outcomes.



I was prepared to apply nursing concepts in the care of a variety of patients.

Mean: 3.88

Response	Frequency	Percent	Graph
Very High	6	35.29	
High	6	35.29	100
Average	3	17.65	80
Low	1	5.88	60
Very Low	1	5.88	40 20 Very High Average Very Low
			High Low
Total Valid	17	100.00	
Total	17	100.00	

Overall, how would you rate your job performance since graduation?

Mean: 4.06

Response	Frequency	Percent	Graph
Very High	7	38.89	
High	7	38.89	100
Average	3	16.67	80
Low	0	0.00	60
Very Low	1	5.56	VeryHigh Average VeryLow High Low
Total Valid	18	100.00	
Total	18	100.00	

Response	Frequency	Percent	Graph
Very High	5	27.78	
High	8	44.44	100
Average	4	22.22	80
Low	1	5.56	60
Very Low	0	0.00	VeryHigh Average VeryLow High Low
Total Valid	18	100.00	
Total	18	100.00	