Trinity Valley Community College

Learning Day

Spring 2017

What is your primary role at TVCC?

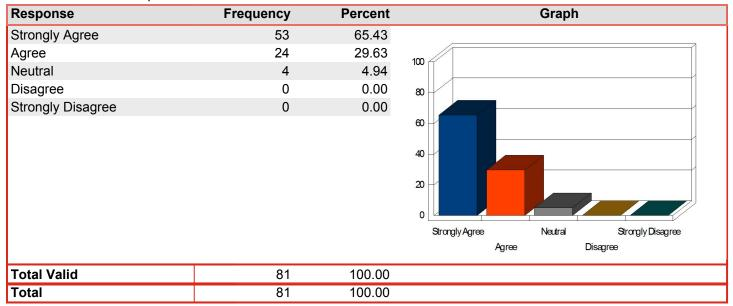
Mean: 1.93

Response	Frequency	Percent	Graph
Administrator	12	14.81	
Faculty	63	77.78	
Staff	6	7.41	100 80 60 40 20 0
			Administrator Staff
			Faculty
Total Valid	81	100.00	
Total	81	100.00	

Which is your primary campus?

Mean: 4.54

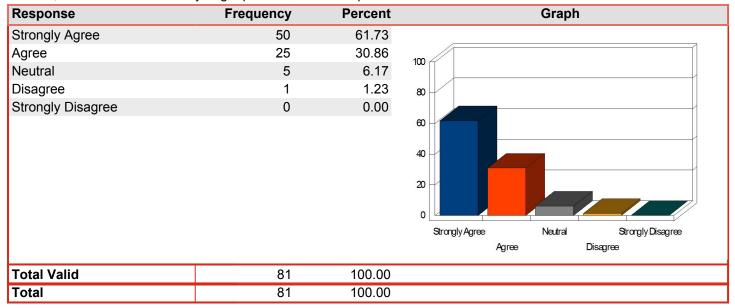
Response	Frequency	Percent	Graph
Athens	58	71.60	
Terrell	11	13.58	100
Palestine	11	13.58	100
HSC-Kaufman	0	0.00	80
TDCJ	1	1.23	60
			40
			20
			Athens Palestine TDCJ
			Terrell HSC-Kaufman
Total Valid	81	100.00	
Total	81	100.00	



The food met expectations.

Mean: 4.30

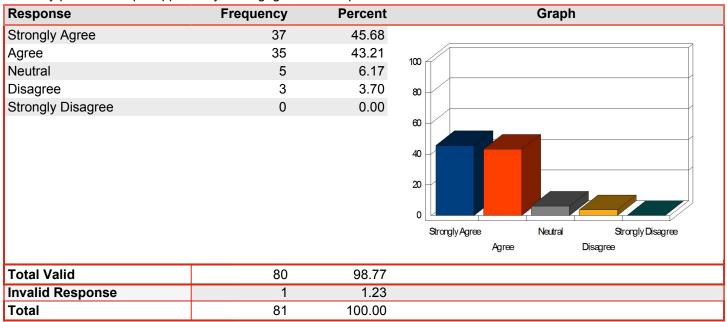
Response	Frequency	Percent	Graph
Strongly Agree	37	45.68	
Agree	32	39.51	100
Neutral	8	9.88	
Disagree	1	1.23	80
Strongly Disagree	1	1.23	Strongly Agree Neutral Strongly Disagree Agree Disagree
Total Valid	79	97.53	
Invalid Response	2	2.47	
Total	81	100.00	



I gained something positive from the general session.

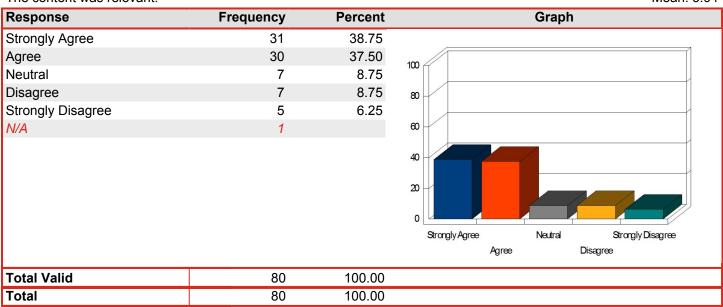
Mean: 4.22

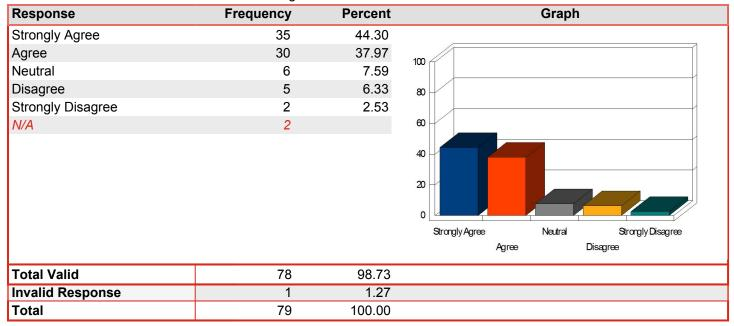
Response	Frequency	Percent	Graph
Strongly Agree	40	49.38	
Agree	28	34.57	100
Neutral	5	6.17	100
Disagree	7	8.64	80
Strongly Disagree	1	1.23	60 40 20 0
			Strongly Agree Neutral Strongly Disagree
			Agree Disagree
Total Valid	81	100.00	
Total	81	100.00	



The content was relevant.

Mean: 3.94

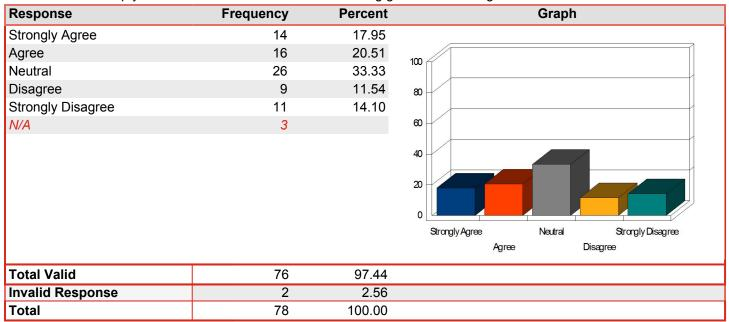




I can apply techniques I learned today in my classroom.

Mean: 3.66

Response	Frequency	Percent	Graph
Strongly Agree	24	32.43	
Agree	20	27.03	100
Neutral	16	21.62	
Disagree	6	8.11	80
Strongly Disagree	7	9.46	
N/A	7		∞
			20
			0
			Strongly Agree Neutral Strongly Disagree Agree Disagree
Total Valid	73	98.65	
Invalid Response	1	1.35	
Total	74	100.00	



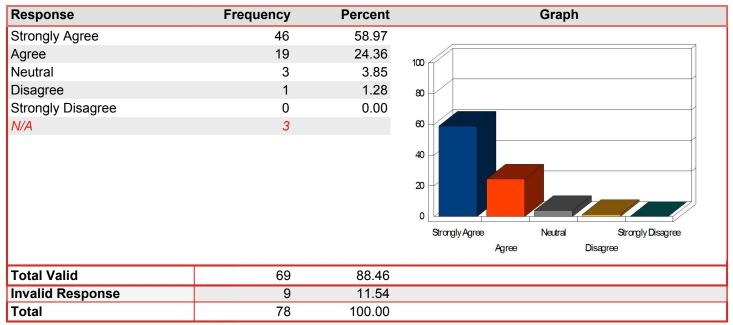
Please select which presentation you attended.

Mean: 3.11

Response	Frequency	Percent	Graph
Multigenerational Divide Annette Faulk	19	23.46	100
Fast Facts about LTC Cade Allen	7	8.64	80
Cyber Security Lonie Packer	3	3.70	
Handling Active Shooters Kendell Wellman	19	23.46	60
Healthy Safe and Secure Campus Panel Discussion John Miles David Graem Stewart Newby	2	2.47	40
TVCC REACH Honors Program Michael Felty	9	11.11	
Learning Framework Faculty Recruiting Information Maribeth McAnally	10	12.35	
None	12	14.81	
Total Valid	81	100.00	
Total	81	100.00	

The content was relevant.

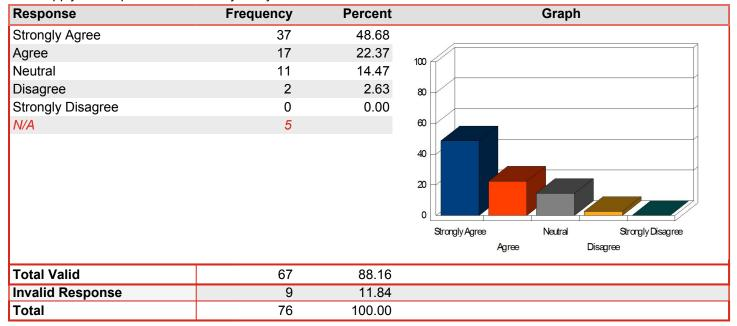
Mean: 4.59



The comments and discussions were interesting.

Mean: 4.54

Response	Frequency	Percent	Graph
Strongly Agree	41	52.56	
Agree	25	32.05	100
Neutral	2	2.56	100
Disagree	1	1.28	80
Strongly Disagree	0	0.00	
N/A	3		60
			20
			Strongly Agree Neutral Strongly Disagree
			Agree Disagree
Total Valid	69	88.46	
Invalid Response	9	11.54	
Total	78	100.00	



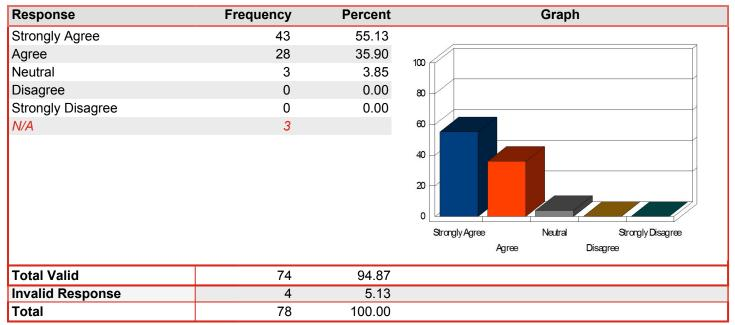
Did the session help you better understand the student learning goals of the college?

Mean: 4.22

Response	Frequency	Percent	Graph
Strongly Agree	28	36.84	
Agree	26	34.21	100
Neutral	8	10.53	
Disagree	3	3.95	80
Strongly Disagree	0	0.00	
N/A	5		∞
			40 20 Strongly Agree Neutral Strongly Disagree
			Agree Disagree
Total Valid	65	85.53	
Invalid Response	11	14.47	
Total	76	100.00	

The content was relevant.

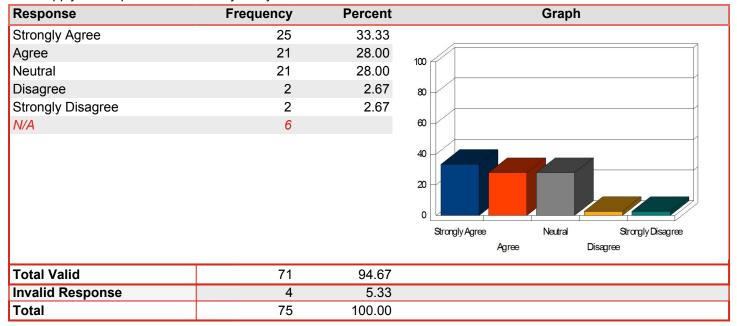
Mean: 4.54



The comments and discussions were interesting.

Mean: 4.07

Response	Frequency	Percent	Graph
Strongly Agree	28	35.90	
Agree	27	34.62	100
Neutral	14	17.95	
Disagree	3	3.85	80
Strongly Disagree	1	1.28	
N/A	3		60
			20
			Strongly Agree Neutral Strongly Disagree
			Agree Disagree
Total Valid	73	93.59	
Invalid Response	5	6.41	
Total	78	100.00	



Did the session help you better understand the student learning goals of the college?

Mean: 3.54

Response	Frequency	Percent	Graph
Strongly Agree	16	21.62	
Agree	17	22.97	100
Neutral	24	32.43	100
Disagree	7	9.46	80
Strongly Disagree	3	4.05	
N/A	7		∞
			20 Strongly Agree Neutral Strongly Disagree
			Agree Disagree
			. 8.55
Total Valid	67	90.54	
Invalid Response	7	9.46	
Total	74	100.00	

If applicable, please select a session that you were very interested in attending but weren't able to attend because it conflicted with another session you attended.

Mean: -

Response	Frequency	Percent	Graph
Multigenerational Divide Annette Faulk	0	0.00	100
Fast Facts about LTC Cade Allen	11	12.94	80
Cyber Security Lonie Packer	9	10.59	80
Handling Active Shooters Kendell Wellman	13	15.29	60
Healthy Safe and Secure Campus Panel Discussion John Miles David Graem Stewart Newby	10	11.76	20
TVCC REACH Honors Program Michael Felty	7	8.24	
Learning Framework Faculty Recruiting Information Maribeth McAnally	9	10.59	
Total Valid	47	55.29	
Invalid Response	38	44.71	
Total	85	100.00	