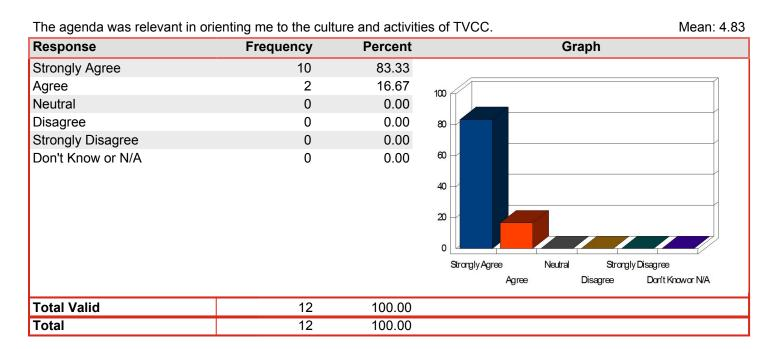
Trinity Valley Community College

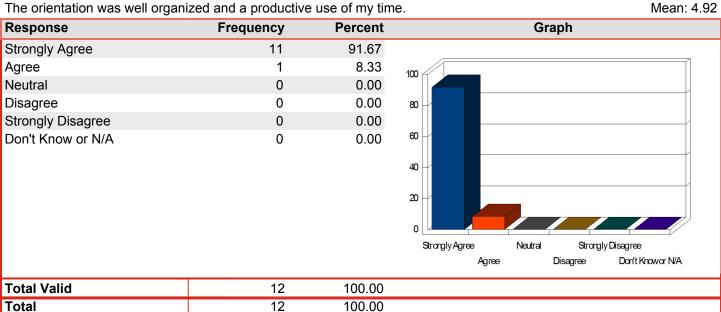
New Staff/Faculty Orientation

2018 Fall



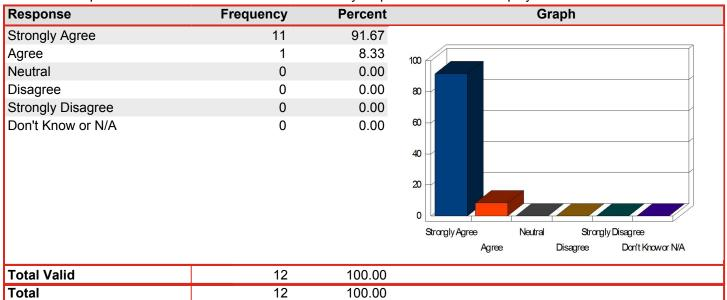
The orientation provided me with useful information about the services available at TVCC. Mean: 5.00 Response Frequency Percent Graph Strongly Agree 100.00 12 0 Agree 0.00 100 0 Neutral 0.00 Disagree 0 0.00 80 Strongly Disagree 0 0.00 0.00 60 Don't Know or N/A 0 40 20 0 Neutral Strongly Agree Strongly Disagree Agree Disagree Don't Knowor N/A **Total Valid** 12 100.00 12 100.00 Total

The orientation was well organized and a productive use of my time.



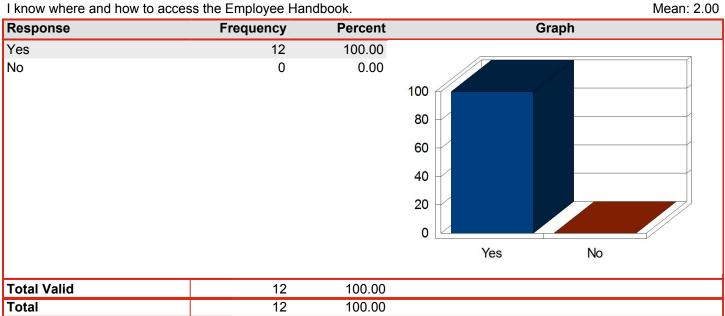
The sessions provided me with useful information about my responsibilities as an employee of TVCC.





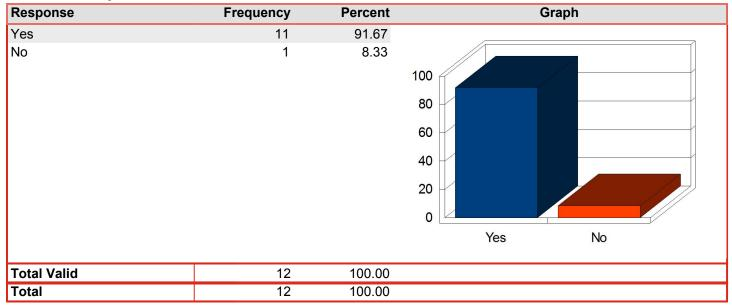
The quality and selection of the food was adequate.

Mean: 4.91 Response Frequency Percent Graph Strongly Agree 10 90.91 Agree 1 9.09 100 Neutral 0 0.00 Disagree 0 0.00 80 0 Strongly Disagree 0.00 60 Don't Know or N/A 0 0.00 40 20 0 Strongly Agree Neutral Strongly Disagree Agree Disagree Don't Knowor N/A **Total Valid** 11 100.00 100.00 Total 11



I know how to login to the Cardinal Connection.

Mean: 1.92



I know how to login to access my TVCC email account.

