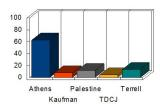
Employee Satisfaction Survey

Fall 2015 Complete Results

Which campus do you work at?

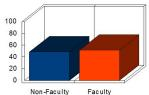


Response	Percent
Athens	62.80
Kaufman	7.73
Palestine	11.59
TDCJ	4.35
Terrell	13.53

Mean: 1.98

Mean: 1.20


What type of employee are you? (optional)



Response	Percent
Non-Faculty	48.48
Faculty	51.52

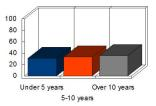
Mean: 1.52

What is your employment status? (optional)



ResponsePercentFull-Time79.89Part-Time20.11

How long have you worked at TVCC? (optional)



ResponsePercentUnder 5 years30.985-10 years33.15Over 10 years35.87

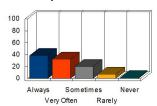
Mean: 2.05

Employee Satisfaction Survey

Fall 2015 Complete Results

Immediate Supervisor

1. I am satisfied with the training provided for my current position.

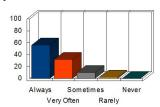


Mean: 4.00

Response	Percent
Always	38.50
Very Often	32.50
Sometimes	20.50
Rarely	7.00
Never	1.50

Not Applicable

2. I understand what is required of me in my position.

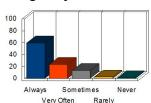


Mean: 4.42

Response	Percent
Always	56.04
Very Often	31.88
Sometimes	10.14
Rarely	1.93
Never	0.00

Not Applicable

3. I feel I will be able to work for TVCC as long as I do a good job.

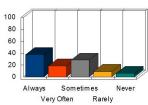


Mean: 4.39

Response	Percent
Always	59.71
Very Often	23.79
Sometimes	13.11
Rarely	2.43
Never	0.97

Not Applicable

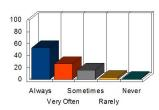
4. I feel I can voice my opinion without fear.



Mean: 3.72

iioii witiioat ioaii	
Response	Percent
Always	37.56
Very Often	18.54
Sometimes	28.29
Rarely	9.27
Never	6.34
Not Applicable	

5. I have confidence in my supervisor.



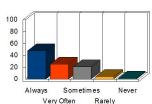
Mean: 4.26

Response	Percent
Always	53.17
Very Often	26.34
Sometimes	15.61
Rarely	3.41
Never	1.46
Not Applicable	

Mean: 4.14

6.	My supervisor provides clear goals for me to
wor	k toward.

Response



 Always
 48.04

 Very Often
 25.49

 Sometimes
 20.59

 Rarely
 4.41

 Never
 1.47

 Not Applicable

Percent

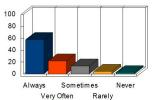
7. I get helpful feedback from my supervisor on a regular basis.



Mean: 4.03

Response	Percent
Always	42.93
Very Often	30.24
Sometimes	16.10
Rarely	8.29
Never	2.44
Not Applicable	

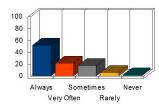
8. My supervisor has a sincere interest in my performance.



Mean: 4.28

Response	Percent
Always	57.84
Very Often	22.06
Sometimes	13.24
Rarely	4.41
Never	2.45
Not Applicable	

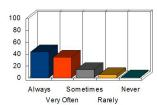
9. My supervisor deals with all employees fairly.



Mean: 4.16

Response	Percent
Always	52.28
Very Often	21.83
Sometimes	17.77
Rarely	6.09
Never	2.03
Not Applicable	

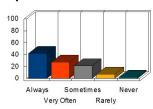
10. The employees in my department work well as a team.



Mean: 4.15

Response	Percent
Always	44.00
Very Often	35.00
Sometimes	14.00
Rarely	5.50
Never	1.50
Not Applicable	

11. I feel that communication is good in my department.



Mean: 4.00

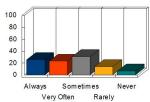
Response	Percent
Always	42.16
Very Often	27.45
Sometimes	21.08
Rarely	7.35
Never	1.96
Not Applicable	

Employee Satisfaction Survey

Fall 2015 Complete Results

Administration

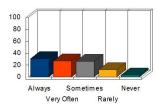
When I do very good work, it is recognized.



Mean: 3.48

,	
Response	Percent
Always	25.74
Very Often	23.27
Sometimes	30.69
Rarely	13.86
Never	6.44
Not Applicable	

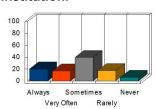
2. I feel respected and valued.



Mean: 3.70

Response	Percent
Always	30.88
Very Often	26.96
Sometimes	26.47
Rarely	12.25
Never	3.43
Not Applicable	

3. Employee suggestions are used to improve our institution.

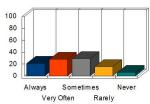


Mean: 3.28

Response	Percent
Always	20.50
Very Often	16.50
Sometimes	39.50
Rarely	17.50
Never	6.00

Not Applicable

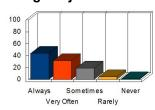
4. TVCC is concerned with the long term welfare of the employees.



Mean: 3.43

Response	Percent
Always	21.11
Very Often	28.14
Sometimes	29.15
Rarely	15.58
Never	6.03
Not Applicable	

5. I feel I will be able to work for TVCC as long as I do a good job.



Mean: 4.13

Response	Percent
Always	43.90
Very Often	31.71
Sometimes	19.02
Rarely	4.39
Never	0.98
Not Applicable	

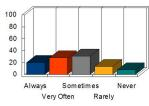
I feel I can voice my opinion without fear.



Mean: 3.45

Response	Percent
Always	26.24
Very Often	24.26
Sometimes	25.74
Rarely	15.84
Never	7.92
Not Applicable	

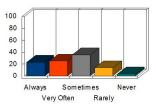
Upper management deals with all employees fairly.



Mean: 3.39

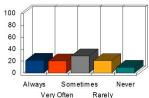
Response	Percent
Always	20.10
Very Often	27.84
Sometimes	30.93
Rarely	13.40
Never	7.73
Not Applicable	

TVCC overall deals with employees fairly.



Response	Percent
Always	22.96
Very Often	25.00
Sometimes	35.20
Rarely	13.78
Never	3.06
Not Applicable	

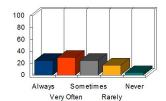
Employee policies are administered the same in all departments.



Mean: 3.23

Response	Percent
Always	21.23
Very Often	20.11
Sometimes	28.49
Rarely	20.67
Never	9.50
Not Applicable	

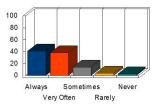
10. I feel hiring practices are fair.



Mean: 3.54

Response	Percent
Always	24.62
Very Often	29.74
Sometimes	24.62
Rarely	16.92
Never	4.10
Not Applicable	

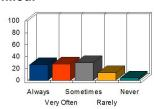
11. I feel that I am adequately notified of open positions.



Mean: 4.11

Response	Percent
Always	40.91
Very Often	38.38
Sometimes	14.14
Rarely	3.54
Never	3.03
Not Applicable	

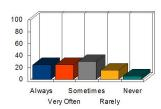
I feel that open positions are competitively filled.



Mean: 3.59

Response	Percent
Always	26.32
Very Often	27.37
Sometimes	29.47
Rarely	12.63
Never	4.21
Not Applicable	

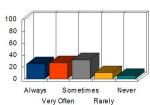
13. I feel that I have opportunities for growth at TVCC.



Mean: 3.47

Response	Percent
Always	24.49
Very Often	24.49
Sometimes	30.10
Rarely	15.31
Never	5.61
Not Applicable	

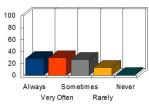
I understand TVCC's quality enhancement plan. 14.



Mean: 3.56

Response	Percent
Always	25.26
Very Often	26.80
Sometimes	31.96
Rarely	10.31
Never	5.67
Not Applicable	

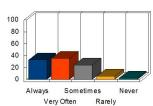
I feel the mission, purpose and values of TVCC are well understood by most faculty and staff.



Mean: 3.70

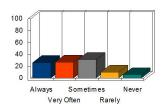
Response	Percent
Always	28.50
Very Often	29.50
Sometimes	27.00
Rarely	13.50
Never	1.50
Not Applicable	

TVCC's goals and objectives are consistent with its mission and values.



Response	Percent
Always	32.83
Very Often	35.35
Sometimes	24.24
Rarely	5.56
Never	2.02
Not Applicable	

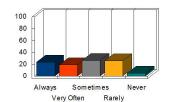
17. I understand TVCC's Strategic Planning Process.



Mean: 3.58

•	
Response	Percent
Always	26.04
Very Often	27.08
Sometimes	31.25
Rarely	9.90
Never	5.73
Not Applicable	

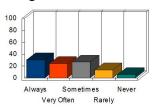
18. There is adequate college wide communication.



Mean: 3.31

Response	Percent
Always	23.88
Very Often	18.91
Sometimes	26.37
Rarely	25.87
Never	4.98
Not Applicable	

19. I have confidence in the leadership of the college.



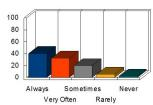
Response	Percent
Always	30.54
Very Often	24.14
Sometimes	26.60
Rarely	13.30
Never	5.42
Not Applicable	

Employee Satisfaction Survey

Fall 2015 Complete Results

Human Resources

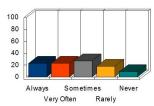
1. I feel I will be able to work for TVCC as long as I do a 2. I feel I can voice my opinion without fear. good job.



Mean: 4.03

Response	Percent
Always	40.30
Very Often	32.34
Sometimes	19.90
Rarely	5.47
Never	1.99

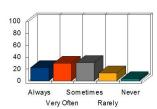
Not Applicable



Mean: 3.33

Response	Percent
Always	23.00
Very Often	23.00
Sometimes	27.00
Rarely	18.00
Never	9.00
Not Applicable	

TVCC overall deals with employees fairly.

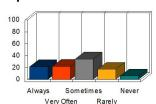


Mean: 3.54

	•
Response	Percent
Always	22.56
Very Often	29.74
Sometimes	30.77
Rarely	13.33
Never	3.59

Not Applicable

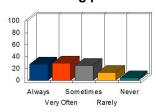
4. Employee policies are administered the same in all departments.



Mean: 3.36

Response	Percent
Always	21.28
Very Often	21.81
Sometimes	34.04
Rarely	17.02
Never	5.85
Not Applicable	

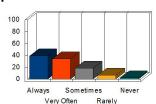
5. I feel hiring practices are fair.



Mean: 3.61

Response	Percent
Always	27.32
Very Often	29.38
Sometimes	25.26
Rarely	13.40
Never	4.64
Not Applicable	


6. I feel that I am adequately notified of open positions.



Mean: 4.02

Response	Percent
Always	39.09
Very Often	34.01
Sometimes	18.27
Rarely	6.60
Never	2.03
Not Applicable	

7. I feel that open positions are competitively filled.



Mean: 3.68

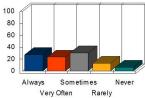
Response	Percent
Always	28.65
Very Often	28.65
Sometimes	28.13
Rarely	11.46
Never	3.13
Not Applicable	

8. I feel I have opportunities for new or open positions within TVCC.



Response	Percent
Always	27.37
Very Often	26.32
Sometimes	25.26
Rarely	14.74
Never	6.32
Not Applicable	

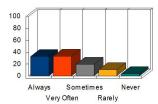
9. I feel that I have opportunities for growth at TVCC .



Mean: 3.53

Response	Percent
Always	27.32
Very Often	23.20
Sometimes	30.41
Rarely	12.89
Never	6.19
Not Applicable	

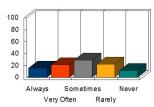
10. TVCC offers benefits that compare well with other institutions or employers.



Mean: 3.81

Response	Percent
Always	32.80
Very Often	33.33
Sometimes	19.58
Rarely	10.58
Never	3.70
Not Applicable	

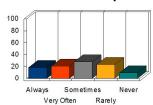
11. TVCC offers salary structure that compares well with other institutions or employers.



Mean: 3.07

p.0,0.0.	
Response	Percent
Always	15.87
Very Often	21.16
Sometimes	29.10
Rarely	22.22
Never	11.64
Not Applicable	

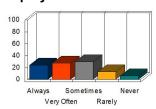
12. TVCC maintains comparable salary structures across various departments.



Mean: 3.15

Response	Percent
Always	18.44
Very Often	20.67
Sometimes	27.93
Rarely	23.46
Never	9.50
Not Applicable	

13. TVCC does a good job of communicating with employees.




Response	Percent
Always	24.24
Very Often	27.27
Sometimes	29.80
Rarely	12.63
Never	6.06
Not Applicable	

Employee Satisfaction Survey

Fall 2015 Complete Results

Other

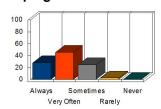
1. I get a sense of accomplishment from my work.



Mean: 4.28

Response	Percent
Always	45.63
Very Often	37.86
Sometimes	15.05
Rarely	1.46
Never	0.00
Not Applicable	

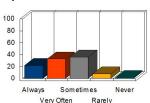
2. I feel other departments are committed to helping students.



Mean: 3.99

Response	Percent
Always	27.86
Very Often	45.27
Sometimes	24.38
Rarely	2.49
Never	0.00
Not Applicable	

3. There is good cooperation between departments.



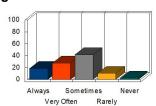
Mean: 3.66

Response	Percent
Always	22.05
Very Often	32.82
Sometimes	35.90
Rarely	7.69
Never	1.54

Not Applicable

4. I feel communications between departments is good.

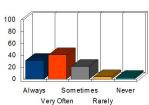
Overall, I am satisfied with my job.



Mean: 3.50

Response	Percent
Always	18.56
Very Often	27.32
Sometimes	41.75
Rarely	10.31
Never	2.06
Not Applicable	

5. I feel TVCC provides a safe working environment.



Mean: 3.94

Response	Percent
Always	31.37
Very Often	40.69
Sometimes	21.08
Rarely	3.92
Never	2.94
Not Applicable	

Mean: 4.20

100			
80			
60	H		
40			
20	-		
0			
	Always	Sometimes	Never
	Very	Often Rare	ely

 Response
 Percent

 Always
 40.98

 Very Often
 40.98

 Sometimes
 15.12

 Rarely
 2.93

 Never
 0.00

 Not Applicable