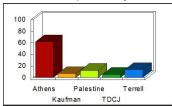
Employee Satisfaction Survey

Fall 2014 Complete Results

Which campus do you work at?

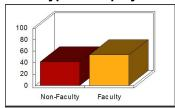


Response	Percent
Athens	61.70
Kaufman	6.91
Palestine	12.23
TDCJ	5.32
Terrell	13.83

Mean: 2.03

Mean: 1.20

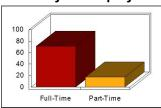
What type of employee are you? (optional)



Percent
41.49
53.72

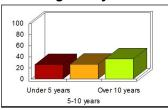
Mean: 1.56

What is your employment status? (optional)



ResponsePercentFull-Time71.28Part-Time17.55

How long have you worked at TVCC? (optional)



 Response
 Percent

 Under 5 years
 26.06

 5-10 years
 26.60

 Over 10 years
 36.17

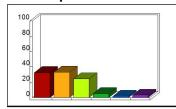
Mean: 2.11

Employee Satisfaction Survey

Fall 2014 Complete Results

Immediate Supervisor

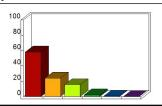
1. I am satisfied with the training provided for my current position.



Mean: 3.80

Response	Percent
Always	32.45
Very Often	32.98
Sometimes	24.47
Rarely	5.32
Never	1.60
Not Applicable	3.19

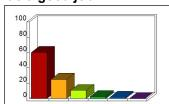
2. I understand what is required of me in my position.



Mean: 4.37

Response	Percent
Always	57.98
Very Often	23.94
Sometimes	15.43
Rarely	2.13
Never	0.53
Not Applicable	0.00

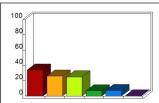
3. I feel I will be able to work for TVCC as long as I do a good job.



Mean: 4.39

Response	Percent
Always	60.11
Very Often	25.00
Sometimes	10.64
Rarely	2.66
Never	1.60
Not Applicable	0.00

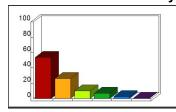
4. I feel I can voice my opinion without fear.



Mean: 3.71

Response	Percent
Always	34.04
Very Often	26.06
Sometimes	25.00
Rarely	6.91
Never	7.45
Not Applicable	0.53

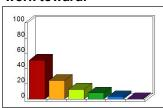
5. I have confidence in my supervisor.



Mean: 4.20

Response	Percent
Always	53.72
Very Often	26.06
Sometimes	10.11
Rarely	6.91
Never	2.66
Not Applicable	0.53


6. My supervisor provides clear goals for me to work toward.



Mean: 4.11

Response	Percent
Always	51.06
Very Often	24.47
Sometimes	12.77
Rarely	7.98
Never	3.19
Not Applicable	0.53

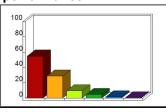
7. I get helpful feedback from my supervisor on a regular basis.



Mean: 3.96

Response	Percent
Always	44.15
Very Often	26.06
Sometimes	15.43
Rarely	11.17
Never	2.66
Not Applicable	0.53

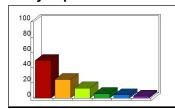
8. My supervisor has a sincere interest in my performance.



Mean: 4.29

Response	Percent
Always	54.79
Very Often	28.72
Sometimes	9.57
Rarely	4.79
Never	1.60
Not Applicable	0.53

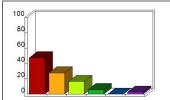
9. My supervisor deals with all employees fairly.



Mean: 4.01

Response	Percent
Always	49.47
Very Often	24.47
Sometimes	13.30
Rarely	5.85
Never	4.26
Not Applicable	2.66

10. The employees in my department work well as a team.



Mean: 4.09

Response	Percent
Always	47.34
Very Often	27.66
Sometimes	16.49
Rarely	5.85
Never	0.00
Not Applicable	2.66

11. I feel that communication is good in my department.

100	
80	
60	
40	
20	
0	

Mean: 3.93

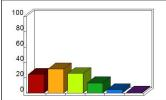
Response	Percent
Always	44.15
Very Often	22.34
Sometimes	20.74
Rarely	7.98
Never	4.26
Not Applicable	0.53

Employee Satisfaction Survey

Fall 2014 Complete Results

Administration

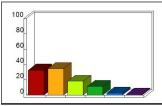
1. When I do very good work, it is recognized.



q ₁				_//	
Mean	· 3	55			

,	
Response	Percent
Always	24.47
Very Often	31.38
Sometimes	25.53
Rarely	13.30
Never	4.26
Not Applicable	1.06

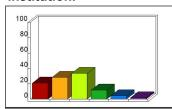
2. I feel respected and valued.



NΛ	וכם	٠.	2	80	

Response	Percent
Always	32.45
Very Often	34.57
Sometimes	18.09
Rarely	11.17
Never	2.66
Not Applicable	1.06

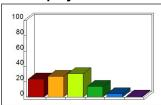
3. Employee suggestions are used to improve our institution.



Mean: 3.45

Response Always	Percent 20.74
Very Often	28.19
Sometimes	33.51
Rarely	11.70
Never	4.26
Not Applicable	1.60

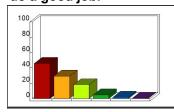
4. TVCC is concerned with the long term welfare of the employees.



Mean: 3.48

Response	Percent
Always	23.40
Very Often	27.13
Sometimes	30.32
Rarely	13.83
Never	4.26
Not Applicable	1.06

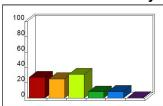
5. I feel I will be able to work for TVCC as long as I do a good job.



Mean: 4.11

Response	Percent
Always	45.74
Very Often	29.26
Sometimes	18.09
Rarely	4.79
Never	1.60
Not Applicable	0.53

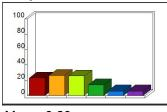
6. I feel I can voice my opinion without fear.



Mean: 3.53

Response	Percent
Always	27.13
Very Often	25.00
Sometimes	30.85
Rarely	7.98
Never	8.51
Not Applicable	0.53

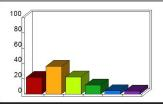
7. Upper management deals with all employees fairly.



Mean: 3.29

Response	Percent
Always	22.87
Very Often	26.06
Sometimes	25.53
Rarely	13.83
Never	5.85
Not Applicable	5.85


8. TVCC overall deals with employees fairly.



Mean: 3.48

	•
Response	Percent
Always	21.81
Very Often	36.17
Sometimes	22.34
Rarely	11.70
Never	4.26
Not Applicable	3.72

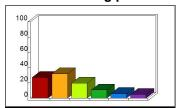
9. Employee policies are administered the same in all departments.



0			
Mean.	3 13		

Response	Percent
Always	21.28
Very Often	22.87
Sometimes	25.53
Rarely	14.89
Never	8.51
Not Applicable	6.91

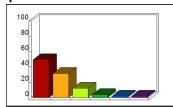
10. I feel hiring practices are fair.



Response	Percent
Always	27.13
Very Often	31.91
Sometimes	19.68
Rarely	10.64
Never	5.85
Not Applicable	4.79

Mean: 3.49

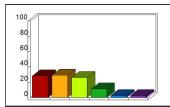
11. I feel that I am adequately notified of open positions.



Mean: 4.19

Response	Percent
Always	49.47
Very Often	31.38
Sometimes	12.23
Rarely	3.72
Never	1.60
Not Applicable	1.60

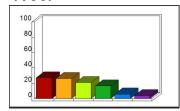
12. I feel that open positions are competitively filled.



Mean:	3	61

Response	Percent
Always	28.19
Very Often	29.26
Sometimes	26.06
Rarely	11.17
Never	2.66
Not Applicable	2.66

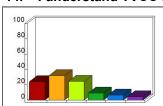
13. I feel that I have opportunities for growth at TVCC.



Mean: 3.41

Response	Percent
Always	27.13
Very Often	26.06
Sometimes	20.74
Rarely	16.49
Never	5.85
Not Applicable	3.72

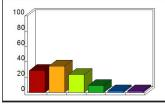
I understand TVCC's quality enhancement plan. 14.



Mean: 3.45

Response	Percent
Always	23.94
Very Often	31.91
Sometimes	24.47
Rarely	9.04
Never	6.38
Not Applicable	4.26

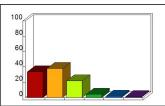
15. I feel the mission, purpose and values of TVCC are well understood by most faculty and staff.



Mean: 3.72

Response	Percent
Always	28.72
Very Often	34.57
Sometimes	23.40
Rarely	9.04
Never	2.13
Not Applicable	2.13

TVCC's goals and objectives are consistent with its mission and values.



			_	
NΛ	മെ	n·	-3	94

Response	Percent
Always	33.51
Very Often	37.77
Sometimes	21.81
Rarely	4.26
Never	1.60
Not Applicable	1.06

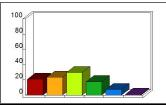
17. I understand TVCC's Strategic Planning Process.

100 80 60 40 20

Mean:	3 35	
wicaii.	J.JJ	

Response	Percent	
Always	21.81	
Very Often	25.53	
Sometimes	32.45	
Rarely	9.57	
Never	6.91	
Not Applicable	3.72	

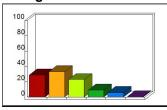
18. There is adequate college wide communication.



Mean:	-3	29

Response	Percent
Always	20.74
Very Often	23.40
Sometimes	29.79
Rarely	17.55
Never	7.45
Not Applicable	1.06

19. I have confidence in the leadership of the college.



Mean: 3.

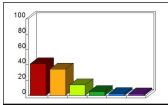
Response	Percent
Always	28.72
Very Often	32.98
Sometimes	22.87
Rarely	9.04
Never	5.85
Not Applicable	0.53

Employee Satisfaction Survey

Fall 2014 Complete Results

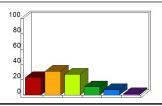
Human Resources

1. I feel I will be able to work for TVCC as long as I do a 2. I feel I can voice my opinion without fear. good job.



N/	ردما	n·	1	۸,	1
IV	leai	Π.	4.	U	ı


Response	Percent
Always	41.49
Very Often	34.57
Sometimes	13.83
Rarely	5.32
Never	2.66
Not Applicable	2.13



Mean: 3.47

Response	Percent
Always	22.87
Very Often	30.85
Sometimes	27.13
Rarely	10.64
Never	6.91
Not Applicable	1.60

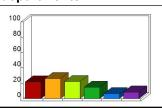
TVCC overall deals with employees fairly.



Mean: 3.47

Response	Percent
Always	23.40
Very Often	32.98
Sometimes	23.40
Rarely	12.23
Never	3.72
Not Applicable	4.26

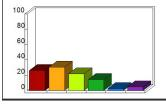
4. Employee policies are administered the same in all departments.



Mean: 3.16

Response	Percent
Always	21.81
Very Often	26.06
Sometimes	22.34
Rarely	14.89
Never	6.38
Not Applicable	8 51

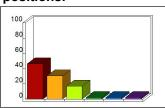
5. I feel hiring practices are fair.



Mean: 3.48

Response	Percent
Always	26.06
Very Often	30.32
Sometimes	21.81
Rarely	14.36
Never	2.66
Not Applicable	4.79


6. I feel that I am adequately notified of open positions.



Mean: 4.10

Response	Percent
Always	46.28
Very Often	30.32
Sometimes	17.02
Rarely	2.13
Never	2.13
Not Applicable	2.13


7. I feel that open positions are competitively filled.



Mean: 3.44

Response	Percent
Always	25.53
Very Often	28.72
Sometimes	23.40
Rarely	13.83
Never	3.19
Not Applicable	5.32

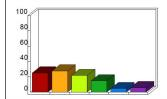
8. I feel I have opportunities for new or open positions within TVCC.



Mean: 3.29

Response	Percent
Always	27.66
Very Often	25.00
Sometimes	19.68
Rarely	12.77
Never	5.85
Not Applicable	9.04

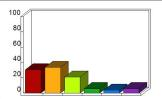
9. I feel that I have opportunities for growth at TVCC.



Mean: 3.36

Response	Percent
Always	25.00
Very Often	27.66
Sometimes	21.81
Rarely	14.89
Never	4.79
Not Applicable	5.85

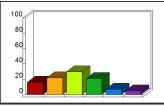
10. TVCC offers benefits that compare well with other institutions or employers.



14000	2 62
wean.	3.03

Response	Percent
Always	30.32
Very Often	33.51
Sometimes	20.74
Rarely	5.85
Never	3.72
Not Applicable	5.85

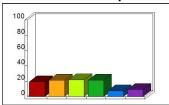
11. TVCC offers salary structure that compares well with other institutions or employers.



NΛ	Pa	n·	3	05

Response	Percent
Always	15.96
Very Often	21.81
Sometimes	29.79
Rarely	20.74
Never	6.91
Not Applicable	4.79

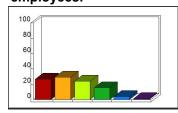
12. TVCC maintains comparable salary structures across various departments.



	_	
Mean:	2	a۶

.	
Response	Percent
Always	19.15
Very Often	21.28
Sometimes	21.81
Rarely	21.28
Never	7.45
Not Applicable	9.04

13. TVCC does a good job of communicating with employees.



Mean:	3.56
-------	------

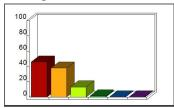
Response	Percent
Always	26.60
Very Often	29.26
Sometimes	23.94
Rarely	15.43
Never	3.72
Not Applicable	1.06

Employee Satisfaction Survey

Fall 2014 Complete Results

Other

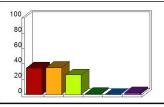
1. I get a sense of accomplishment from my work.



Mean: 4.26

Percent
45.74
37.77
13.30
1.60
0.53
0.53

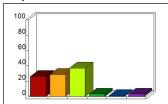
2. I feel other departments are committed to helping students.



Mea	ი. 2	ΩQ

Response	Percent
Always	34.57
Very Often	35.11
Sometimes	25.53
Rarely	1.06
Never	0.00
Not Applicable	2.13

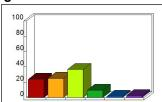
3. There is good cooperation between departments.



Mean: 3.66

Response	Percent
Always	26.06
Very Often	28.72
Sometimes	37.23
Rarely	3.19
Never	1.06
Not Applicable	3.19

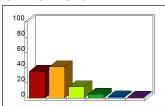
4. I feel communications between departments is good.



			_	_	_
- IV	lea	n:	:3	5	'

Response	Percent
Always	23.94
Very Often	25.00
Sometimes	36.70
Rarely	9.57
Never	1.60
Not Applicable	2.66

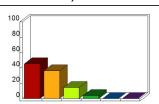
5. I feel TVCC provides a safe working environment.



Mean: 4.01

Response	Percent
Always	35.11
Very Often	40.96
Sometimes	14.89
Rarely	5.32
Never	1.60
Not Applicable	1.06

6. Overall, I am satisfied with my job.



Mean: 4.24

Response	Percent
Always	45.21
Very Often	36.17
Sometimes	14.36
Rarely	3.72
Never	0.00
Not Applicable	0.00