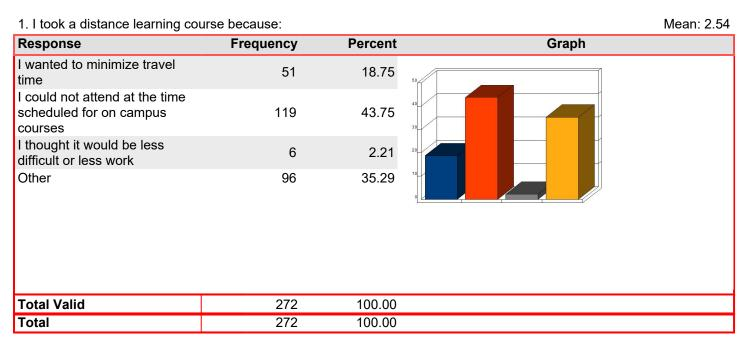
# **Trinity Valley Community College**

### **Distance Learning Survey**

Spring 2020



### 2. I currently reside:

Response	Frequency	Percent	Graph
Off Campus	270	99.26	
On Campus-residence hall	2	0.74	100 60 60 60 60 60 60 60 60 60
Total Valid	272	100.00	
Total	272	100.00	

Mean: 1.01

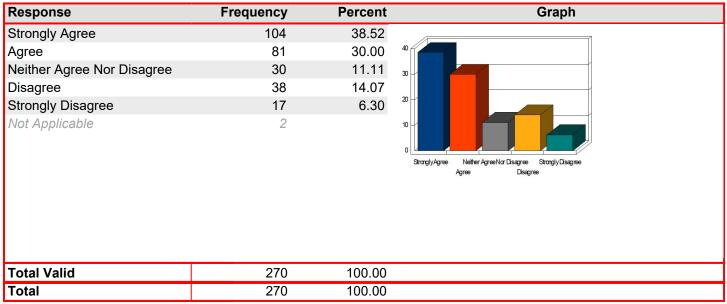
3. The assignments and projects helped me understand the course material.

#### Mean: 4.18

Response	Frequency	Percent	Graph
Strongly Agree	114	42.07	
Agree	116	42.80	50
Neither Agree Nor Disagree	24	8.86	40
Disagree	11	4.06	30
Strongly Disagree	6	2.21	20 -
Not Applicable	1		0 Strongly/Agree Nather AgreeNor Disagree Strongly/Disagree Agree Disagree
Total Valid	271	100.00	
Total	271	100.00	

# 4. I feel I have learned as much and done as well as I would have in a traditional classroom setting.

#### Mean: 3.80



### 5. I will take another distance learning course of this type at TVCC

5. I will take another distance learning course of this type at TVCC.			. Mean: 4.15
Response	Frequency	Percent	Graph
Strongly Agree	137	51.12	
Agree	73	27.24	60
Neither Agree Nor Disagree	32	11.94	50
Disagree	12	4.48	40
Strongly Disagree	14	5.22	30
Not Applicable	4		20 10 0 Storgly/Agree Agree Agree Disagree
Total Valid	268	100.00	
Total	268	100.00	

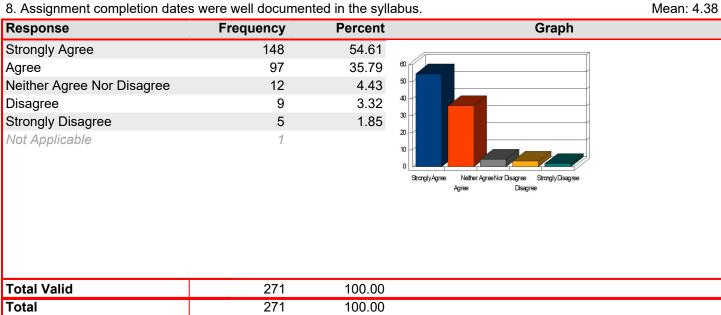
## 6. The course provided adequate opportunities to communicate with the instructor.

Mean: 4.37 Response Frequency Percent Graph Strongly Agree 146 53.87 Agree 102 37.64 60 Neither Agree Nor Disagree 9 50 3.32 40 Disagree 6 2.21 30 Strongly Disagree 8 2.95 20 Not Applicable 1 10 0 Strongly Agree Neither AgreeNor Disagree Strongly Disagree Agree Disagree **Total Valid** 271 100.00 Total 271 100.00

### 7 My professor provided feedback in a timely manner

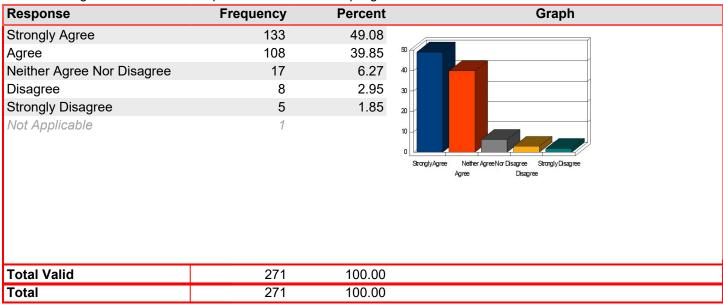
			iviean. 4.20
Response	Frequency	Percent	Graph
Strongly Agree	141	52.03	
Agree	93	34.32	60
Neither Agree Nor Disagree	16	5.90	50
Disagree	13	4.80	
Strongly Disagree	8	2.95	
Not Applicable	1		20 10 20 3rorgly/Agree Nether AgreeNor Disagree Storgly/Disagree Agree Disagree
Total Valid	271	100.00	
Total	271	100.00	

### 8. Assignment completion dates were well documented in the syllabus.



Mean: 4 28

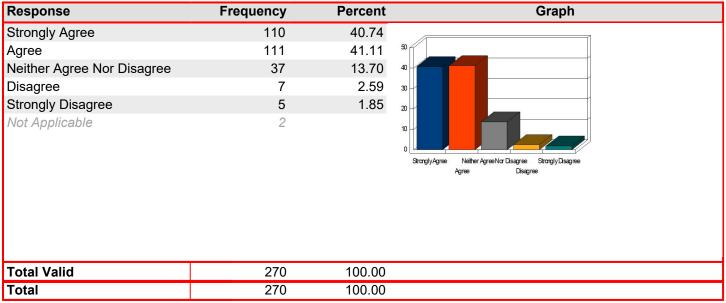
9. The tests given for the course represented a broad sampling of information in all course materials.



10. The course provided adequate opportunities to communicate with other students.

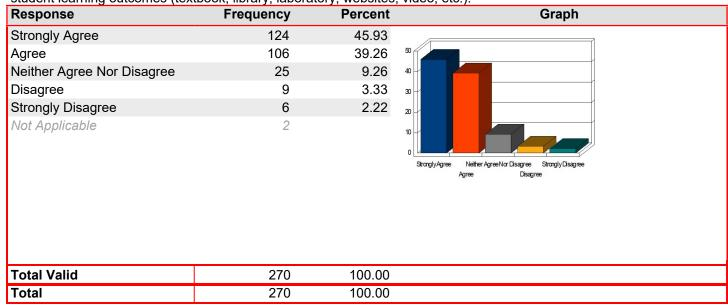


Mean: 4.31



11. The course provided adequate opportunities to interact with learning resources relevant to meeting student learning outcomes (textbook, library, laboratory, websites, video, etc.).

#### Mean: 4.23



### 12. Registration procedures were convenient for me to enroll in this course.

Mean: 4.22 Response Frequency Percent Graph Strongly Agree 121 45.32 Agree 100 37.45 50 34 Neither Agree Nor Disagree 12.73 40 8 Disagree 3.00 30 4 Strongly Disagree 1.50 20 Not Applicable 5 10 0 Neither Agree Nor Disagree Stranaly Aaree Strongly Disagree Agree Disagree **Total Valid** 267 100.00 Total 267 100.00

13. I received all the support services (registration, testing, counseling, bookstore, financial aid, etc.) I needed as a distance learning student.

#### Mean: 4.21

Response	Frequency	Percent	Graph
Strongly Agree	125	46.64	
Agree	97	36.19	50
Neither Agree Nor Disagree	31	11.57	40
Disagree	7	2.61	30
Strongly Disagree	8	2.99	20 -
Not Applicable	4		0 StronglyAgree Neither AgreeNor Disagree StronglyDisagree Agree Disagree
Total Valid	268	100.00	
Total	268	100.00	

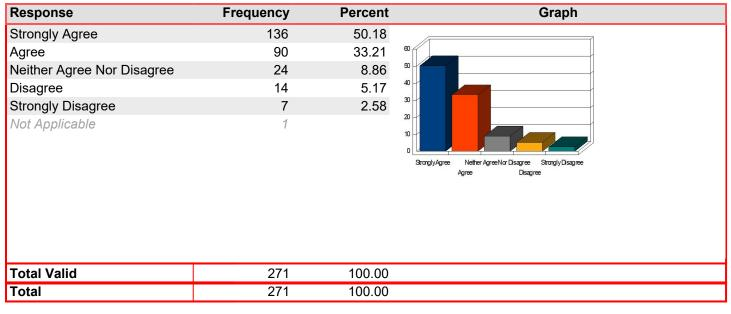
14. Overall, I am pleased with the services I received as a TVCC distance learning student at TVCC.

Mean: 4.25

Response	Frequency	Percent	Graph
Strongly Agree	133	49.26	
Agree	99	36.67	50
Neither Agree Nor Disagree	18	6.67	40
Disagree	13	4.81	30
Strongly Disagree	7	2.59	20 -
Not Applicable	2		0 SronglyAgree Neither AgreeNor Disagree StorglyDisagree Agree Disagree
Total Valid	270	100.00	
Total	270	100.00	

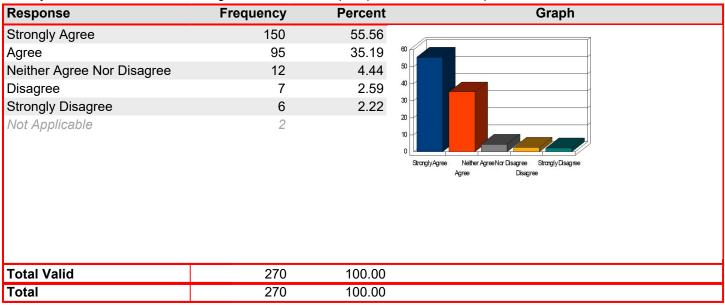
15. The course was valuable, and I would recommend it to other students.



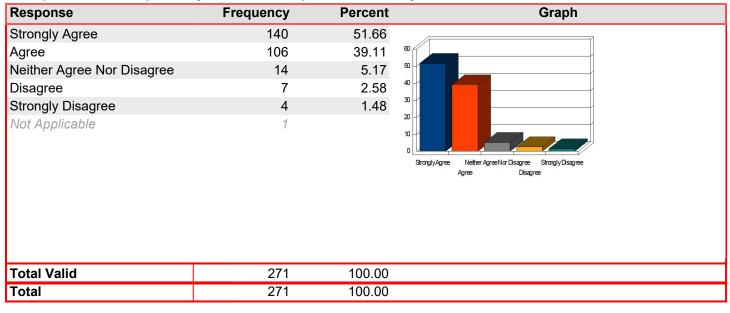


16. My course was accessible through different devices (computer, mobile, tablet).

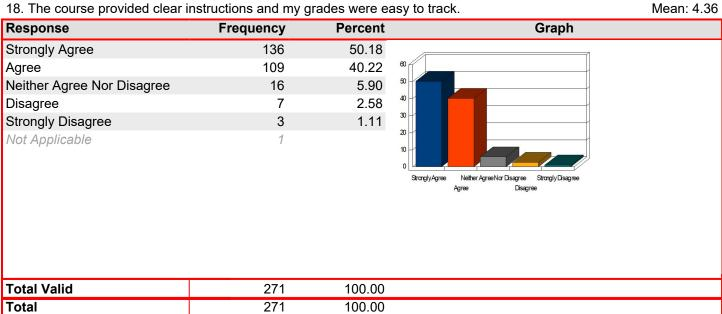




17. My course was easy to navigate and locate my content and assignments.



18. The course provided clear instructions and my grades were easy to track.

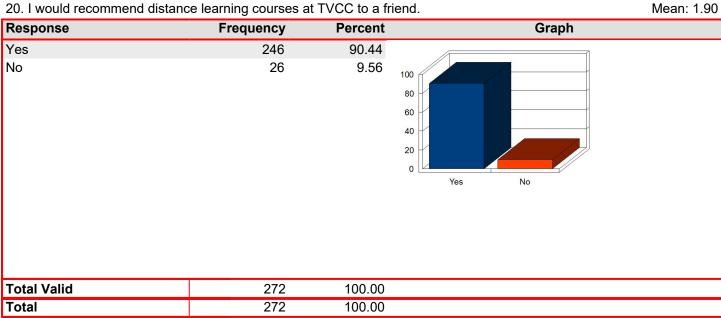


# 19. My online community was respectful and safe to express ideas.

Mean: 4.42

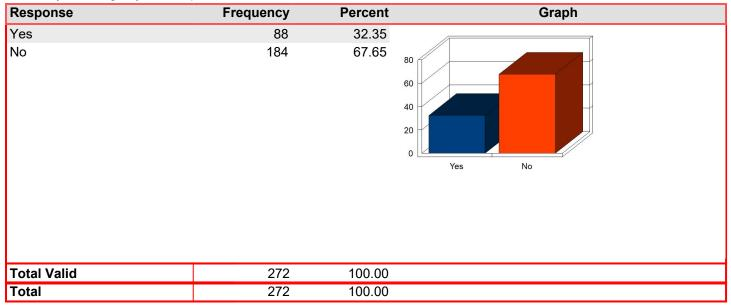
Response	Frequency	Percent	Graph
Strongly Agree	148	54.81	
Agree	96	35.56	<sup>60</sup>
Neither Agree Nor Disagree	21	7.78	50
Disagree	1	0.37	40
Strongly Disagree	4	1.48	
Not Applicable	2		0 StronglyAgree Neither AgreeNor Disagree StronglyDisagree Agree Disagree
Total Valid	270	100.00	
Total	270	100.00	

# 20. I would recommend distance learning courses at TVCC to a friend.



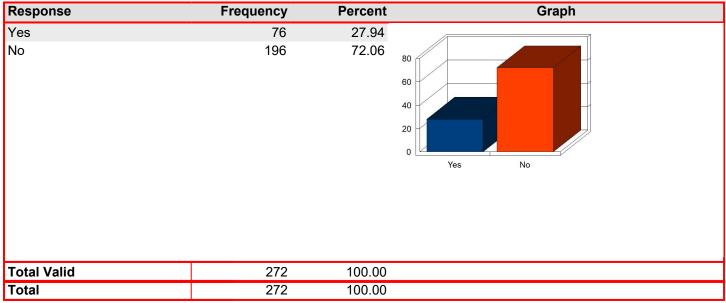
21. Are you taking any on-campus courses in addition to this online course?





22. When you registered for this online course, did you consider online options from other institutions?

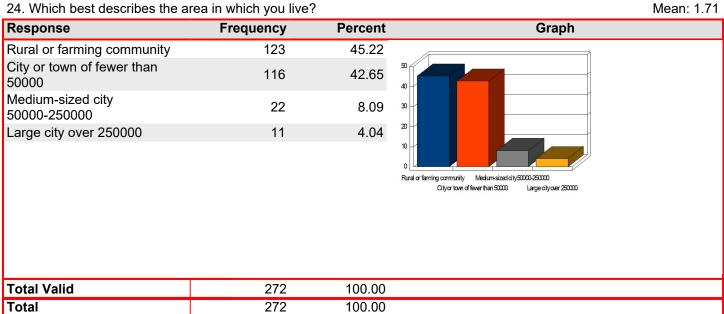




### 23. What is your experience with online education?

Response	Frequency	Percent	Graph
This is the first online course I've taken	58	21.32	80
I've taken between 2 and 10 online courses	165	60.66	60
l've taken more than 10 online courses	49	18.01	40
			This is the first online course five taken to the taken more than 10 online courses live taken between 2 and 10 online courses
Total Valid	272	100.00	
Total	272	100.00	

### 24. Which best describes the area in which you live?

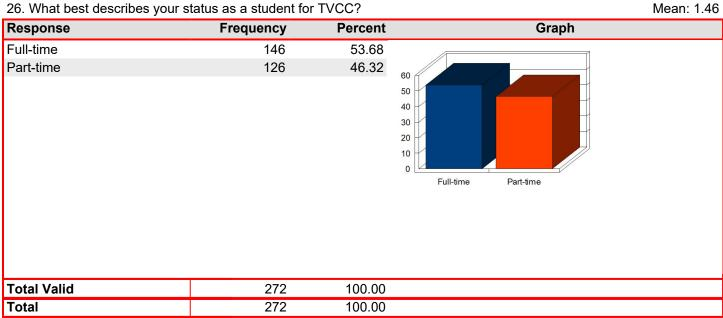


Mean: 1 97

### 25 Where do you primarily plan to access your online course?

25. Where do you primarily plan to access your online course?			Mean: 1.08
Response	Frequency	Percent	Graph
Through a computer at home	257	94.49	
Through a computer at work	7	2.57	
Through a computer at school	8	2.94	80
Through a computer at the library	0	0.00	40
			20 0 DTrrough acomputer at home Through acomputer at school
			Through a computer at work Through a computer at the library
Total Valid	272	100.00	
Total	272	100.00	

### 26. What best describes your status as a student for TVCC?

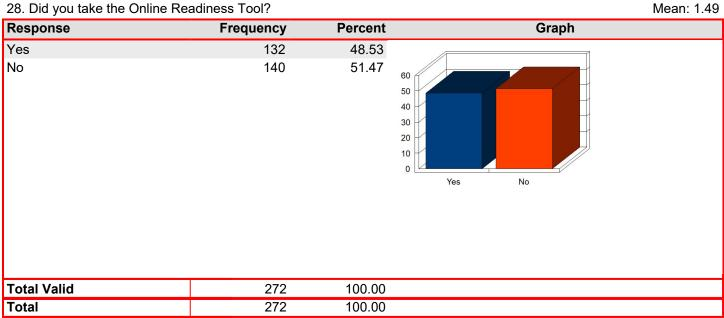


#### Mean: 1.08

### 27. How helpful has the Distance Learning website been?

#### Response Frequency Percent Graph Very helpful-I regularly access 52.21 142 it Somewhat helpful-I have 92 33.82 accessed it on occasion Not at all helpful-I did not 38 13.97 access it **Total Valid** 272 100.00 100.00 Total 272

### 28. Did you take the Online Readiness Tool?



### Mean: 2.38