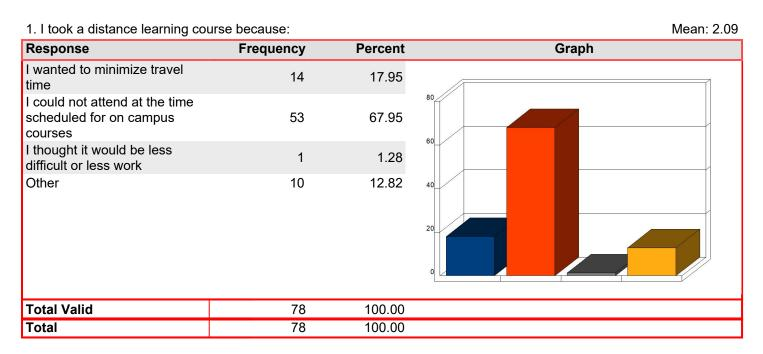
Trinity Valley Community College

Distance Learning Survey

Summer 2019

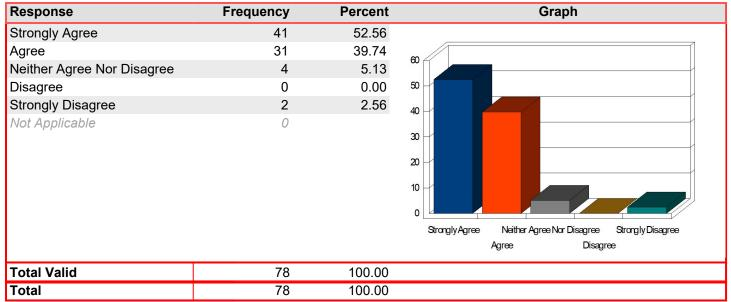


2. I currently reside:

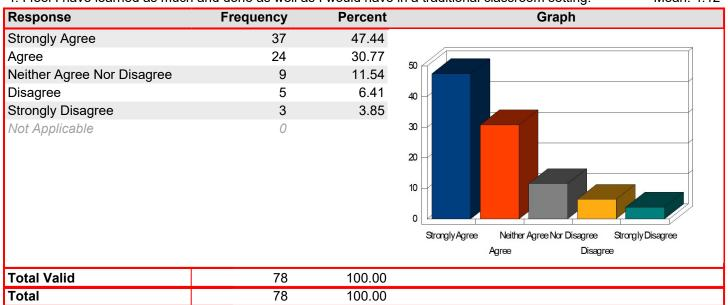
Response	Frequency	Percent	Graph
Off Campus	76	97.44	
On Campus-residence hall	2	2.56	100 80 60 40 20 0 0 0 0 0 0 0 0 0 0 0 0 0
Total Valid	78	100.00	
Total	78	100.00	

3. The assignments and projects helped me understand the course material.

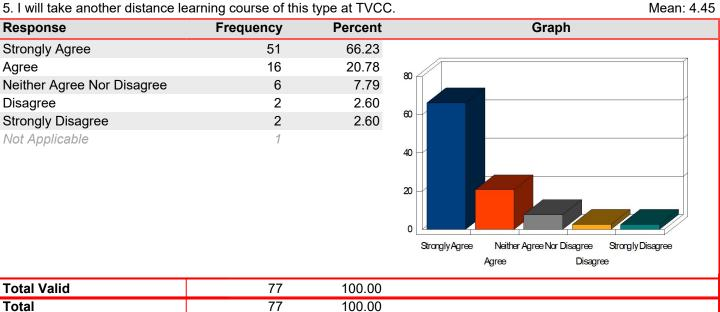




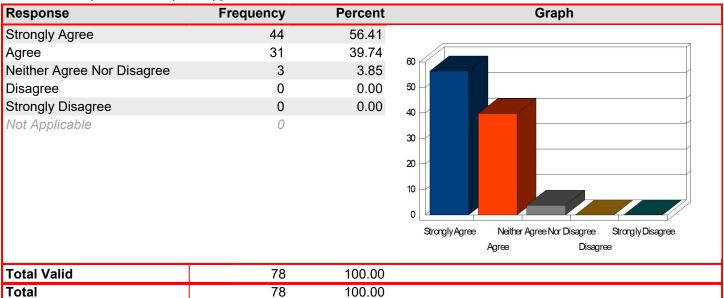
4. I feel I have learned as much and done as well as I would have in a traditional classroom setting.



5. I will take another distance learning course of this type at TVCC.

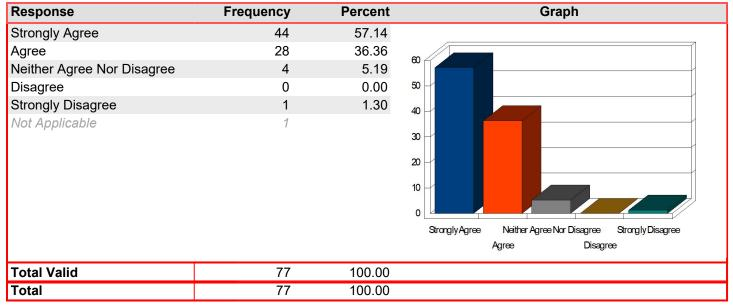


6. The course provided adequate opportunities to communicate with the instructor.

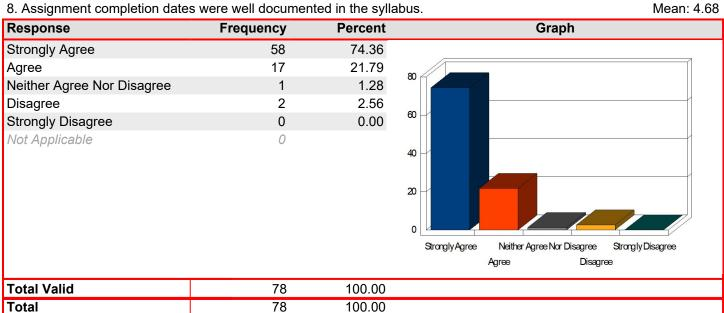


7. My professor provided feedback in a timely manner.

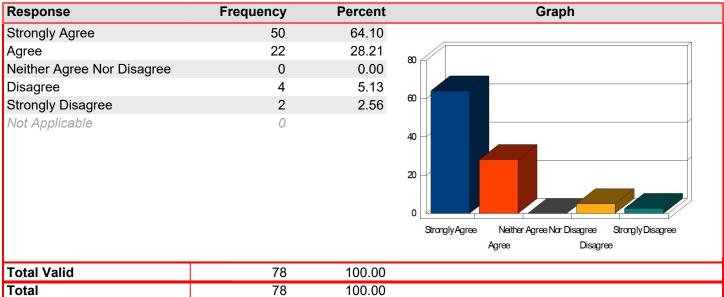
Mean: 4.48



8. Assignment completion dates were well documented in the syllabus.

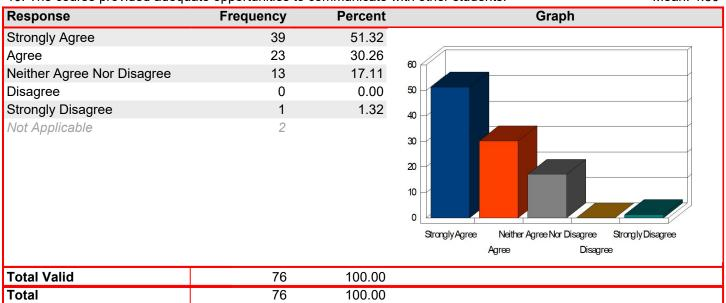


9. The tests given for the course represented a broad sampling of information in all course materials.

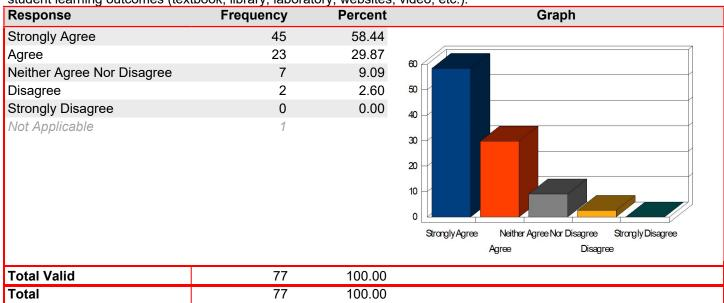


10. The course provided adequate opportunities to communicate with other students.

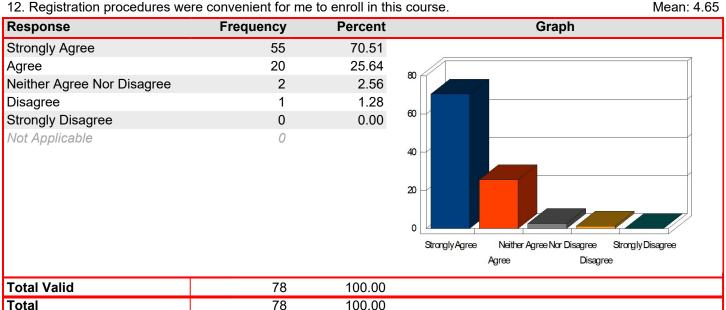




11. The course provided adequate opportunities to interact with learning resources relevant to meeting student learning outcomes (textbook, library, laboratory, websites, video, etc.).

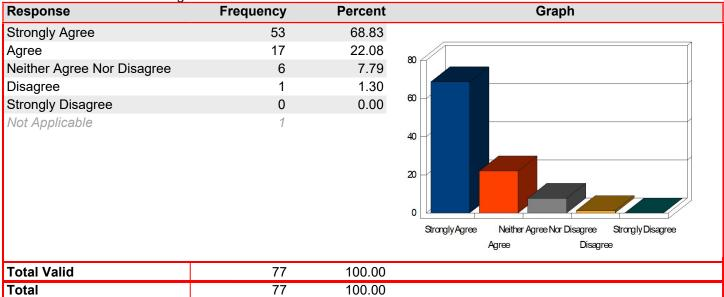


12. Registration procedures were convenient for me to enroll in this course.

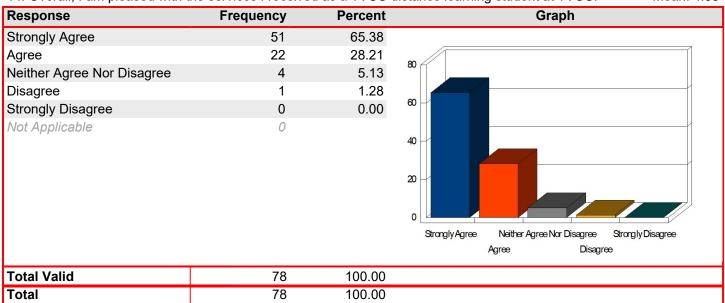


13. I received all the support services (registration, testing, counseling, bookstore, financial aid, etc.) I needed as a distance learning student.

Mean: 4.58

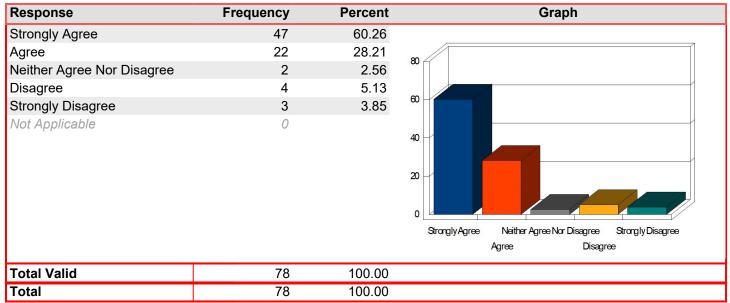


14. Overall, I am pleased with the services I received as a TVCC distance learning student at TVCC.

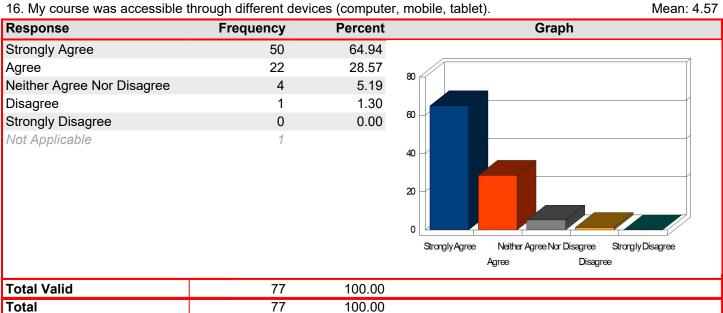


15. The course was valuable, and I would recommend it to other students.



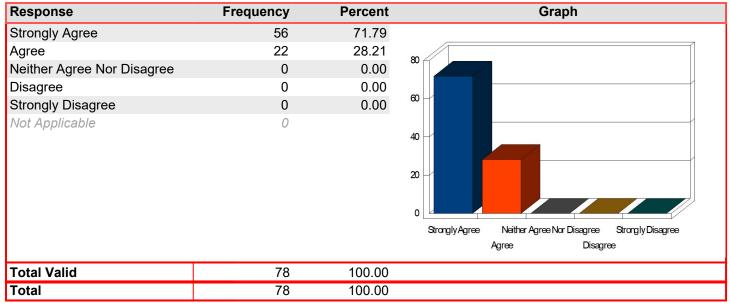


16. My course was accessible through different devices ((computer, mobile, tablet).
	(

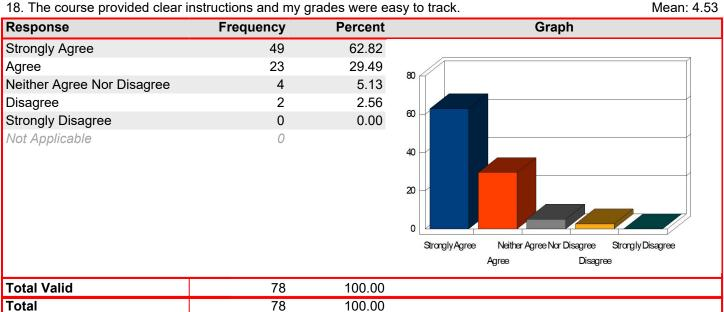


17. My course was easy to navigate and locate my content and assignments.









19. My online community was respectful and safe to express ideas.

Response

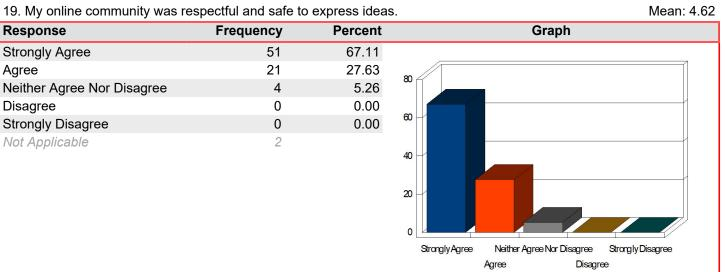
Agree

Disagree

Strongly Agree

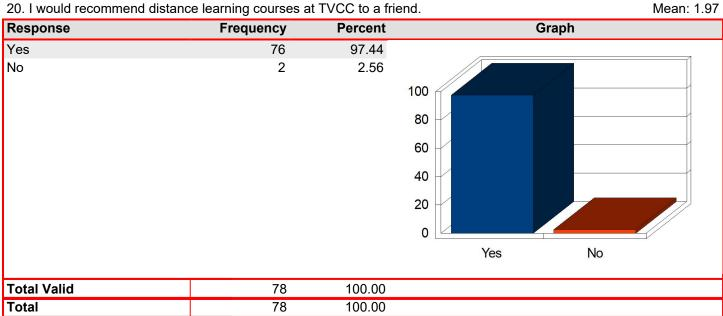
Strongly Disagree

Not Applicable



Total Valid	76	100.00	
Total	76	100.00	

20. I would recommend distance learning courses at TVCC to a friend.



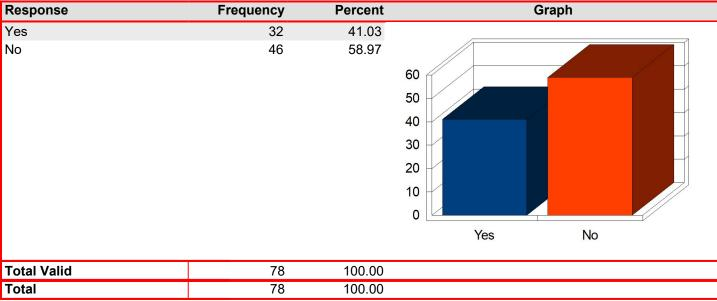
21. Are you taking any on-campus courses in addition to this online course?



Mean: 1.41

Response	Frequency	Percent	Graph
Yes	7	8.97	
Νο	71	91.03	100 80 60 40 20 0 Yes No
Total Valid	78	100.00	
Total	78	100.00	

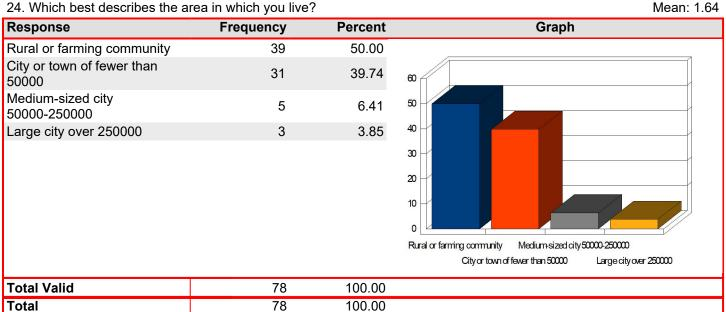
22. When you registered for this online course, did you consider online options from other institutions?



23. What is your experience with online education?

Response	Frequency	Percent	Graph
This is the first online course I've taken	16	20.51	
I've taken between 2 and 10 online courses	51	65.38	80
I've taken more than 10 online courses	11	14.10	60
			This is the first online course l've taken l've taken more than 10 online courses l've taken between 2 and 10 online courses
Total Valid	78	100.00	
Total	78	100.00	

24. Which best describes the area in which you live?



Mean: 1 94

25. Where do you primarily plan to access your online course?

Response Frequency Percent Graph Through a computer at home 72 92.31 Through a computer at work 5 6.41 100 Through a computer at school 1 1.28 Through a computer at the 80 0 0.00 library 60 40 20 0 Through a computer at home Through a computer at school Through a computer at work Through a computer at the library **Total Valid** 78 100.00 100.00 Total 78

26. What best describes your status as a student for TVCC?

26. What best describes your status as a student for TVCC?			Mean: 1.71
Response	Frequency	Percent	Graph
Full-time	23	29.49	
Part-time	55	70.51	80 60 40 20 0 Full-time Part-time
Total Valid	78	100.00	
Total	78	100.00	

Mean: 1.09

27. How helpful has the Distance Learning website been?

Response Frequency Percent Graph Very helpful-I regularly access 53 67.95 it Somewhat helpful-I have 80 17 21.79 accessed it on occasion Not at all helpful-I did not 8 10.26 60 access it 40 20 **Total Valid** 78 100.00 100.00 78 Total

28. Did you take the Online Readiness Tool?

Response Frequency Percent Graph Yes 32 41.03 No 46 58.97 60 50 40 30 20 10 0 Yes No **Total Valid** 78 100.00 Total 78 100.00

Mean: 2.58

