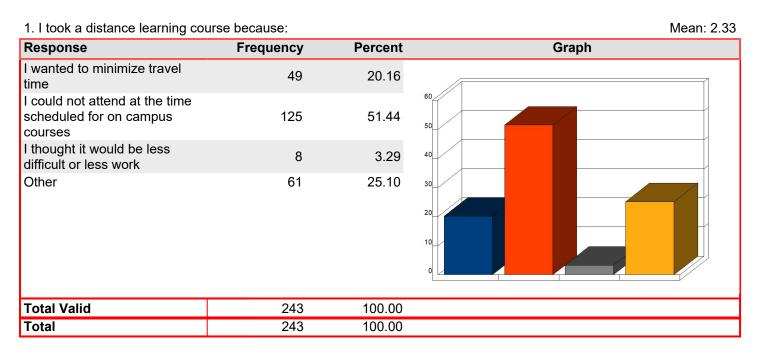
# **Trinity Valley Community College**

# **Distance Learning Survey**

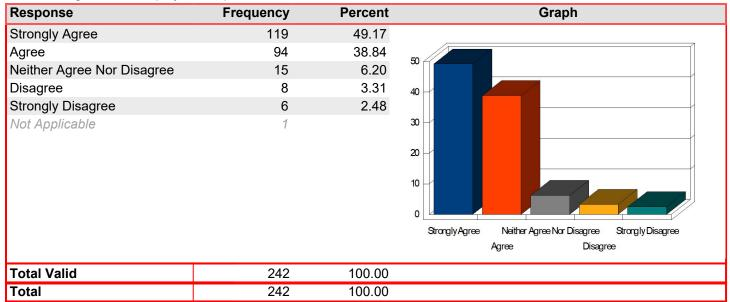
Spring 2019



# 2. I currently reside:

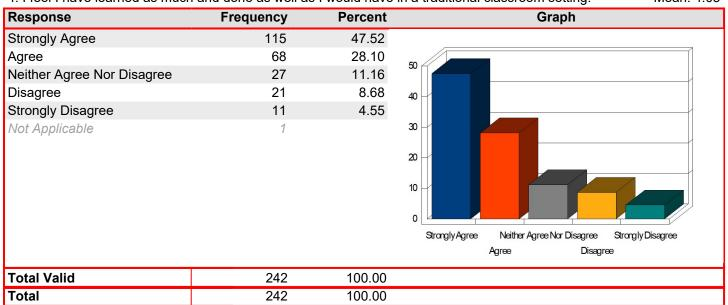
Response	Frequency	Percent	Graph
Off Campus	234	96.30	
On Campus-residence hall	9	3.70	100 80 60 40 20 0 0 0 0 0 0 0 0 0 0 0 0 0
Total Valid	243	100.00	
Total	243	100.00	

3. The assignments and projects helped me understand the course material.

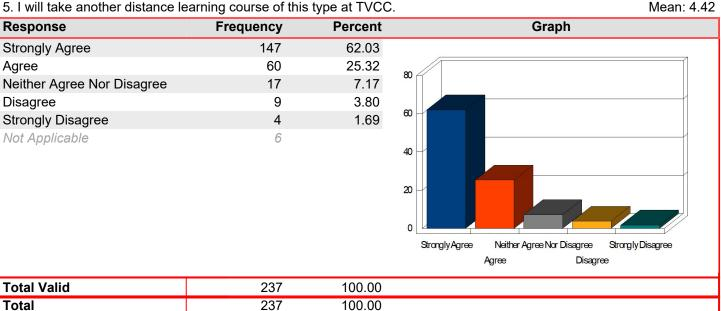


4. I feel I have learned as much and done as well as I would have in a traditional classroom setting.

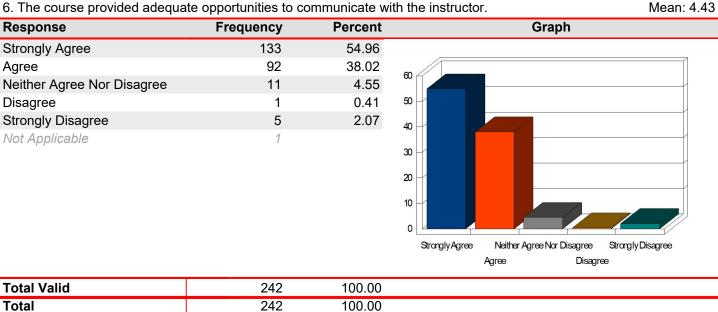
Mean: 4.05



5. I will take another distance learning course of this type at TVCC.

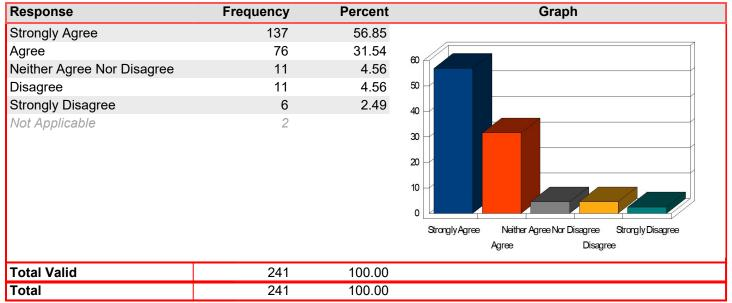


6. The course provided adequate opportunities to communicate with the instructor.

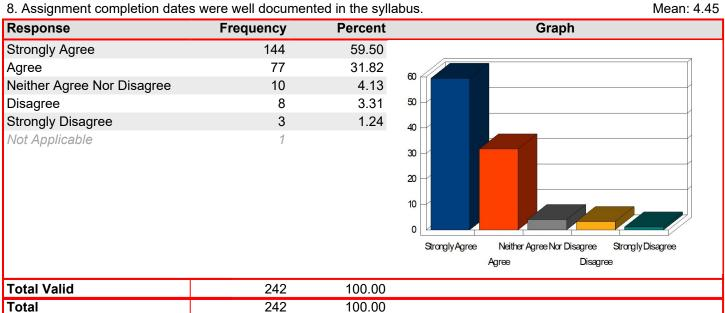


## 7. My professor provided feedback in a timely manner.

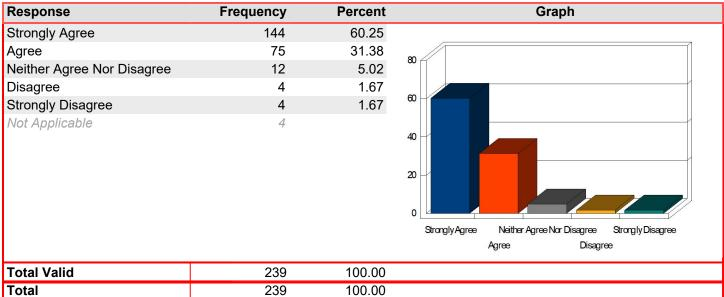
### Mean: 4.36



# 8. Assignment completion dates were well documented in the syllabus.



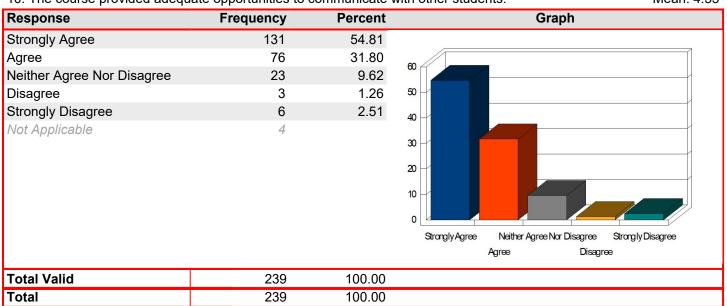
9. The tests given for the course represented a broad sampling of information in all course materials.



10. The course provided adequate opportunities to communicate with other students.

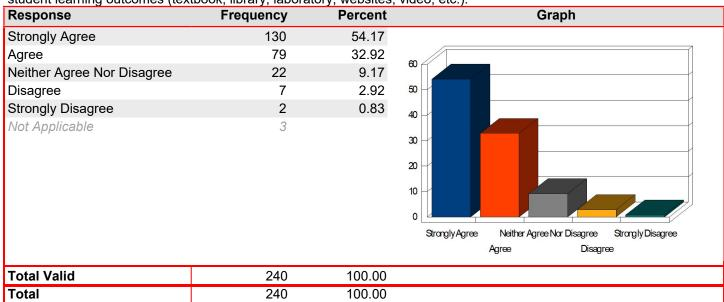
Mean: 4.35

Mean: 4.47

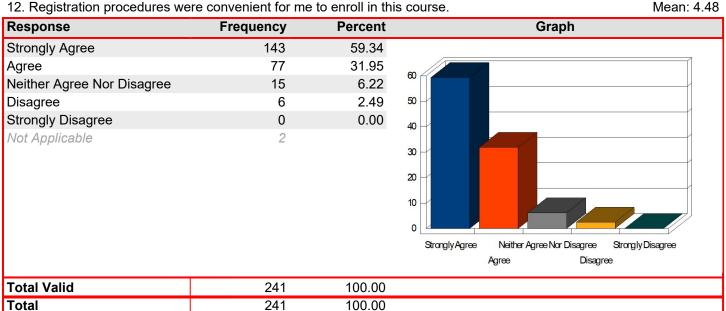


11. The course provided adequate opportunities to interact with learning resources relevant to meeting student learning outcomes (textbook, library, laboratory, websites, video, etc.).

#### Mean: 4.37

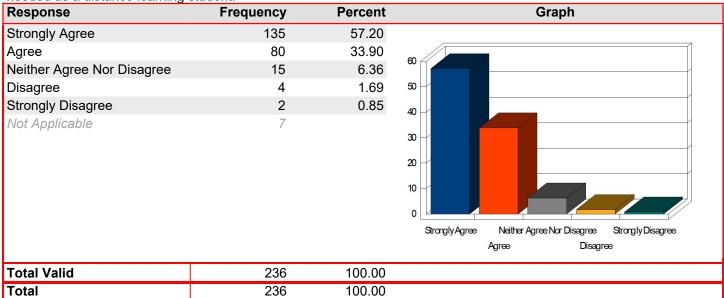


# 12. Registration procedures were convenient for me to enroll in this course.



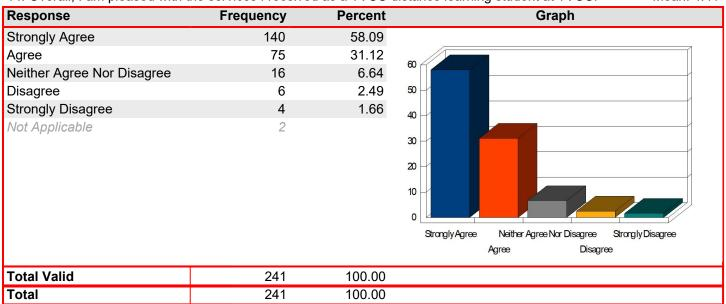
13. I received all the support services (registration, testing, counseling, bookstore, financial aid, etc.) I needed as a distance learning student.

#### Mean: 4.45



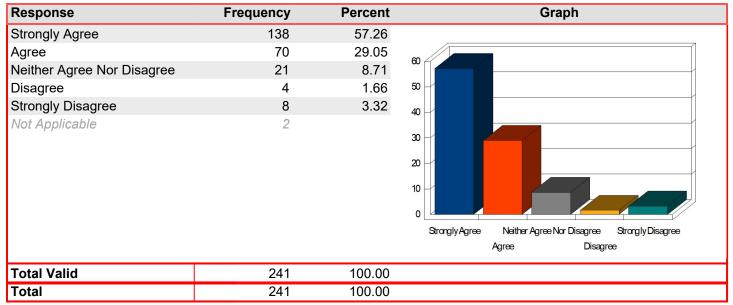
14. Overall, I am pleased with the services I received as a TVCC distance learning student at TVCC.

Mean: 4.41



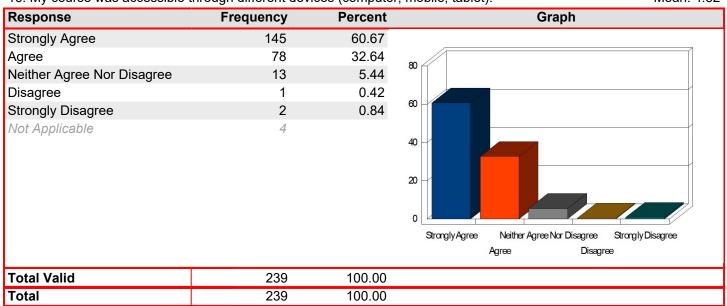
15. The course was valuable, and I would recommend it to other students.



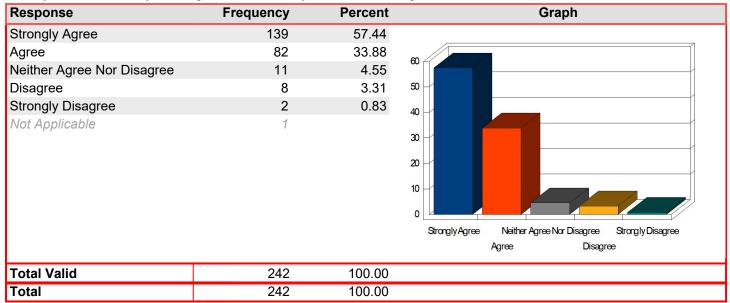


16. My course was accessible through different devices (computer, mobile, tablet).

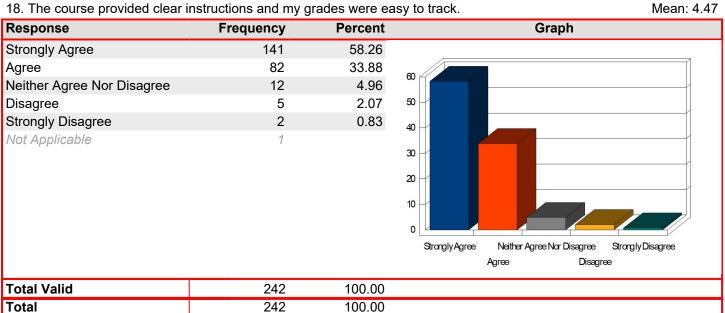




17. My course was easy to navigate and locate my content and assignments.

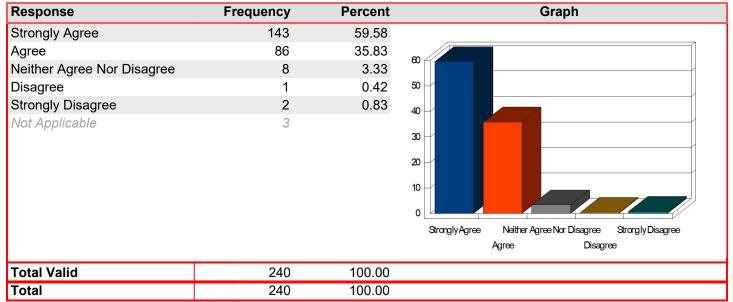


18. The course provided clear instructions and my grades were easy to track.

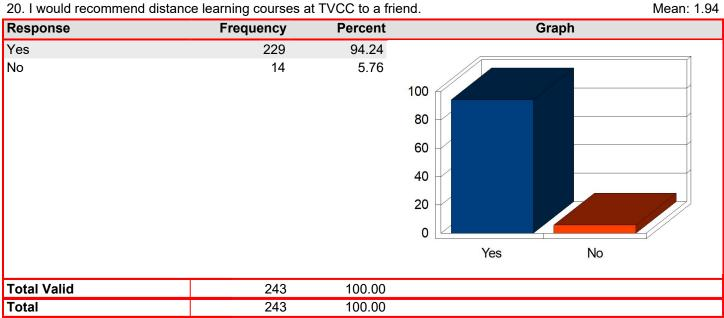


19. My online community was respectful and safe to express ideas.

#### Mean: 4.53



# 20. I would recommend distance learning courses at TVCC to a friend.



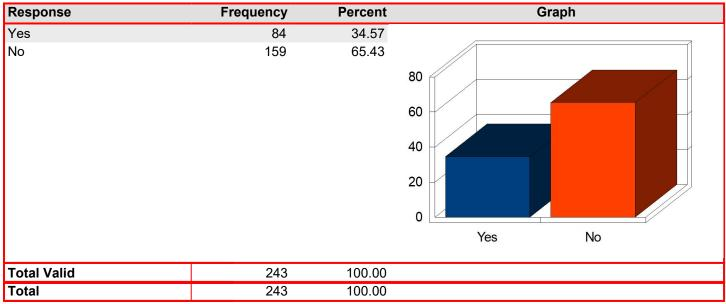
21. Are you taking any on-campus courses in addition to this online course?



Response	Frequency	Percent	Graph
Yes	95	39.09	
No	148	60.91	80 60 40 20 0 Yes No
Total Valid	243	100.00	
Total	243	100.00	

22. When you registered for this online course, did you consider online options from other institutions?

Mean: 1.35



## 23. What is your experience with online education?

			Wiean. 1.94
Response	Frequency	Percent	Graph
This is the first online course I've taken	44	18.11	
I've taken between 2 and 10 online courses	169	69.55	80
l've taken more than 10 online courses	30	12.35	60
			This is the first online course I've taken I've taken more than 10 online courses
			l've taken between 2 and 10 online courses
Total Valid	243	100.00	
Total	243	100.00	

# 24. Which best describes the area in which you live?

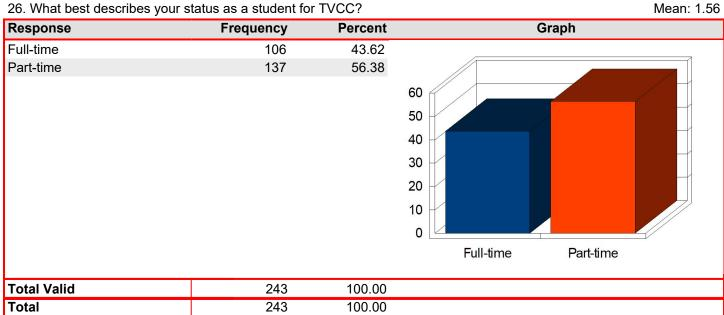
Mean: 1.76 Response Frequency Percent Graph Rural or farming community 94 38.68 City or town of fewer than 123 50.62 60 50000 Medium-sized city 50 17 7.00 50000-250000 Large city over 250000 40 9 3.70 30 20 10 0 Rural or farming community Medium-sized city 50000-250000 City or town of fewer than 50000 Large city over 250000 **Total Valid** 243 100.00 Total 243 100.00

Mean: 1 94

## 25. Where do you primarily plan to access your online course?

25. Where do you primarily plan	to access your onlin	Mean: 1.36	
Response	Frequency	Percent	Graph
Through a computer at home	195	80.25	
Through a computer at work	8	3.29	
Through a computer at school	40	16.46	100
Through a computer at the library	0	0.00	80
			60
			40
			20
			0
			Through a computer at home Through a computer at school
			Through a computer at work Through a computer at the library
Total Valid	243	100.00	
Total	243	100.00	

# 26. What best describes your status as a student for TVCC?



## 27. How helpful has the Distance Learning website been?

#### Response Frequency Percent Graph Very helpful-I regularly access 65.84 160 it Somewhat helpful-I have 80 69 28.40 accessed it on occasion Not at all helpful-I did not 14 5.76 60 access it 40 20 **Total Valid** 243 100.00 243 100.00 Total

# 28. Did you take the Online Readiness Tool?

Response Frequency Percent Graph Yes 103 42.39 No 140 57.61 60 50 40 30 20 10 0 Yes No **Total Valid** 243 100.00 Total 243 100.00

Mean: 2.60

