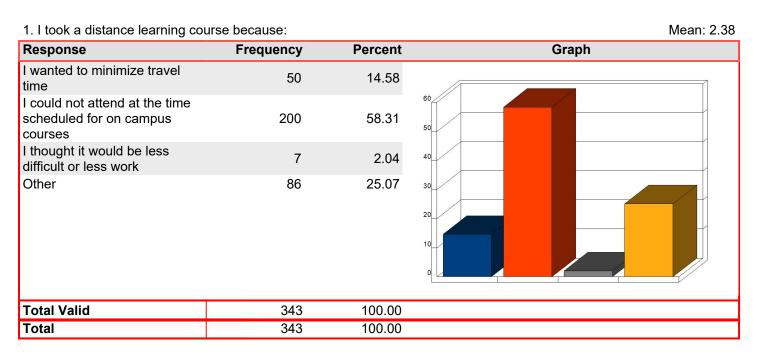
Trinity Valley Community College

Distance Learning Survey

Fall 2019



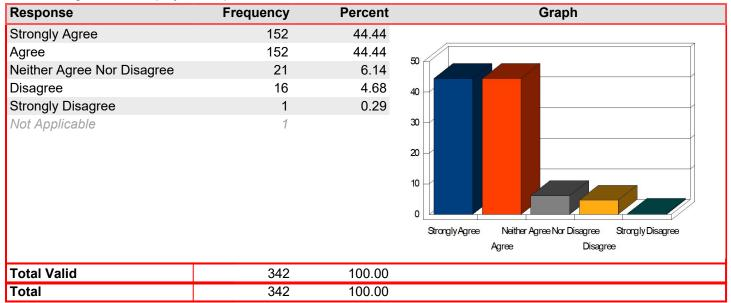
2. I currently reside:

| Response | Frequency | Percent | Graph |
|--------------------------|-----------|---------|--------------------------|
| Off Campus | 339 | 98.83 | |
| On Campus-residence hall | 4 | 1.17 | |
| | | | 100 |
| | | | 80 |
| | | | 60 |
| | | | 40 |
| | | | 20 |
| | | | 0 |
| | | | Off Campus |
| | | | On Campus-residence hall |
| Total Valid | 343 | 100.00 | |
| Total | 343 | 100.00 | |

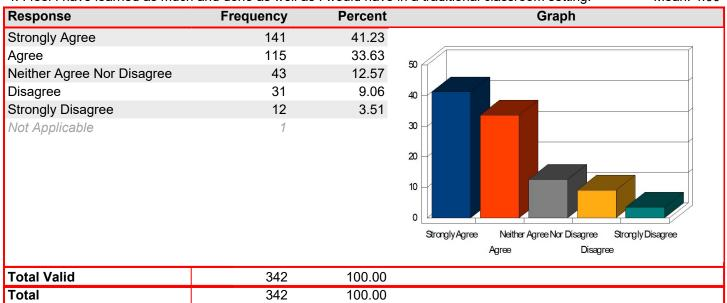
Mean: 1.01

3. The assignments and projects helped me understand the course material.

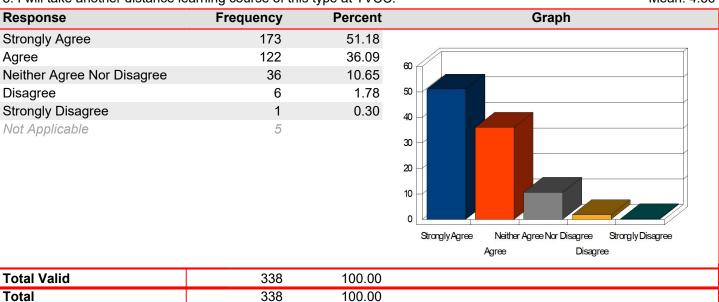




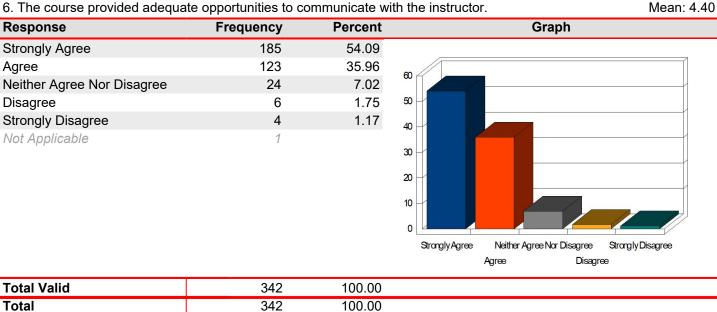
4. I feel I have learned as much and done as well as I would have in a traditional classroom setting.



5. I will take another distance learning course of this type at TVCC.



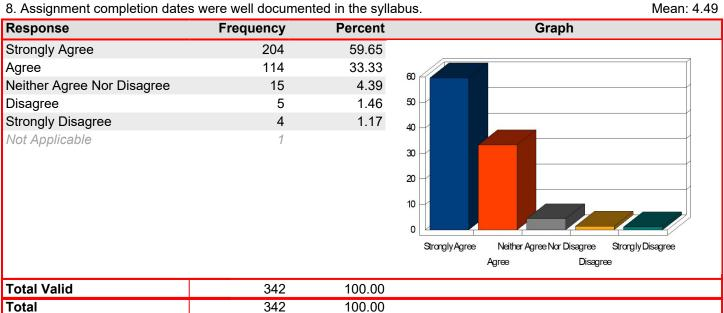
6. The course provided adequate opportunities to communicate with the instructor.



7. My professor provided feedback in a timely manner.

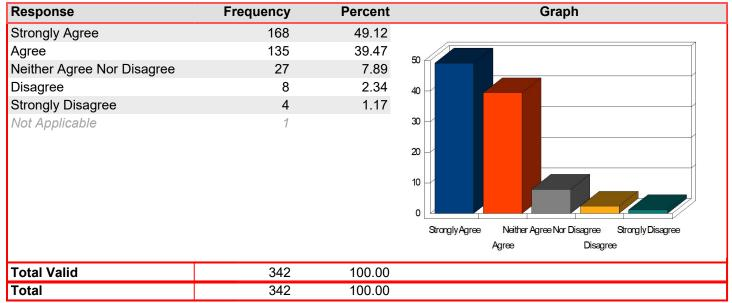
Response Frequency Percent Graph Strongly Agree 172 50.29 Agree 126 36.84 60 Neither Agree Nor Disagree 23 6.73 Disagree 12 3.51 50 Strongly Disagree 9 2.63 40 Not Applicable 1 30 20 10 0 Strongly Agree Neither Agree Nor Disagree Strongly Disagree Disagree Agree **Total Valid** 342 100.00 100.00 Total 342

8. Assignment completion dates were well documented in the syllabus.

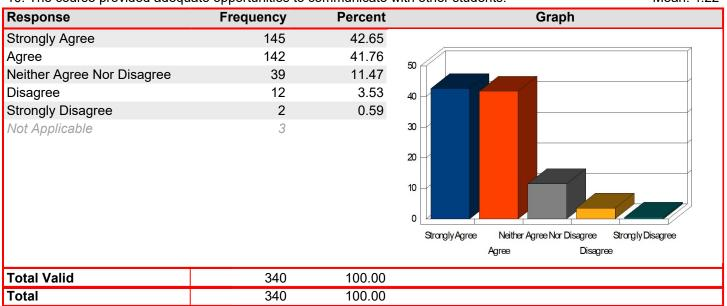


9. The tests given for the course represented a broad sampling of information in all course materials.

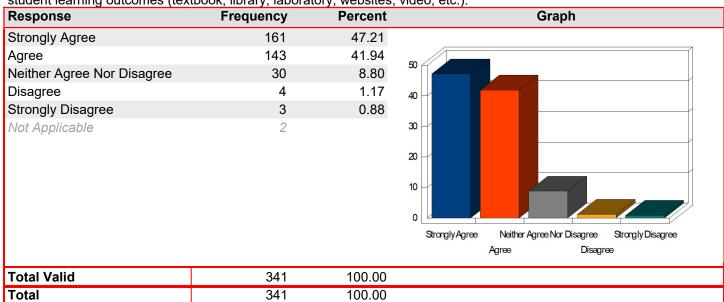




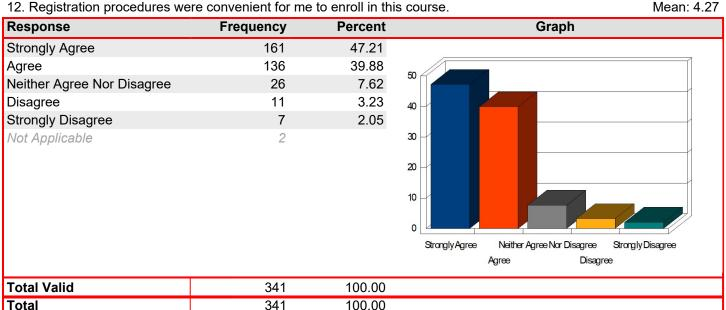
10. The course provided adequate opportunities to communicate with other students.



11. The course provided adequate opportunities to interact with learning resources relevant to meeting student learning outcomes (textbook, library, laboratory, websites, video, etc.).

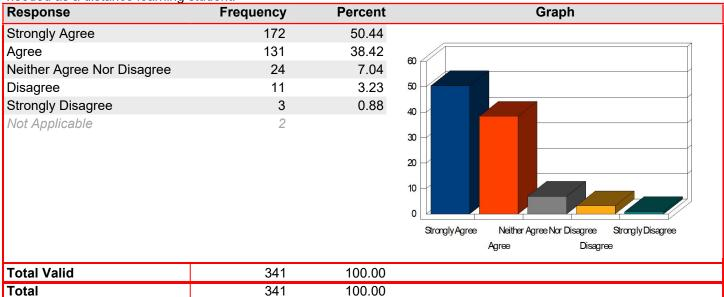


12. Registration procedures were convenient for me to enroll in this course.

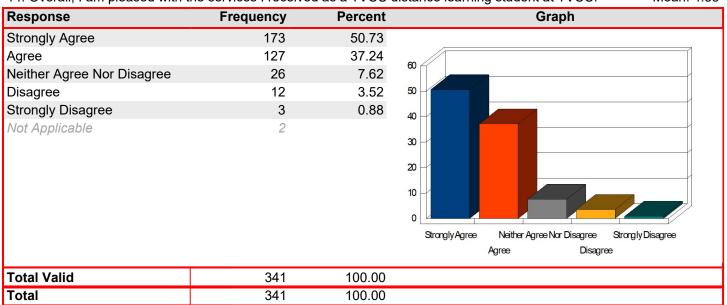


13. I received all the support services (registration, testing, counseling, bookstore, financial aid, etc.) I needed as a distance learning student.

Mean: 4.34

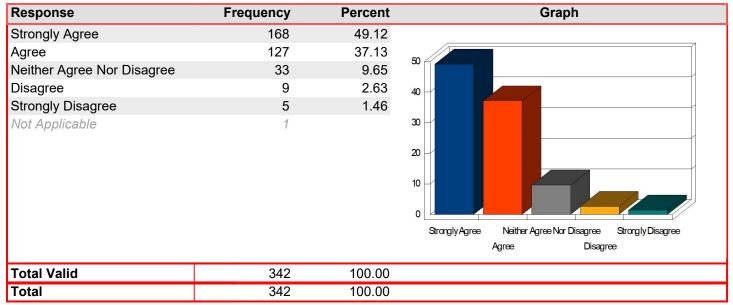


14. Overall, I am pleased with the services I received as a TVCC distance learning student at TVCC.



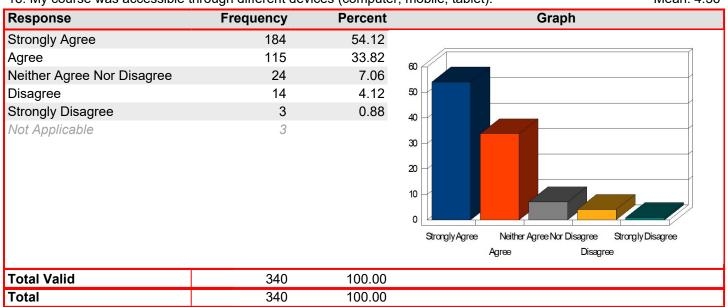
15. The course was valuable, and I would recommend it to other students.





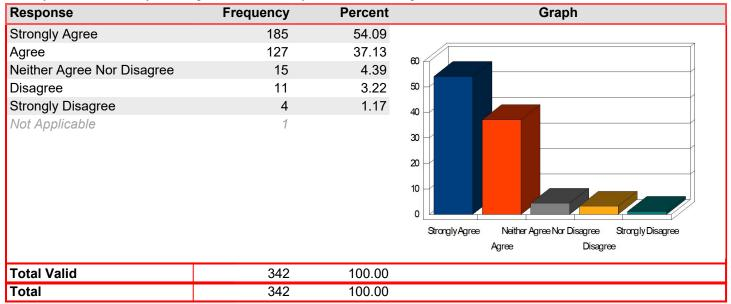
16. My course was accessible through different devices (computer, mobile, tablet).



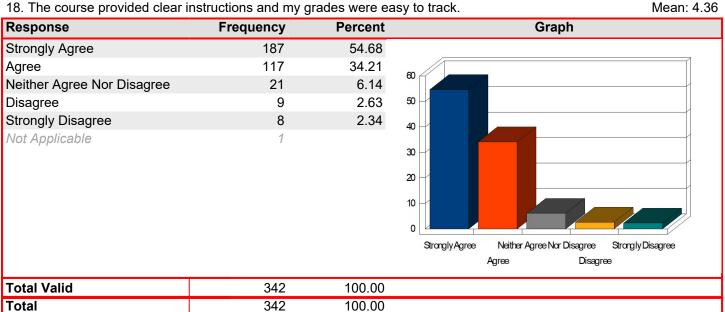


17. My course was easy to navigate and locate my content and assignments.

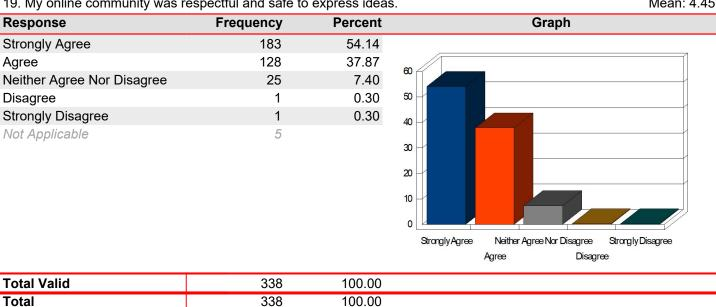




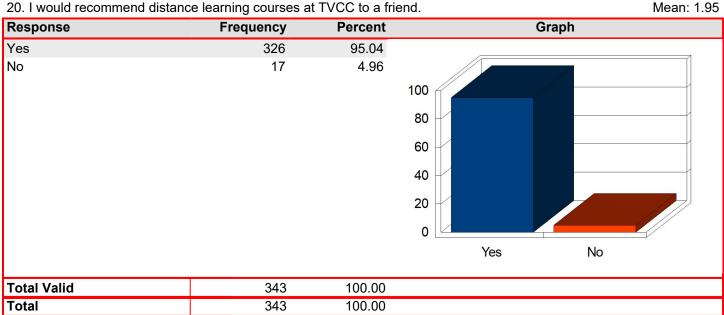
18. The course provided clear instructions and my grades were easy to track.



19. My online community was respectful and safe to express ideas.



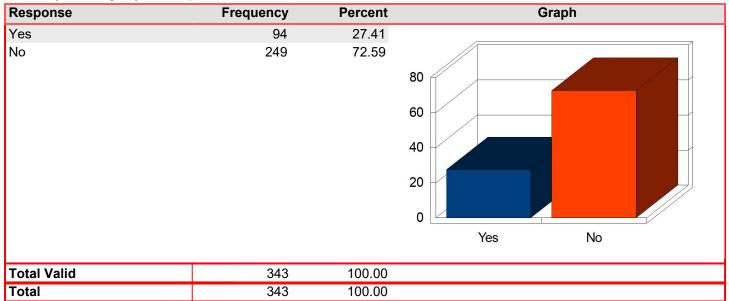
20. I would recommend distance learning courses at TVCC to a friend.



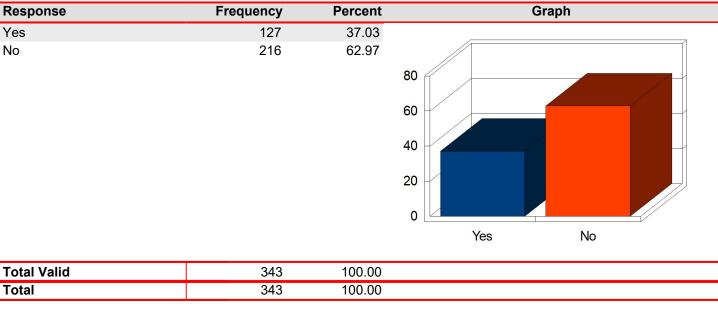
21. Are you taking any on-campus courses in addition to this online course?

Mean: 1.27

Mean: 1.37



22. When you registered for this online course, did you consider online options from other institutions?



No

23. What is your experience with online education?

| | | | Medil. 1.92 |
|---|-----------|---------|---|
| Response | Frequency | Percent | Graph |
| This is the first online course I've taken | 69 | 20.12 | |
| I've taken between 2 and 10 online courses | 232 | 67.64 | 80 |
| I've taken more than 10 online courses | 42 | 12.24 | 60 |
| | | | |
| | | | This is the first online course I've taken l've taken more than 10 online courses |
| | | | l've taken between 2 and 10 online courses |
| Total Valid | 343 | 100.00 | |
| Total | 343 | 100.00 | |

24. Which best describes the area in which you live?

| 24. Which best describes the area in which you live? | | | |
|--|-----------|---------|---|
| Response | Frequency | Percent | Graph |
| Rural or farming community | 135 | 39.36 | |
| City or town of fewer than 50000 | 163 | 47.52 | 50 |
| Medium-sized city 50000-250000 | 35 | 10.20 | 40 |
| Large city over 250000 | 10 | 2.92 | |
| | | | Rural or farming community Medium-sized city 50000-250000 |
| | | | City or town of fewer than 50000 Large city over 250000 |
| Total Valid | 343 | 100.00 | |
| Total | 343 | 100.00 | |

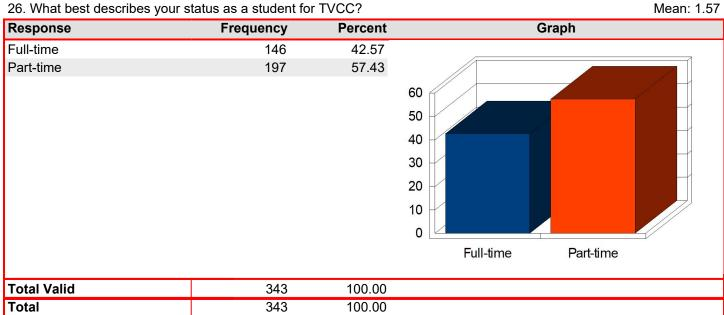
Mean: 1.92

Mean: 1.77

25. Where do you primarily plan to access your online course?

| Response | Frequency | Percent | Graph |
|-----------------------------------|-----------|---------|--|
| Through a computer at home | 285 | 83.09 | |
| Through a computer at work | 18 | 5.25 | |
| Through a computer at school | 37 | 10.79 | 100 |
| Through a computer at the library | 3 | 0.87 | 80 |
| | | | 60 - 40 - 20 |
| | | | 0 Through a computer at home Through a computer at school |
| | | | Through a computer at work Through a computer at the library |
| Total Valid | 343 | 100.00 | |
| Total | 343 | 100.00 | |

26. What best describes your status as a student for TVCC?



Office of Institutional Research

Mean: 1.29

27. How helpful has the Distance Learning website been?

Response Frequency Percent Graph Very helpful-I regularly access 197 57.43 it Somewhat helpful-I have 60 113 32.94 accessed it on occasion Not at all helpful-I did not 50 33 9.62 access it 20 10 **Total Valid** 343 100.00 100.00 343 Total

28. Did you take the Online Readiness Tool?

Response Frequency Percent Graph Yes 165 48.10 No 178 51.90 60 50 40 30 20 10 0 Yes No **Total Valid** 343 100.00 Total 343 100.00

Mean: 2.48

