

# TABLE OF CONTENTS

Trinity Valley Community College Overview	1
Vision	1
Mission	1
Statement of Purpose	1
History	2
The CARDINAL Way	4
2020-2025 Strategic Plan	5
College Organization	6
Board of Trustees	6
President	7
Vice Presidents	7
TVCC Foundation Board	8
TVCC Foundation Staff Members	8
TVCC Foundation Board Members	8
TVCC Foundation Board Members	9
Organizational Chart	10
Campuses	11
Off-Campus Instructional Sites	14
High schools	14
Additional Sites	14
Comparable Medium-Sized Texas Community College Districts	15
Fall 2020 Enrollment	16
Trinity Valley Community College Quick Facts	17
Student Population and Service Area Data	21

Enrollment History	22
Annual Credit Enrollment Unduplicated Head Count	22
Fall Enrollment by Age	23
Fall Enrollment by Gender	24
2021 Fall Enrollment by Age and Gender	25
Implementation of Co-Requisite Model	26
Fall Enrollment in Developmental Education by Course Based on Total Enrollment	27
Fall Enrollment in Developmental Education Based on Total Enrollment	28
Percent of First Time in College Students Enrolled in Developmental Education During Fall Semester	29
Percent of First Time in College Students Enrolled in Developmental Education During Fall Semester	30
Distance Learning Programs	31
Distance Learning Courses Taught During Fall Semesters	32
Dual Credit	33
Fall Enrollment of Dual Credit	33
Fall Enrollment of Dual Credit and Total Enrollment	34
Average Semester Credit Hours Per Dual Credit Student For Fall Semester	35
Dual Credit Grade Distribution	36
Service Area	37
Household Income and Population Within TVCC Service Area	38
Educational Attainment For population 18 to 24 year olds	39
Educational Attainment For Population 25 Years Old and Over	40
Educational Attainment of High School Graduate or higher	41
Educational Attainment of Bachelor's Degree or higher	42
Annual Unemployment Rate	43
TVCC Programs with Highest Median First Year Wages	44
Fall Enrollment by Tuition Status Based on Residence	45

Fall Enrollment by Service Area County	46
Fall Enrollment by Student Type	47
Semester Credit and Contact Hours by Education Type	48
Fall Semester Credit Hours	48
Fall Semester Contact Hours	49
Student Success Data	50
Degrees and Certificates	51
Degrees and Certificates Awarded Based of Annual Enrollment	51
Degrees and Certificates Awarded Annually	52
Degrees and Certificates Awarded by Major/Program	53
Associate of Arts (AA) Degree	53
Associate of Applied Science (AAS) Degree	53
Certificate of Completion	54
Degrees and Certificates	55
Completions Awarded Based on Annual Enrollment	55
Completions Awarded by Gender for 2020-2021	56
Graduation Rates for First Time in College Students	57
Persistence Rates for First Time in College Students	58
Developmental Education Fall Semester Pass Rates	59
Underprepared Students Who Satisfy TSI Requirements in Two Years	60
Underprepared Students Completing a College Level Course Within Two Years	61
State Licensure Rates For Cosmetology and Computer/Information Sciences	62
State Licensure Rates for Health Professions	64
Transfer to Four-Year Institution	66
Working or Enrolled Within One Year After Award	67
Faculty and Staff Data	68

Full-time and Part-time Faculty/Staff for Fall 2020	68
Non-Instructional by Occupational Category for Fall 2020	69
Costs	70
Annual Academic Costs for 2021-2022	70
Educational Programs	71
Nationally Recognized	72
Student Activities	73
Activities at the Valley	82
Financial Statements	83
Statement of Revenues, Expenses and Changes in Net Position	83
Statement of Net Position	84



#### TRINITY VALLEY COMMUNITY COLLEGE OVERVIEW

#### VISION

Trinity Valley Community College will be a leader in providing quality education, innovative programs, and purpose for our students, employees, and communities.

#### MISSION

Transforming lives through affordable and accessible education.

#### STATEMENT OF PURPOSE

The TVCC Statement of Purpose is determined in statute identified in the Texas Education Code, Section 130.003, which states that the charge of each public community college shall be to provide the following:

- Technical programs up to two years in length leading to an associate degree or certificates;
- Vocational programs leading directly to employment in semi-skilled or skilled occupations;
- Freshman and/or sophomore courses in arts and sciences;
- Continuing adult education programs for occupational or cultural upgrading;
- Compensatory education programs designed to fulfill the commitment of an admissions policy that allow the enrollment of disadvantaged students;
- A continuing program of counseling and guidance designed to assist students in achieving their individual educational goals;
- Workforce development program designed to meet local and statewide needs;
- Adult literacy and other basic skills programs for adults; and
- Other purposes as may be prescribed by the Texas Higher Education Coordinating Board for post-secondary education in Texas.

#### **HISTORY**

Trinity Valley Community College enjoys a rich legacy that stems from the early days of its founding nearly a century ago. In a post-World War II era that saw thousands of soldiers looking to use their new GI Bill benefits, voters formally approved the creation of Henderson County Junior College (HCJC) in Spring 1946. During this time, support for junior colleges was strong. The Texas legislature and millions of Texas voters recognized the need for those in rural areas to have access to post-secondary education, and junior colleges paved the way for students to obtain affordable associates degrees as well as technical certificates.

The first Henderson County Junior College classes were held in temporary facilities at Athens High School in the summer of 1946. That fall, the full enrollment of 536 students moved to the property that eventually became the main campus in Athens. From there, Henderson County Junior College began to grow quickly. Men's basketball was initially the only sport offered by the college, though football and tennis were added in the second year and baseball the following year. The college's first trade programs included auto mechanics, refrigeration, welding, and radio mechanics.

1946 2021 ANNIVERSARY

Initially, however, veterans were one of the main populations served by Henderson County Junior College in its early days. The Veterans Agriculture

Program, which trained veterans in local farming techniques, was "an integral part of the college" according to the 1950 Cardinal Annual and eventually, became the largest program of its kind in the state. In 1949, veterans planted more than 3,000 acres of winter cover crops, which was more than had been planted in the entire county a few years before. Students in the program also studied livestock disease, pest control, hay and cotton production and rabbit production. Today, the agriculture program remains a vital part of the college's curriculum and offers courses in agronomy, agriculture construction and economics, livestock evaluation, ranch management, and wildlife conservation and management. By 1950, a robust roster of student organizations had taken root at Henderson County Junior College including a journalism staff, student council, choral club, Kappa Alpha Pi sorority, Sigma Epsilon Omega fraternity, and the college's signature cheerleaders. Over the years, cheerleading squads would go on to win multiple national championship titles and be featured in the hit Netflix series "Cheer."

By the late 1950s, the Rusk School of Nursing had also solidified its place as a key program of Henderson County Junior College. Students studied chemistry, anatomy, and more before going on to become certified nurses and many of whom were hired by Rusk State Hospital, a major employer in the area. In the early 1980s, the nursing program moved to the first Health Science Center in

Kaufman. In 2020, students, staff, and faculty unpacked their scrubs and stethoscopes at TVCC's new \$15 million Health Science Center in Terrell, a former hospital that the college renovated over the course of almost two years.


In 1957, the college again expanded its athletic program to include women's basketball. This program would become a powerhouse among Texas junior colleges, racking up eight national championship titles and more than 100 national tournament games played. The Trinity Valley Community College Cardettes was another notable program which also started during this time and quickly became a cornerstone of the college's slate of student organizations. Over the past 60 years, the Cardettes have grown into an internationally acclaimed precision dance team, and their long list of achievements includes four collegiate dance national championship titles.

By the mid-1960s, interest in community colleges was soaring, and Henderson County Junior College expanded quickly to accommodate the growth. Leaders on the Athens campus, which already comprised 35 acres and nine buildings, worked to double the size of the women's dormitory, added a new wing to the science building, and constructed a new administration building, a library, women's gym, and an auditorium. At the end of the decade, Henderson County Junior College took a unique step in providing instructional programs to inmates at Texas Department of Criminal Justice facilities in Anderson County. Programs opened at the Coffield, Beto I, Powledge, and Michael units in Tennessee Colony beginning in 1969. Soon, other nearby communities sought the same access to education as Henderson County. Additional college campuses were added in Palestine in 1972 and Terrell in 1973. By 1983, as Henderson County Junior College celebrated a presence in three counties, college leaders realized the time had come for a name change.

In 1986, the board of directors officially voted to change the institution's name to Trinity Valley Community College. Today, seventy-five years after the college's first classes were held, the dream of our founders remains in place: to provide affordable, accessible, and life-changing education to every student who wishes to attend.



# THE CARDINAL WAY



Trinity Valley Community College adopted "The Cardinal Way' as its service standards. The Cardinal Way is to be a leader and these are the actions of a leader.

Courageous

**Accountable** 

Respectful

Driven

**Inspirational** 

Networker

Authentic

Life-long Learner

#### 2020-2025 STRATEGIC PLAN

The College plan identifies four overarching goals with 13 key performance indicators:

#### Maximize Student Success

- Access
- Affordability
- Completion
- Student Engagement
- Preparedness
- Retention/Persistence

# Develop Employee Excellence

• Engagement

#### Provide Community Enrichment and Service

- Engagement
- Recruiting
- Resources

# Ensure Institutional Improvement

- Action
- Compliance
- Resources



### **BOARD OF TRUSTEES**



Ray Raymond President, Kaufman



Clayton Gautreaux Member, Kemp



Dr. Charlie Risinger Member, Terrell



Steve Grant Vice President, Athens



Michael Hembree Member, Athens



Jerry Stone Member, Malakoff



Ron Day Secretary, Mabank



David Monk Member, Chandler



Terry Eason Member, Malakoff

#### **PRESIDENT**



Jerry King, Ed.D.

# **VICE PRESIDENTS**



David Gibson, M.S.

VP of Information Technology/
Chief Information Officer



Philip Parnell, Ph.D. VP of Student Services



Kristin Spizzirri, Ed.D. VP of Instruction/ Chief Academic Officer



David Hopkins, CPA
VP of Administrative Services/
Chief Financial Officer

#### TVCC FOUNDATION BOARD

With more than \$6 million in funds held on behalf of Trinity Valley Community College, the TVCC Foundation awards more than 150 scholarships each year in all areas of study, from education and business to math and science.

#### TVCC FOUNDATION STAFF MEMBERS



Emily Heglund
Executive Director



Jerry King TVCC President



David Hopkins Treasurer



Linda Land Secretary

#### TVCC FOUNDATION BOARD MEMBERS



Steve Grant Chair



Colin Barrett Vice Chair



Jess Laird Ex-officio

#### TVCC FOUNDATION BOARD MEMBERS







Laurie Boze



Pam Burton



Blake Daniels



Rhonda Hughey



Kay Hundley



Judith McGilvray



Cevia Morris



Ginger Morton



Randy Perry



Jim Pitts



Ray Raymond



Armando Rincon



Rosi Roth

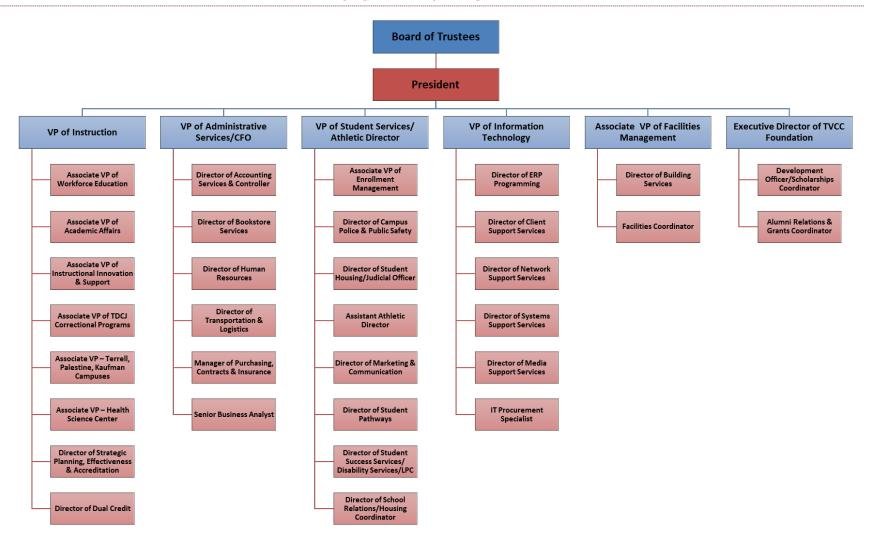


Jean Surles



Will Traxson

#### ORGANIZATIONAL CHART



# **CAMPUSES**

# **TVCC - Athens**

Main Campus

100 Cardinal Drive Athens, TX 75751 Phone: 903-675-6200 Fax: 903-675-6316



Satellite Campus

800 Ed Hall Drive Kaufman, TX 75142 Phone 972-932-4309 Fax: 972-932-5751





# **CAMPUSES**

# **TVCC - Palestine**

Satellite Campus

2970 North State Hwy. 19 P.O. Box 2530 Palestine, TX 75803 Phone: 903-723-7000 Fax: 903-729-7074

# **TVCC - Terrell**

Satellite Campus

1200 East I-20 P.O. Box 668 Terrell, TX 75160 Phone: 972-563-9573

Fax: 972-563-4960





#### **CAMPUSES**

## **TVCC - Terrell Health Science Center**

Satellite Campus

1551 TX-34 Terrell, TX 75160 Phone: 469-614-3800 Fax: 469-614-3847



# TVCC - Texas Department of Criminal Justice

Satellite Campus

2970 North State Hwy. 19 Palestine, TX 75803 Phone: 903-723-7008

Fax: 903-723-7071



#### OFF-CAMPUS INSTRUCTIONAL SITES

#### **HIGH SCHOOLS**

Athens Christian Preparatory Academy

Athens

Brownsboro

Canton

Cayuga

Community

Crandall

Crossroads

Edgewood

Elkhart

Eustace

Frankston

Fruitvale

Hamlin Collegiate

Kaufman

Kaufman Christian Kemp

LaPoynor



Mabank

Malakoff

Martin's Mill

Neches

Palestine

Poetry Community Christian

Rains

Ranch Academy

Scurry-Rosser

Slocum

Terrell

Throckmorton

Trinidad

Westwood

Wills Point

#### **ADDITIONAL SITES**

Emory City Centre 727 North Texas Street Emory, TX Palestine Workforce Education Center 2100 South Loop 256

Palestine, TX

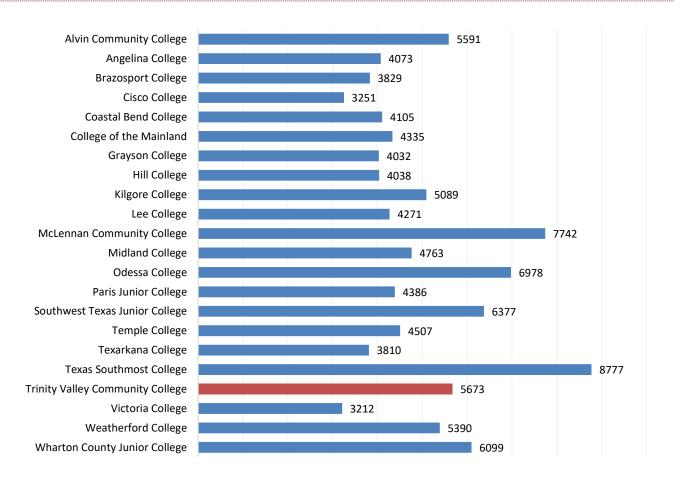
#### COMPARABLE MEDIUM-SIZED TEXAS COMMUNITY COLLEGE DISTRICTS



Alvin Community College—Alvin Angelina College—Lufkin Brazosport College—Lake Jackson Cisco College—Cisco Coastal Bend College—Beeville College of the Mainland—Texas City Grayson College—Denison Hill College—Hillsboro Kilgore College—Kilgore Lee College—Baytown McLennan Community College—Waco Midland College—Midland Odessa College—Odessa Paris Junior College—Paris Southwest Texas Junior College—Uvalde Temple College—Temple Texarkana College—Texarkana Texas Southmost College—Brownsville Victoria College - Victoria Weatherford College - Weatherford Wharton County Junior College—Wharton

#### COMPARABLE MEDIUM-SIZED TEXAS COMMUNITY COLLEGES

#### **FALL 2020 ENROLLMENT**



Source: 2021 Texas Public Higher Education Almanac

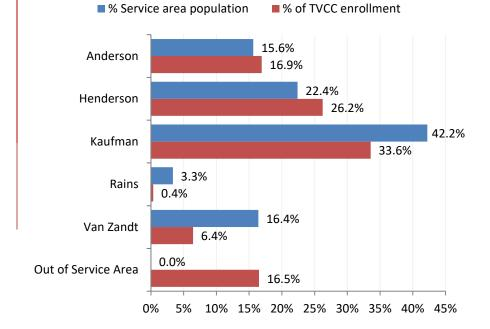
# TRINITY VALLEY COMMUNITY COLLEGE QUICK FACTS

#### **2021 Overall Fall Enrollment**

Fall Enrollment 5,426

# 2021 Service Area Population and Enrollment by County


	% Service Area Population	% TVCC Enrollment
Anderson	15.6%	16.9%
Henderson	22.4%	26.2%
Kaufman	42.2%	33.6%
Rains	3.3%	0.4%
Van Zandt	16.4%	6.4%
Out of Service Area	N/A	16.5%



Source: Census Bureau Quick Facts and CBM001


# TRINITY VALLEY COMMUNITY COLLEGE QUICK FACTS

# Fall 2021 Enrollment by Student Type (Unduplicated)



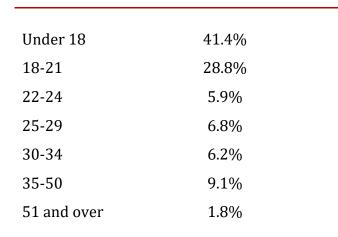
# Fall 2021 Enrollment by Status

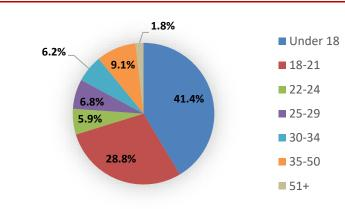
#### Fall 2021 Enrollment by Gender



#### TRINITY VALLEY COMMUNITY COLLEGE QUICK FACTS

# Fall 2021 Enrollment by Age

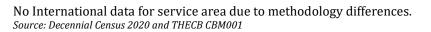


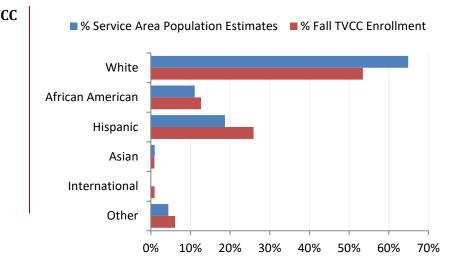


#### 2021 Service Area and Enrollment Ethnicity Data

Comparison of the Decennial Census 2020 ethnic population for the TVCC service area to the ethnic population of TVCC students.

Ethnicity/Race	% Service Area Population Estimates	% 2021 Fall TVC Enrollment
White	64.9%	53.5%
African American	11.0%	12.7%
Hispanic	18.7%	25.9%
Asian	1.0%	0.9%
International	0%	0.9%
Other	4.4%	6.1%





TRINITY VALLEY COMMUNITY COLLEGE QUICK	FACTS
2021 Graduation Rate based on Annual Enrolln	nent
Degrees/Certificates Awarded as percentage of annual enrollment	21.5%
Including Core Curriculum Complete	
2021 Fall Distance Learning Course Sections Ava	ilable
Percentage of course sections available through distance learning	24.9%
Fall 2021 Number of Degrees and Certificates Available Co	mpletely Online
Associate of Arts Degree	1
Associate of Arts in Teaching Degree	3
Associate of Applied Science Degree	10
Certificate of Completion	11
Fall 2020 Full-Time/Part-Time Instructor Dat	ra
Full-time Instructors	160
Part-time Instructors	99
Percentage of course sections taught by full-time faculty	71.8%
Percentage of course sections taught by part-time faculty (2021 Data is not available)	28.2%
Fall 2021 Athens Campus Residential Housin	og

Sources: THECB Reports and TVCC Internal Data

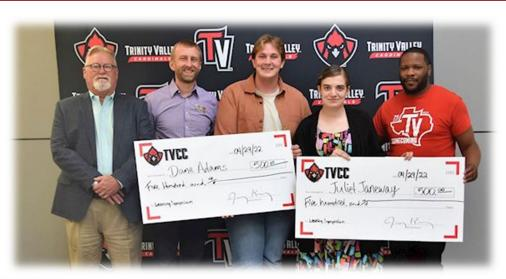
Residential housing accommodations

Number of students living on campus

500 Students

344 Students

# STUDENT POPULATION AND SERVICE AREA DATA



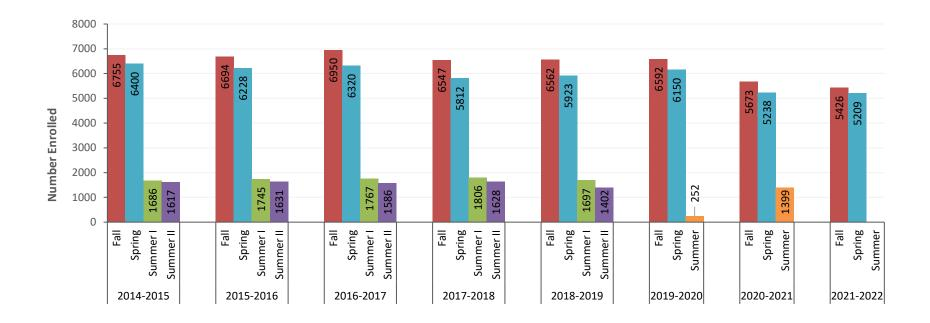






#### ANNUAL CREDIT ENROLLMENT UNDUPLICATED HEAD COUNT

Headcount including dual credit students and not including flex entry students. Starting in 2020, enrollment for Summer I and Summer II were combined into one enrollment count for Summer.

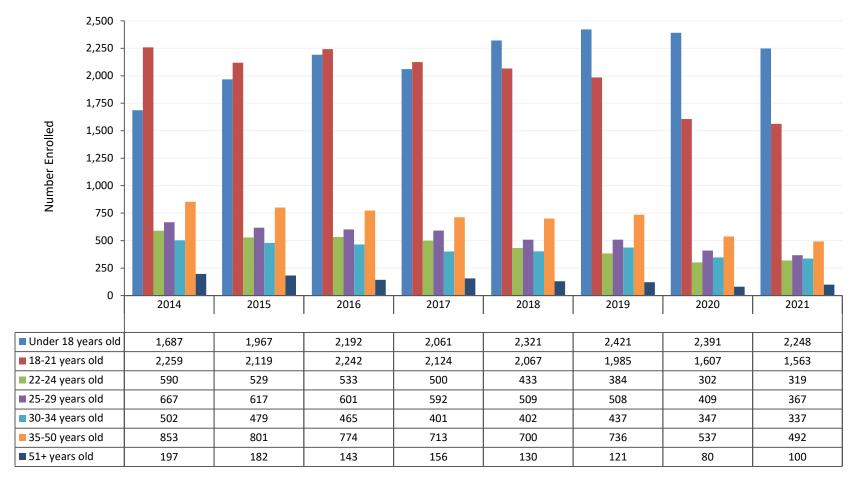


Summer data of current year is not available.

Source: THECB Report CBM001 \*Unduplicated Enrollment

#### FALL ENROLLMENT BY AGE

Age is calculated based on the begin date of the reporting period September 1.



Source: THECB Report CBM001

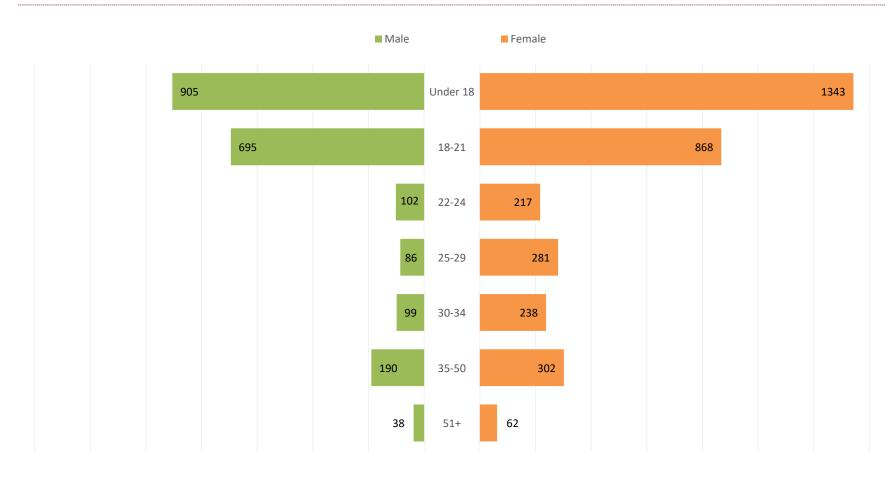
#### FALL ENROLLMENT BY GENDER



Enrollment by Gender may not equal total enrollment as gender is optional data.

Source: THECB Report CBM001

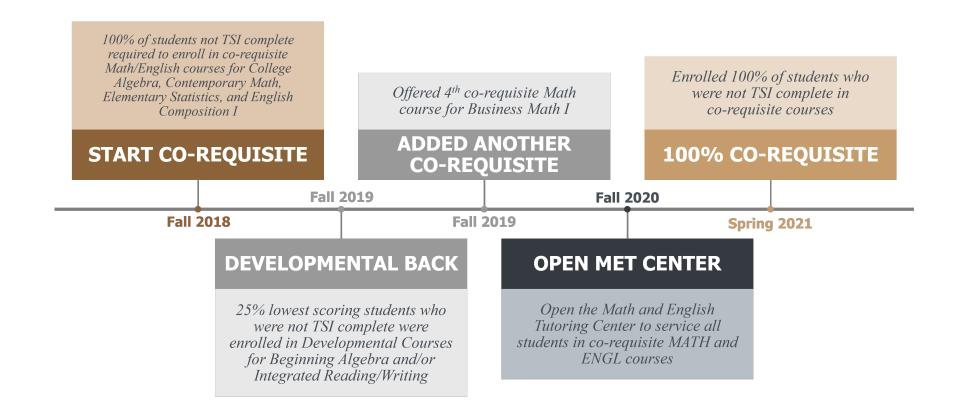
#### 2021 FALL ENROLLMENT BY AGE AND GENDER



Source: THECB Report CBM001

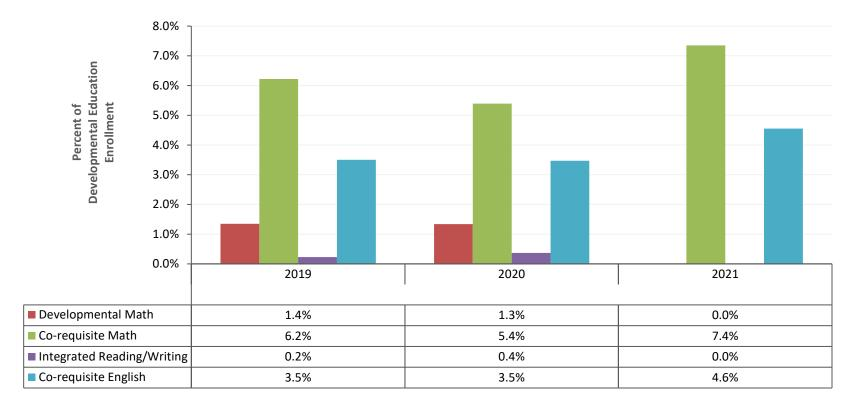
#### IMPLEMENTATION OF CO-REQUISITE MODEL

This timeline shows the phases of implementation for the TVCC Developmental Education co-requisite model from Fall 2018 through Spring 2021.



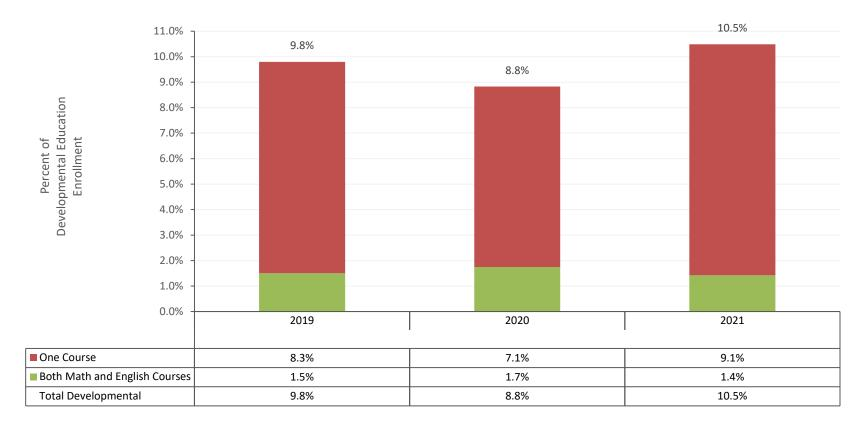
#### FALL ENROLLMENT IN DEVELOPMENTAL EDUCATION BY COURSE BASED ON TOTAL ENROLLMENT

The timeline for implementation of the co-requisite model started in Fall 2018. Underprepared students were required to co-enroll in the respective credit course. After making adjustments for a couple of years, TVCC fully implemented the co-requisite model in Spring 2021. All students who were not TSI complete were required to enroll in co-requisite courses for Math and English. Enrollment is duplicated based on students enrolling in one or two developmental courses (Math and/or English) for the semester.



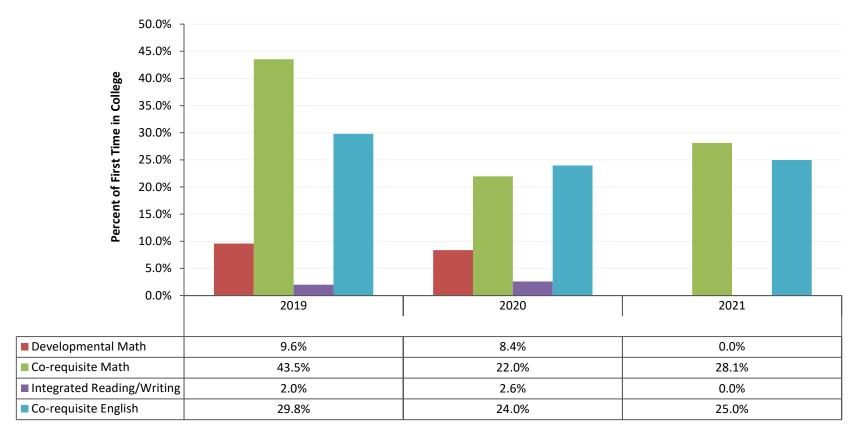
#### FALL ENROLLMENT IN DEVELOPMENTAL EDUCATION BASED ON TOTAL ENROLLMENT

Unduplicated enrollment based on students enrolling in one or two developmental courses (Math and/or English).



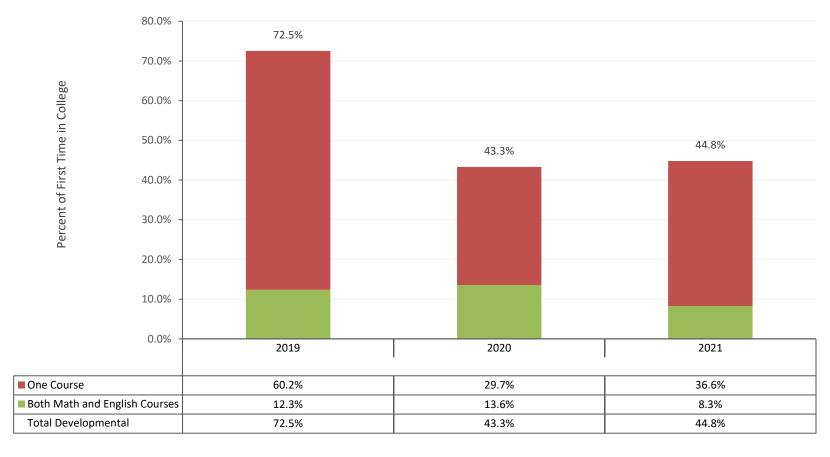
#### PERCENT OF FIRST TIME IN COLLEGE STUDENTS ENROLLED IN DEVELOPMENTAL EDUCATION DURING FALL SEMESTER

The timeline for implementation of the co-requisite model started in Fall 2018. Underprepared students were required to co-enroll in the respective credit course. After making adjustments for a couple of years, TVCC fully implemented the co-requisite model in Spring 2021. All students who were not TSI complete were required to enroll in co-requisite courses for Math and English. Enrollment is duplicated based on students enrolling in one or two developmental courses (Math and/or English) for the semester.



#### PERCENT OF FIRST TIME IN COLLEGE STUDENTS ENROLLED IN DEVELOPMENTAL EDUCATION DURING FALL SEMESTER

Unduplicated enrollment based on students enrolling in one or two developmental courses (Math and/or English).



## DISTANCE LEARNING

## DISTANCE LEARNING PROGRAMS

Trinity Valley Community College currently has one associate of arts degree, three associate of arts in teaching degrees, ten associate of applied science degrees, and eleven certificate of completion programs available 100% online. Therefore, all required courses are available online.



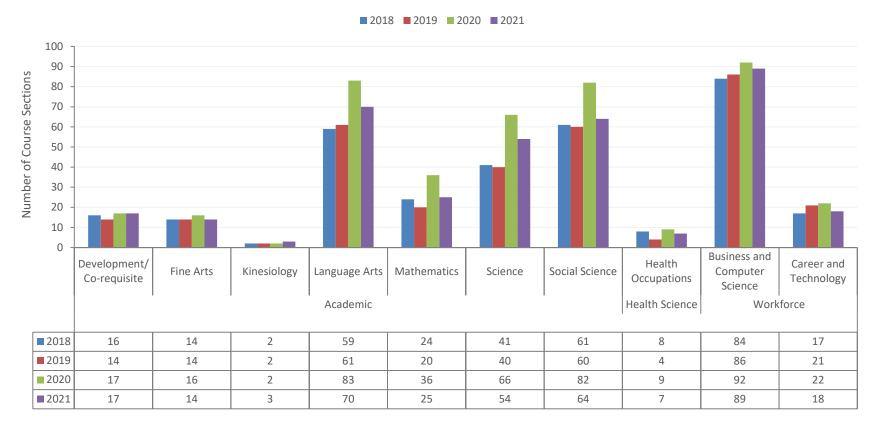


Degree/Certificate	Program
Associate of Arts	Liberal Arts
	Early Childhood through 6th Grade
Associate of Arts - Teaching	4th-8th Grade and EC-12th Grade with Special Education
	6th-12th Grade and EC-12th Grade without Special Education
	Accounting
	General Business
	Computer Science - Management Information Systems
	Criminal Justice
Associate of Applied Science	Early Childhood Development
Associate of Applied Science	Information Systems Support and Administration
	Legal Assistant Technology
	Management
	Office Technology
	Office Technology/Medical Administrative Assistant
	Accounting
	Business Technology
	Computer Science - Computer Information Systems
	Criminal Justice
	Early Childhood Education
Certificate of Completion	Fundamentals of Cyber Security
	Legal Assistant Technology
	Medical Office Management
	Networking and Information Security
	Office Technology
	Small Business Entrepreneurship

## DISTANCE LEARNING

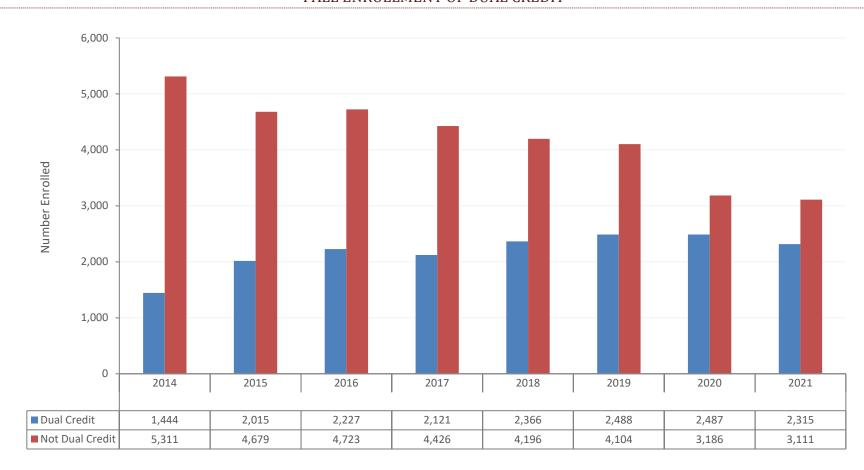
# DISTANCE LEARNING COURSES TAUGHT DURING FALL SEMESTERS

Developmental/Co-requisite category shows a transition period of replacing developmental courses with a co-requisite model from Fall 2018 to Fall 2020. As of Spring 2021, all gateway courses in Language Arts and Mathematics are paired with a co-requisite component and developmental courses are no longer offered.

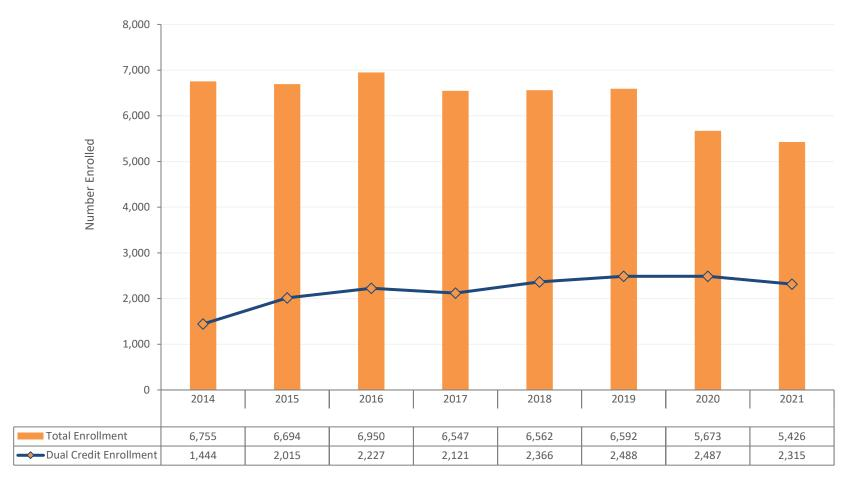


Source: CBM004

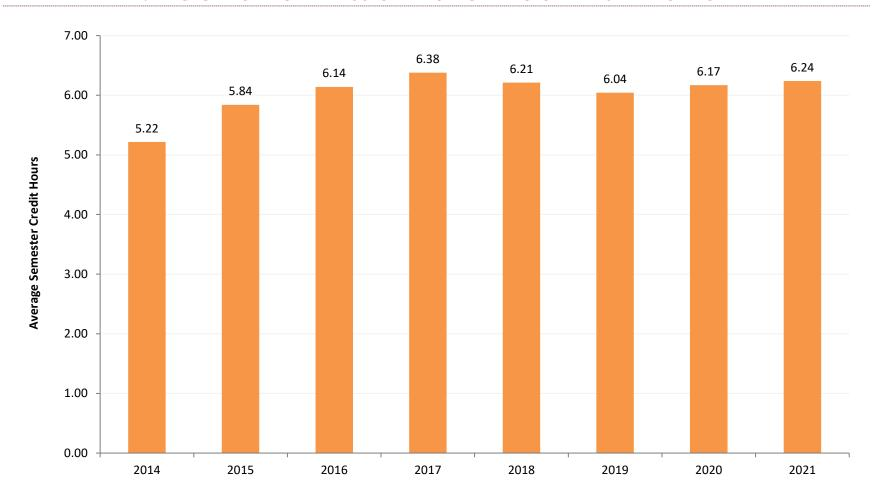
## FALL ENROLLMENT OF DUAL CREDIT



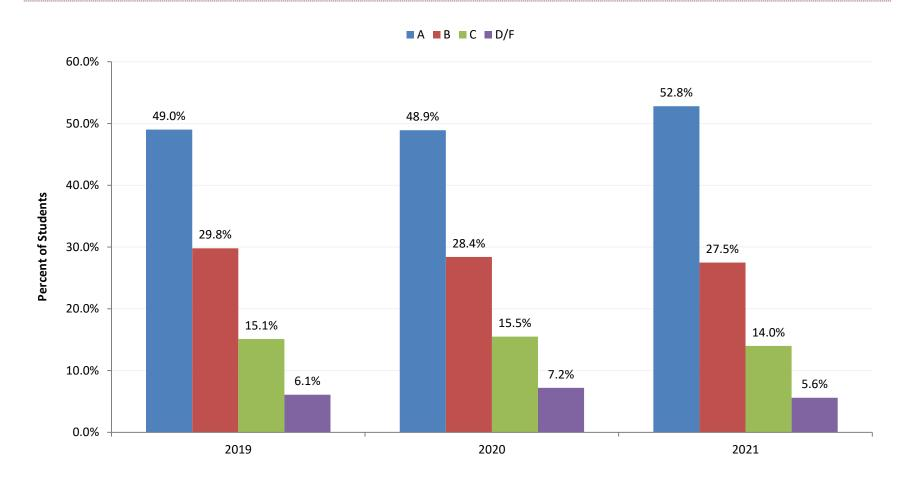
## FALL ENROLLMENT OF DUAL CREDIT AND TOTAL ENROLLMENT



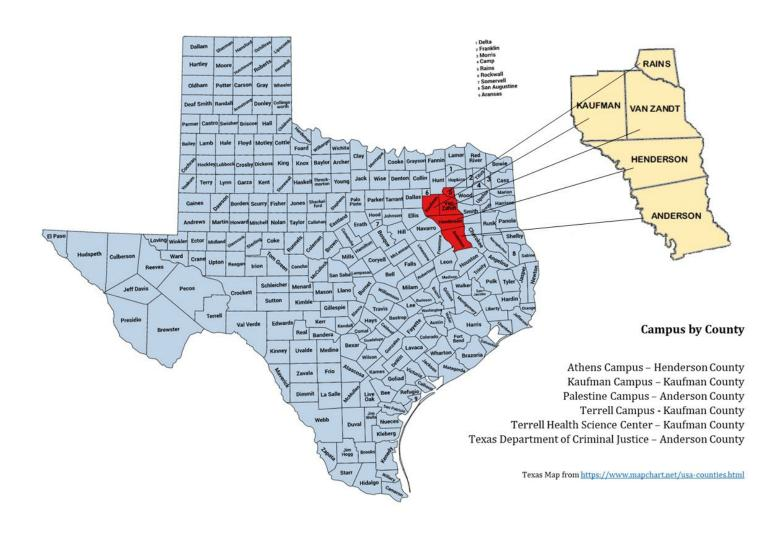
# AVERAGE SEMESTER CREDIT HOURS PER DUAL CREDIT STUDENT FOR FALL SEMESTER



## **DUAL CREDIT GRADE DISTRIBUTION**

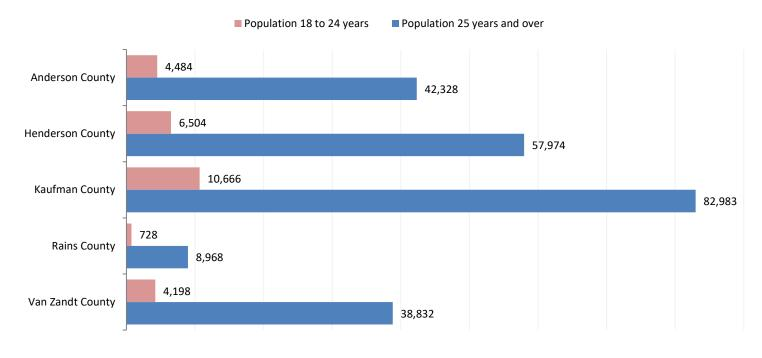


Source:THECB CBM00S



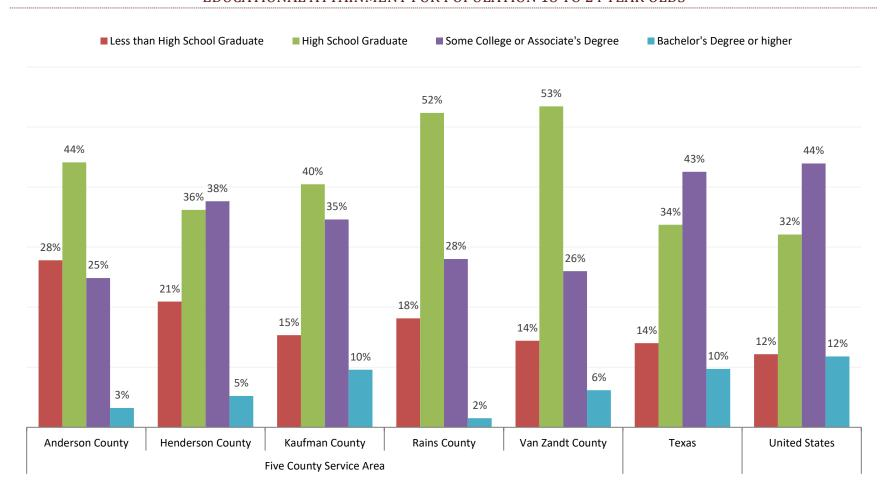
## HOUSEHOLD INCOME AND POPULATION WITHIN TVCC SERVICE AREA

	Anderson County	Henderson County	Kaufman County	Rains County		Five County Service Area	Texas	United States
2021 Median household income	\$45,847	\$49,469	\$72,179	\$52,612	\$57,203	\$55,462	\$63,826	\$64,994
2021 Population estimate	58,402	83,667	157,768	12,509	61,275	373,621	29,527,941	331,893,745



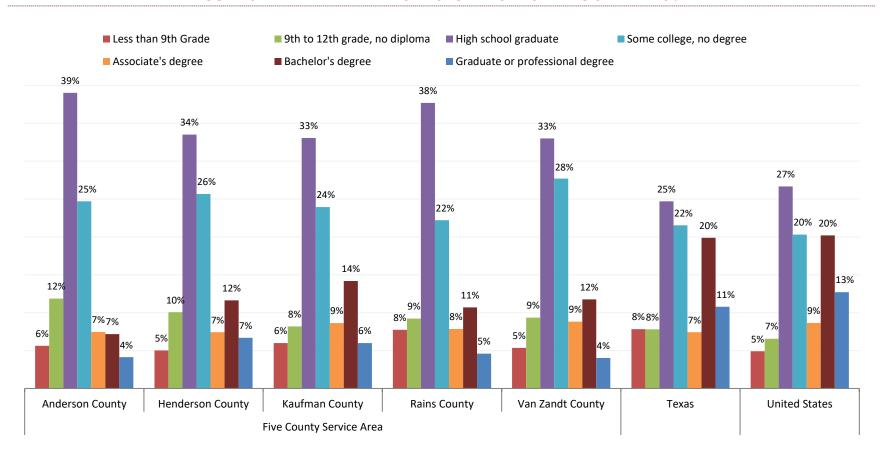
Source: U.S. Census Bureau, Population Division

## EDUCATIONAL ATTAINMENT FOR POPULATION 18 TO 24 YEAR OLDS



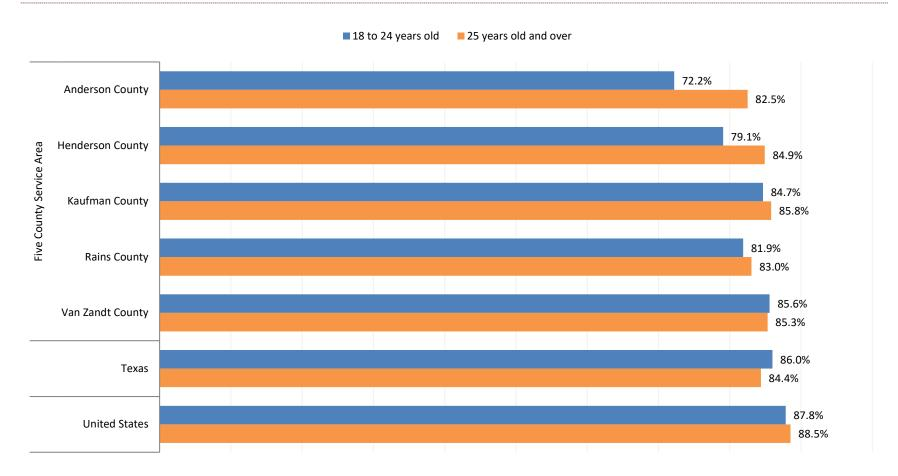
# High school graduate includes equivalency

## EDUCATIONAL ATTAINMENT FOR POPULATION 25 YEARS OLD AND OVER



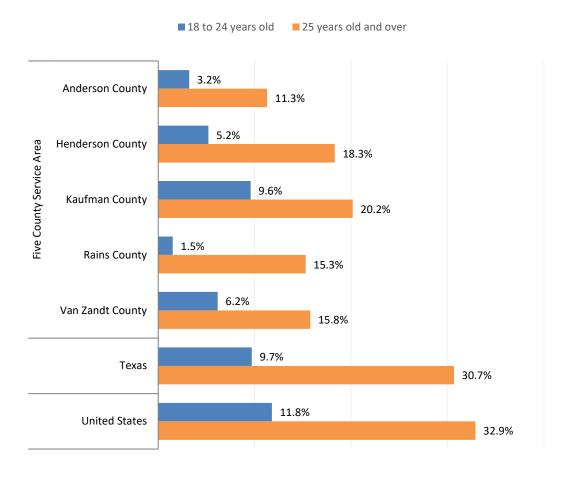
## High school graduate includes equivalency

## EDUCATIONAL ATTAINMENT OF HIGH SCHOOL GRADUATE OR HIGHER



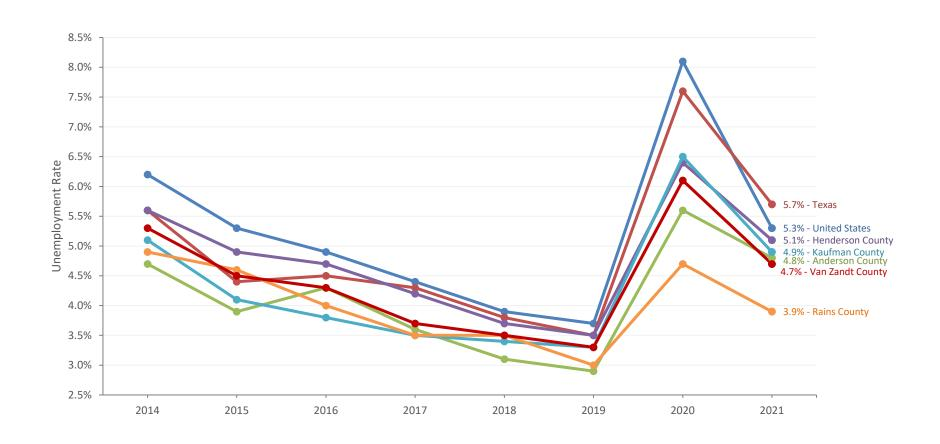
# High school graduate includes equivalency

# EDUCATIONAL ATTAINMENT OF BACHELOR'S DEGREE OR HIGHER



## High school graduate includes equivalency

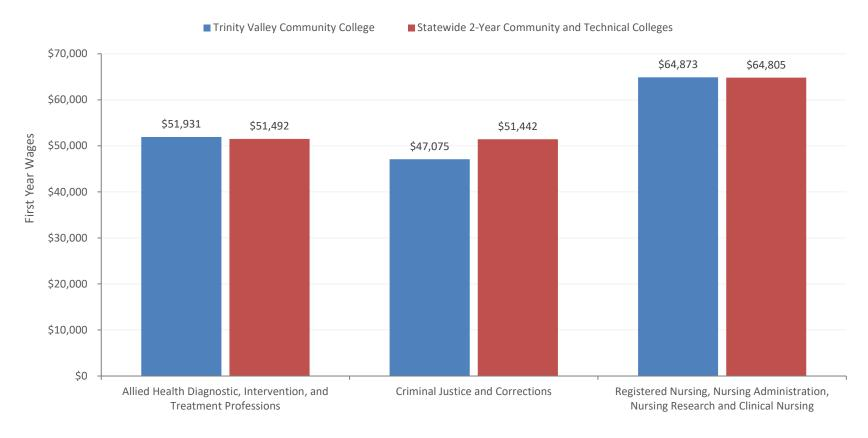
## ANNUAL UNEMPLOYMENT RATE



Source: Bureau of Labor Statistics

## TVCC PROGRAMS WITH HIGHEST MEDIAN FIRST YEAR WAGES

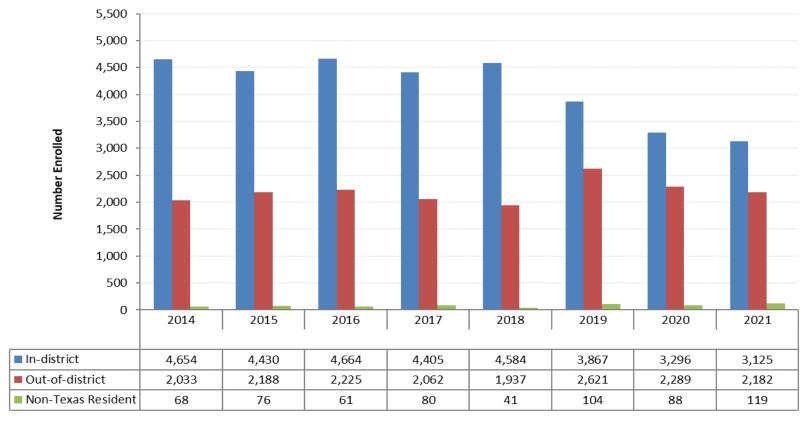
Comparative information about workforce outcomes after college for Texas public two-year postsecondary institutions. Wages are based on 2019 graduates.



Source: Texas Consumer Resource for Education and Workforce Statistics (Texas CREWS) – School Dashboard

## FALL ENROLLMENT BY TUITION STATUS BASED ON RESIDENCE

The in-district and out-of-district tuition counts include any exemptions allotted the student for tuition status and may not reflect the student's true residence status. Student counts are unduplicated for tuition status.

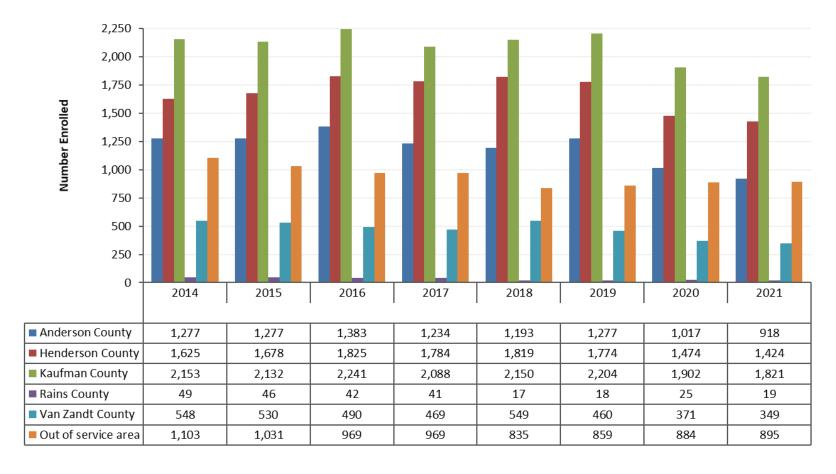


Source: THECB report CBM001

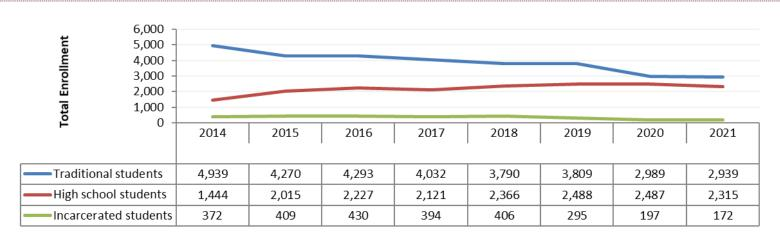
For a list of all Texas Exemptions see: <a href="http://www.collegeforalltexans.com/apps/financialaid/tofa.cfm?Kind=E">http://www.collegeforalltexans.com/apps/financialaid/tofa.cfm?Kind=E</a>

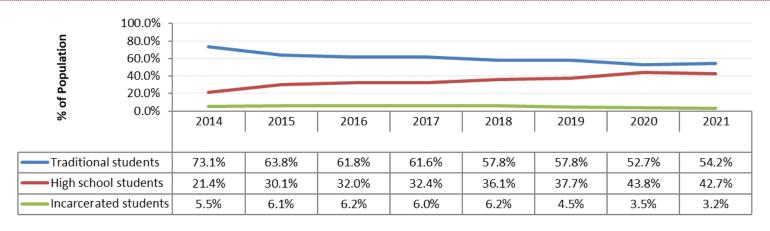
## FALL ENROLLMENT BY SERVICE AREA COUNTY

Portions of some counties are not in the Trinity Valley Community College service area. These students would be listed as residing in the county, but would be paying out-of-district tuition.



## FALL ENROLLMENT BY STUDENT TYPE

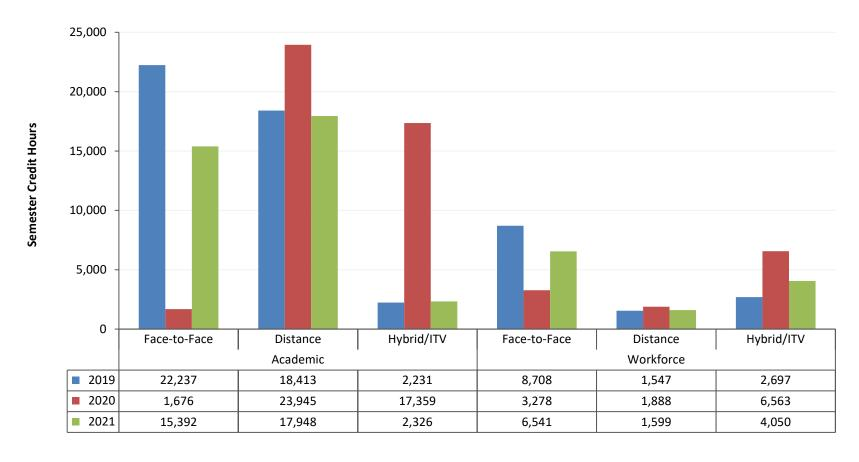




# SEMESTER CREDIT AND CONTACT HOURS BY EDUCATION TYPE

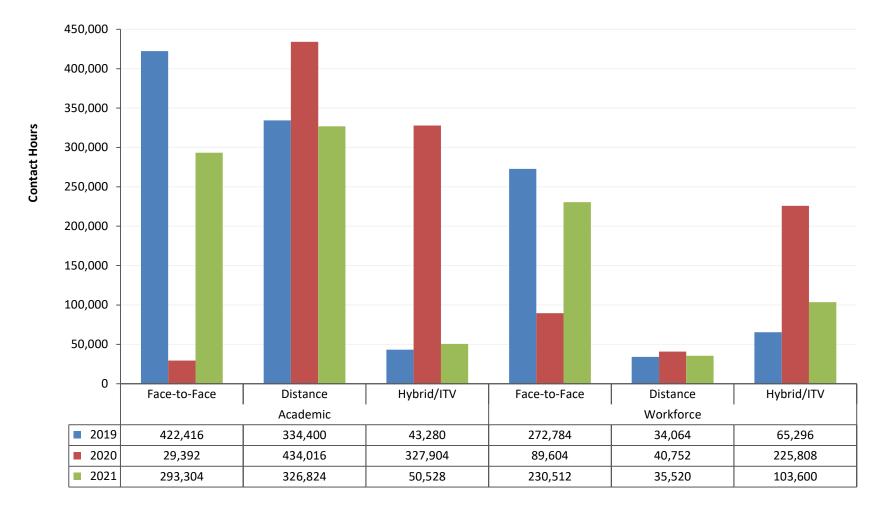
## FALL SEMESTER CREDIT HOURS

Combined semester credit hours for Hybrid/Blended and ITV modalities in both Academic and Workforce. Local Need and Upper Division Course Types are included in Workforce.



## FALL SEMESTER CONTACT HOURS

Combined semester credit hours for Hybrid/Blended and ITV modalities in both Academic and Workforce. Local Need and Upper Division Course Types are included in Workforce.



# STUDENT SUCCESS DATA







## **DEGREES AND CERTIFICATES**

## DEGREES AND CERTIFICATES AWARDED BASED OF ANNUAL ENROLLMENT

Year	Annual Enrollment	CERT1	CERT2	AA	AAM	AAT	AAS	Total Certs and Degrees	% Enrollment Earning Degrees
2013-2014	17,122	856	57	506		4	286	1,709	10.0%
2014-2015	16,458	934	50	565	9		223	1,781	10.8%
2015-2016	16,298	889	37	550	1	4	216	1,697	10.4%
2016-2017	16,623	877	43	625	3	8	244	1,800	10.8%
2017-2018	15,793	846	37	770	6	11	238	1,908	12.1%
2018-2019	15,584	911	45	759	4	7	236	1,962	12.6%
2019-2020	13,005	375	33	586	4	21	162	1,181	9.1%
2020-2021	12,310	381	41	729	3	54	221	1,429	11.6%

## CERT1 – Certificate of Completion comprised of 15-42 semester credit hours

CERT2 - Certificate of Completion comprised of 30-51 semester credit hours

AA - Associate of Arts, Liberal Arts Major

AAM - Associate of Arts, Music Major

AAS - Associate of Applied Science

AAT - Associate of Arts, Teaching Major

CCC - Core Curriculum Complete

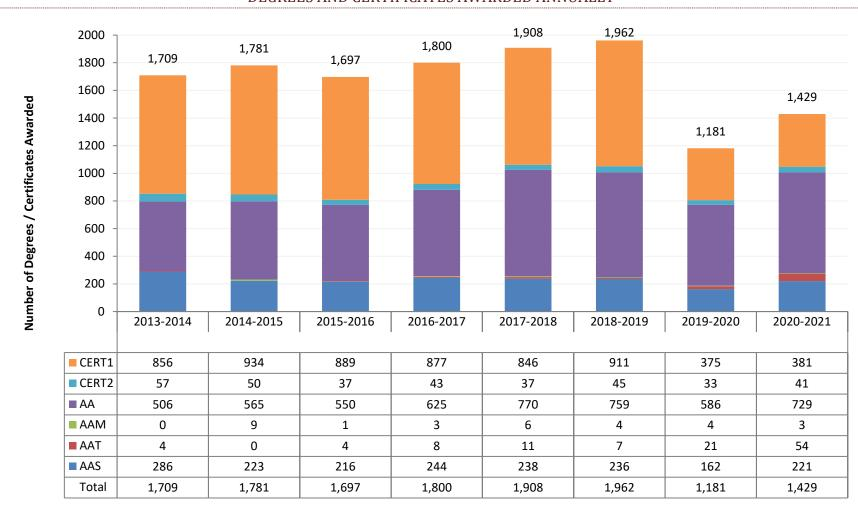
Source: THECB CBM001 and CBM009 Reports, TVCC Internal Data

#### PROGRESS MEASURE COMPLETED

Year	Annual Enrollment	ссс	Percent Core Complete
2013-2014	17,122	620	3.6%
2014-2015	16,458	528	3.2%
2015-2016	16,298	570	3.5%
2016-2017	16,623	725	4.4%
2017-2018	15,793	808	5.1%
2018-2019	15,584	813	5.2%
2019-2020	13,005	1,031	7.9%
2020-2021	12,310	1,219	9.9%

## **DEGREES AND CERTIFICATES**

## DEGREES AND CERTIFICATES AWARDED ANNUALLY



Source: THECB report CBM009 and TVCC Internal Data

# DEGREES AND CERTIFICATES AWARDED BY MAJOR/PROGRAM

# ASSOCIATE OF ARTS (AA) DEGREE

Major	2020-2021 Graduates
Liberal Arts	729
Early Childhood Education and Teaching (AAT)	54
Music (AAM)	3

# ASSOCIATE OF APPLIED SCIENCE (AAS) DEGREE

Program	2020-2021 Graduates
Accounting	5
Administrative Assistant and Secretarial Science, General	11
Applied Horticulture/Horticultural Operations, General	11
Business Administration and Management, General	16
Child Care Provider/Assistant	2
Computer and Information Sciences, General	5
Criminal Justice/Police Science	4
Drafting and Design Technology/Technician, General	11
Electrical and Power Transmission Installation/Installer, General	1
Electrical, Electronic and Communications Engineering Technology/Technician	2
Emergency Medical Technology/Technician (EMT Paramedic)	4
Fire Science/Firefighting	7
Heating, Air Conditioning, Ventilation and Refrigeration Maintenance Technology/Technician	6
Legal Administrative Assistant/Secretary	6
Registered Nursing/Registered Nurse	111
Surgical Technology/Technologist	11
Welding Technology/Welder	8

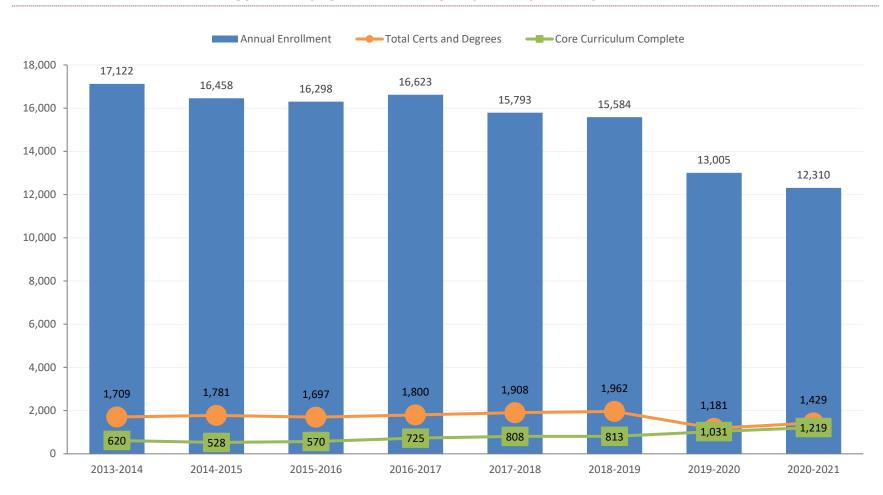
# DEGREES AND CERTIFICATES AWARDED BY MAJOR/PROGRAM

# CERTIFICATE OF COMPLETION

Program	2020-2021 Graduates					
Accounting	3					
Applied Horticulture/Horticultural Operations, General	32					
Autobody/Collision and Repair Technology/Technician	16					
Automobile/Automotive Mechanics Technology/Technician						
Business Administration and Management, General						
Business/Office Automation/Technology/Data Entry						
Child Care Provider/Assistant						
Commercial Photography	1					
Computer and Information Sciences, General	11					
Cosmetology/Cosmetologist, General	70					
Criminal Justice/Corrections	1					
Criminal Justice/Police Science	1					
Drafting and Design Technology/Technician, General	31					
Electrical and Power Transmission Installation/Installer, General	14					
Electrical, Electronic and Communications Engineering Technology/Technician	10					
Aesthetician/Esthetician and Skin Care Specialist	17					
Heating, Air Conditioning, Ventilation and Refrigeration Maintenance Technology/Technician	22					
Legal Administrative Assistant/Secretary	2					
Licensed Practical/Vocational Nurse Training	41					
Mechanical Engineering/Mechanical Technology/Technician	11					
Medical Administrative/Executive Assistant and Medical Secretary	1					
Nail Technician/Specialist and Manicurist	9					
Nursing Assistant/Aide and Patient Care Assistant/Aide	43					
Pharmacy Technician/Assistant	10					
Welding Technology/Welder	39					

# **DEGREES AND CERTIFICATES**

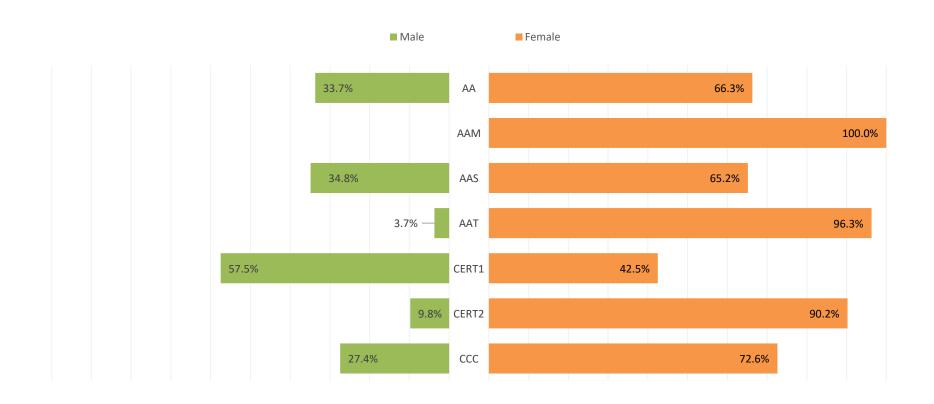
## COMPLETIONS AWARDED BASED ON ANNUAL ENROLLMENT



Source: THECB report CBM009 and TVCC Internal Data

# **DEGREES AND CERTIFICATES**

## COMPLETIONS AWARDED BY GENDER FOR 2020-2021



Source: THECB report CBM009 and TVCC Internal Data

#### GRADUATION RATES FOR FIRST TIME IN COLLEGE STUDENTS

First-time, full-time entering degree-seeking students who enrolled in a minimum of 12 semester credit hours (SCH) their first fall semester who graduated with a degree or certificate from TVCC or another Texas public or independent institution within three, four, and six academic years. Cohort consists of fall first-time, full-time undergraduates plus summer first-time students who continue in the fall and are full-time in the fall. Percent represents the percentage of students who graduated by the current year. For example, the TVCC 3-year graduation rate of 2011 (for students who received an award by 2014) is 17.1%.



Data not available for 2022 which will be used for 6-year graduation rate of students entering Fall Cohort 2016 and 4-year graduation rate of students entering Fall Cohort 2018

Source: THECB CBM001 and CBM009 Reports

## PERSISTENCE RATES FOR FIRST TIME IN COLLEGE STUDENTS

First-time, full-time entering degree-seeking students who enrolled in a minimum of 12 semester credit hours (SCH) their first fall semester who are enrolled at TVCC or another Texas public or private (independent) institution one and two academic fall semesters later. Percent represents the percentage of students who graduated by the current year. If a student earned a degree or certificate at any Texas public or private institution and did not persist, they were excluded from the cohort. If a student earned an award and persisted, then they remain in the cohort.

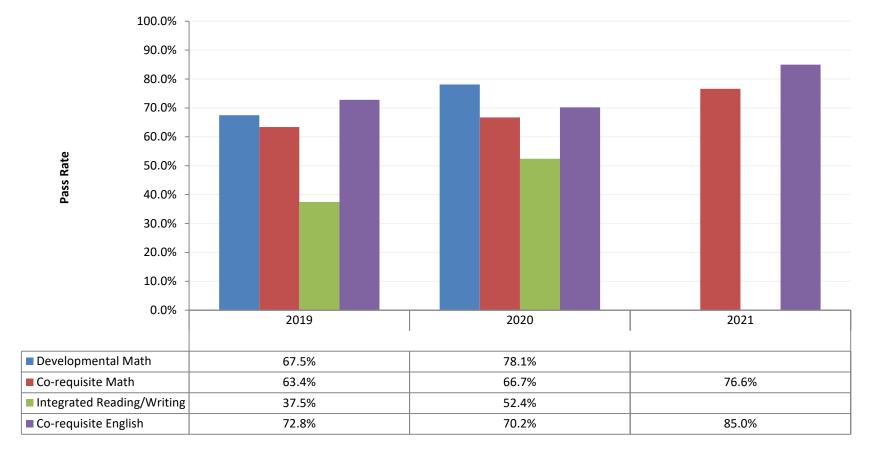


Data not available for 2022 which will be used for 2-year persistence rate of students entering Fall Cohort 2020

Source: THECB CBM001 and CBM009 Reports

#### DEVELOPMENTAL EDUCATION FALL SEMESTER PASS RATES

In 2018, TVCC began requiring a percentage of underprepared students to co-enroll in the respective credit course. Successful completion required a grade of C or better for both the support and respective credit courses. Starting in Spring 2021, a change was made to the grading policy which required a grade of D or better for both support and respective credit course to be considered successful completion.

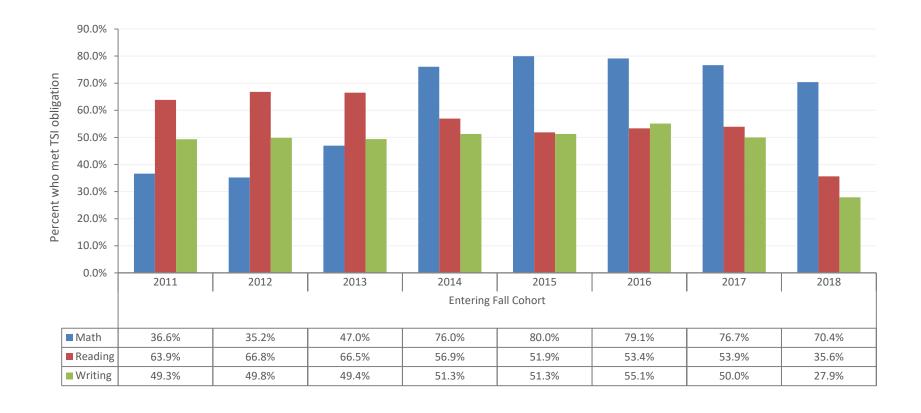


Source: CMB00S

## UNDERPREPARED STUDENTS WHO SATISFY TSI REQUIREMENTS IN TWO YEARS

Of the first-time summer/fall entering degree-seeking undergraduates who did not meet the college readiness standard (math, reading, writing) and were not TSI exempted, the percent of students who satisfied TSI requirements in two years.

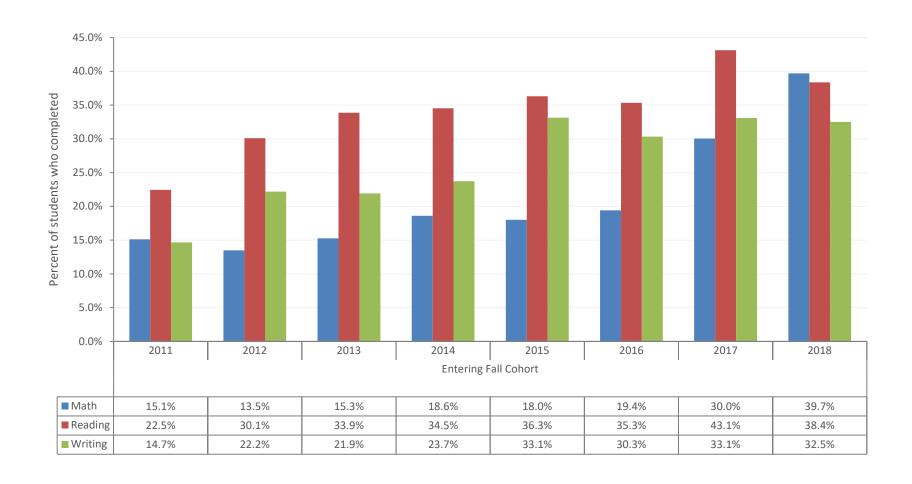
In 2018, TVCC began requiring developmental students to co-enroll in the respective credit course. Successful completion of the developmental portion required a grade of C or better for both the developmental and respective credit course.



Source: THECB CBM001 and CBM002

## UNDERPREPARED STUDENTS COMPLETING A COLLEGE LEVEL COURSE WITHIN TWO YEARS

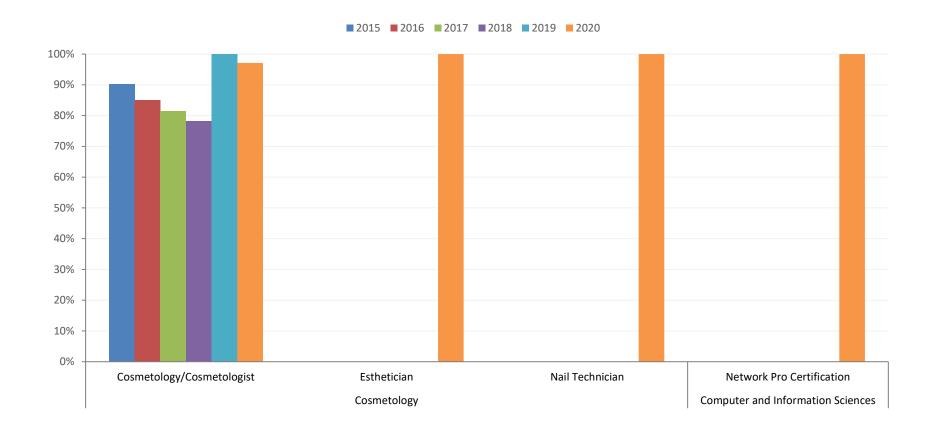
Underprepared first-time summer/fall entering degree-seeking undergraduates in each subject are tracked to determine whether they successfully complete a college-level course in the subject they entered not ready (math, reading, writing) within two years.



Source: THECB CBM001 and CBM002

# STATE LICENSURE RATES FOR COSMETOLOGY AND COMPUTER/INFORMATION SCIENCES

Programs for Esthetician and Nail Technician started in 2019 by Cosmetology. Network Pro Certification program was offered for the first time in 2019 through Computer and Information Sciences.



Program Names based on CIP Codes used by National Center for Education Statistics

# STATE LICENSURE FOR COSMETOLOGY AND COMPUTER/INFORMATION SCIENCES

## NUMBER OF LICENSURE TESTS TAKEN

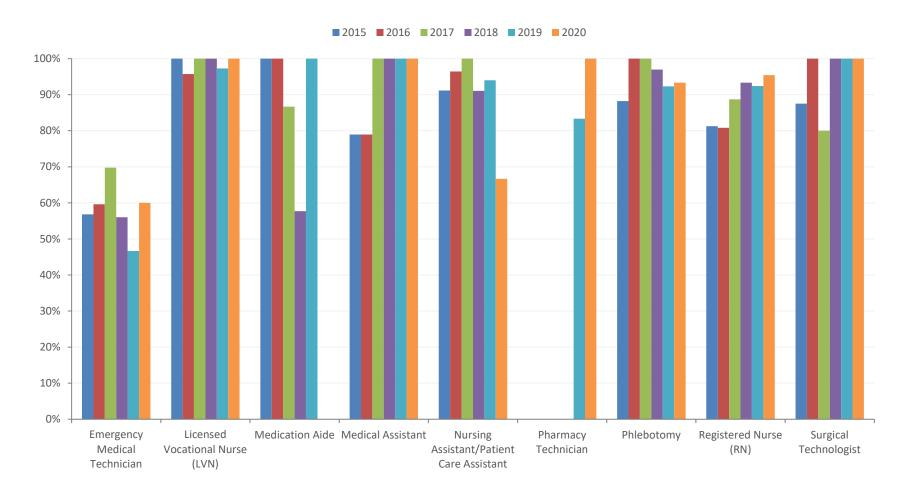
Year	Cosmetologist	Esthetician	Nail Technician	Network Pro Certification
2015	51			
2016	60			
2017	65			
2018	46			
2019	36			
2020	35	2	4	6

## NUMBER OF LICENSURE TESTS PASSED

Year	Cosmetologist	Esthetician	Nail Technician	Network Pro Certification
2015	46			
2016	51			
2017	53			
2018	36			
2019	36			
2020	34	2	4	6

## STATE LICENSURE RATES FOR HEALTH PROFESSIONS

In 2015, the program for Medical Assistant License was added and the Pharmacy Technician program started in 2018.



Program Names based on CIP Codes used by National Center for Education Statistics

# STATE LICENSURE FOR HEALTH PROFESSIONS

## NUMBER OF LICENSURE TESTS TAKEN

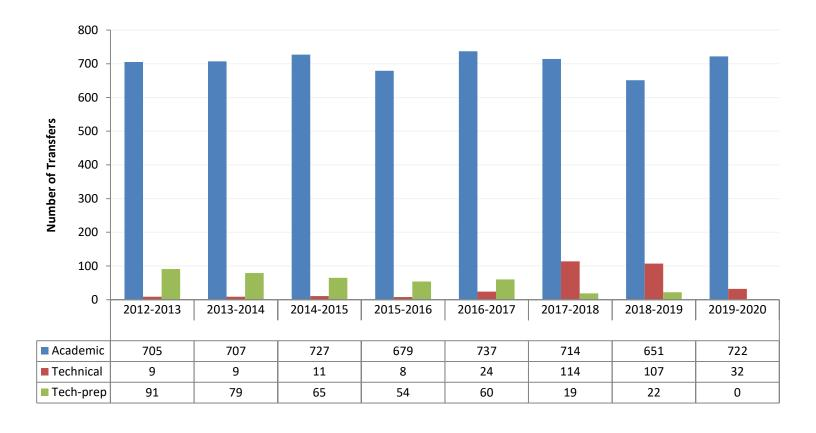
Year	Emergency Medical Technician	Licensed Vocational Nurse (LVN)	Medication Aide	Medical Assistant	Nursing Assistant/ Patient Care Assistant	Pharmacy Technician	Phlebotomy	Registered Nurse (RN)	Surgical Technologist
2015	44	46			113			144	8
2016	52	47	8		112		15	120	10
2017	43	29	30	6	88		15	133	10
2018	50	36	26	8	56		33	105	12
2019	45	37	19	8	50	12	26	92	8
2020	24	15	33	15	9	9	6	109	8

## NUMBER OF LICENSURE TESTS PASSED

Year	Emergency Medical Technician	Licensed Vocational Nurse (LVN)	Medication Aide	Medical Assistant	Nursing Assistant/Aide and Patient Care Assistant	Pharmacy	Phlebotomy	Registered Nurse (RN)	Surgical Technologist
2015	25	46			103			117	7
2016	31	45	8		108		15	97	10
2017	30	29	26	6	88		15	118	8
2018	28	36	15	8	51		32	98	12
2019	21	36	19	8	47	10	24	85	8
2020	22	9	33	13	9	6	6	104	8

## TRANSFER TO FOUR-YEAR INSTITUTION

Student Migration Report compares fall enrollment in public community, state, and technical colleges of Texas to the following year fall enrollment for each institution. Transfers includes graduates, non-graduates, core curriculum completers and field of study completers.

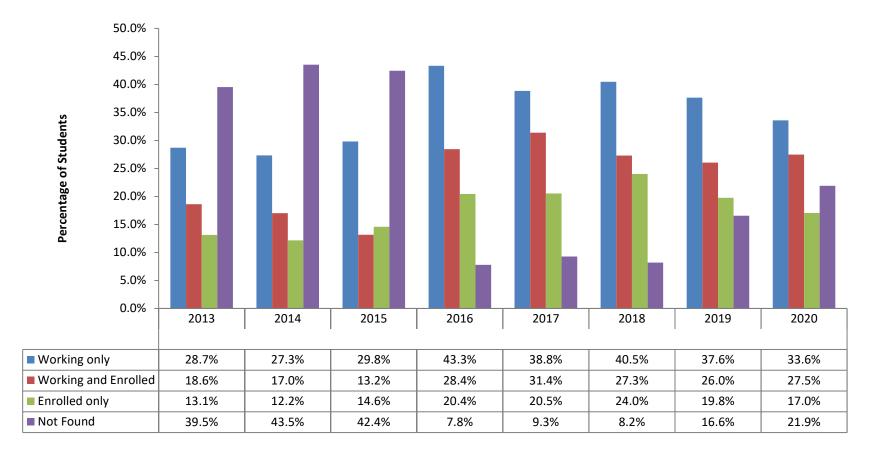


Data for 2020-2021 is not available.

Source: THECB Student Migration Report

#### WORKING OR ENROLLED WITHIN ONE YEAR AFTER AWARD

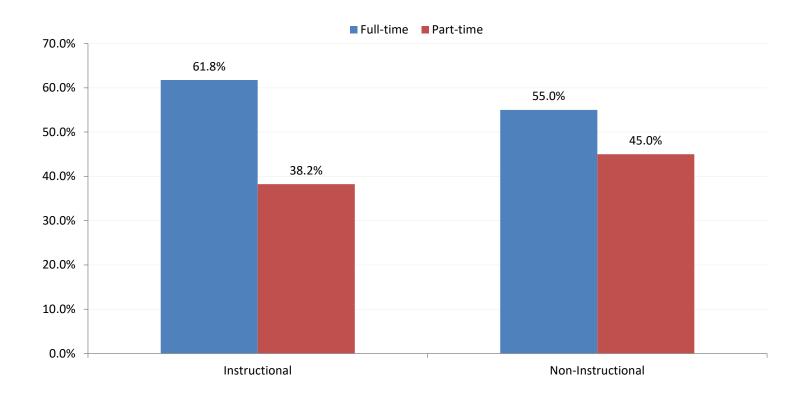
Students found working or enrolled in Texas within one year after earning a degree or certificate. Students awarded a degree or certificate in a given year who are employed in the  $4^{th}$  quarter of the calendar year in which the program year ends or enrolled in a Texas public, private (independent), and for-profit (career) institution of higher education in the fall semester after receiving the award. This measure was revised to match the 60x30TX State Strategic Plan.



Source: THECB CMB001, CBM009, Unemployment Insurance (UI) wage records, Office of Personnel Management (OPM) wage records

### FACULTY AND STAFF DATA

### FULL-TIME AND PART-TIME FACULTY/STAFF FOR FALL 2020

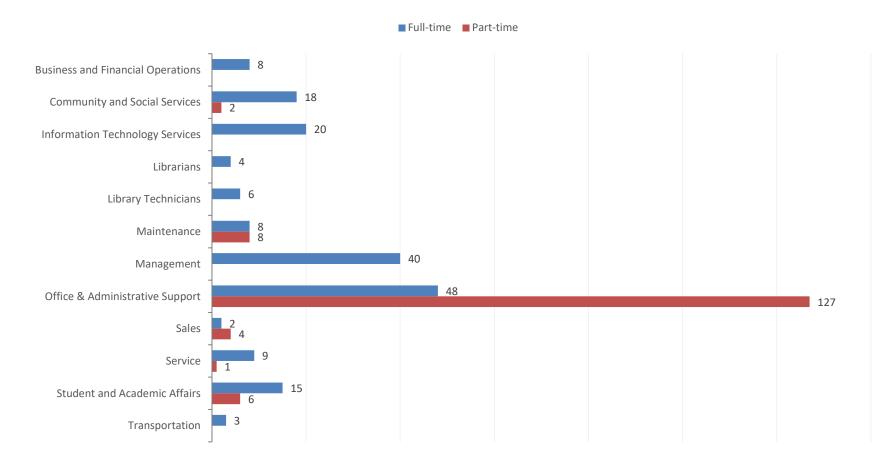


Fall 2021 Data is not available

Source: IPEDS Fall 2021

#### NON-INSTRUCTIONAL BY OCCUPATIONAL CATEGORY FOR FALL 2020

IPEDS uses the 2018 Standard Occupational Classification system (<a href="https://www.bls.gov/soc/">https://www.bls.gov/soc/</a>) to assist institutions in classifying employees into occupational categories for reporting purposes.



Fall 2021 Data is not available

Source: IPEDS Fall 2021

### COSTS

#### ANNUAL ACADEMIC COSTS FOR 2021-2022

Trinity Valley Community College maintains an open-door admissions policy and constantly strives to provide programs beneficial to all students. Applicants are considered for admission without regard to race, creed, color, national origin, sex, age, or handicap.

Costs						
Average Annual Total Academic Costs for Resident						
Undergraduate Student Taking 30 SCH, FY 2022						
		Peer Group				
Type of Cost	Institution	Average				
In-district Total Academic Cost	\$2,640	\$3,003				
Out-of-district Total Academic Cost	\$4,638	\$4,306				
Off-campus Room & Board	\$6,931	\$7,577				
Cost of Books & Supplies	\$1,775	\$1,271				
Cost of Off-campus Transportation	\$5,022	\$4,713				
and Personal Expenses						
Total In-district Cost	\$16,368	\$16,564				
Total Out-of-district Cost	\$18,366	\$17,867				

Source: THECB Institutional Online Resume 2021

### EDUCATIONAL PROGRAMS



#### NATIONALLY RECOGNIZED



2023 - Top 150 Community Colleges by Aspen Institute



2019 - Top 150 Community Colleges by Aspen Institute



2017 - Top 150 Community Colleges by Aspen Institute



2017 – Gold-Level Military Friendly School Award by Victory Media

### STUDENT ACTIVITIES









## **FOOTBALL**

The Cardinals have produced three perfect 12-0 seasons (1994, 1997, 2014)

Former Cardinal John Randle (1986-1987) was inducted into the Pro Football Hall of Fame in 2010





# MEN'S BASKETBALL

The Cardinals have advanced to the NJCAA tournament nine times, the latest in 2019.

Former Cardinal coach Leon Spencer is the all-time winningest Texas JUCO coach with 809 wins.

# WOMEN'S BASKETBALL

The Lady Cardinals have won and NJCAA-leading eight national championships (1994, 1996,1997, 1999, 2004, 2012, 2103, 2014).

The Lady Cardinals have qualified for 27 national tournaments, including the last 15 straight.





## SOFTBALL

The Cardinal softball program has qualified for two NJCAA tournaments (2013 and 2021).

In 2021, the Cardinals won the Region XIV Conference East Zone Tournament.

# WOMEN'S SOCCER

Women's soccer completed their first year at the college in 2022.

Home games are played on campus in The Pit just south of Cardinal Gym.





# MEN'S SOCCER

Men's soccer completed their first year at the college in 2022.

Home games are played on campus in The Pit just south of Cardinal Gym.

## **VOLLEYBALL**

The Lady Cardinals have made one national tournament appearance, having finished fifth at the event in 2018.

In 2019, the Lady Cardinals earned the No. 2 seed at the Region XIV Tournament.





# RODEO

The TVCC rodeo team annually sends participants to the College National Finals Rodeo in Casper, Wyoming.


In 2022, TVCC was represented at CNFR by four participants and enjoyed the most success in program history.

# CHEER

Cardinal cheer has produced 13 National Cheerleaders Association championships, including the Small Coed Division title in April 2022.

Miranda Lambert's mother, Beverly, is a Cardinal cheer alum, having cheered at the college in the late 1970s.





# CARDETTES

Cardettes won the Open Pom Division National Championship in 2022.

## E-SPORTS

Esports completed their first year at the college.

In the spring of 2022 season, the college qualified one team for the playoffs.





# BAND

The TVCC Cardinal Band program had four students who qualified for the All-State Band and performed in Spring 2022.

## BEEF CATTLE SHOW TEAM

The TVCC Beef Cattle Show Team earned numerous awards during the 2021-2022 show season competing at five major shows.

Houston Livestock Show Dixie National Livestock Show Cattleman's Congress Livestock Show Tulsa State Fair Livestock Show Four States Fair Livestock Show



### STUDENT LIFE



Ag Club

Alpha Delta Nu

Anime Club

Ark

Band

Cardinal Choir

**Cardinal Regiment Band** 

**Cardinal Singers** 

**Cardinal Choir** 

**Chamber Singers** 

**Encore Choir** 

Fellowship of Christian Athletes

Golf Club

National Association for Music Education (NAFME)

Phi Theta Kappa

Science Club

**Student Government Association** 

**Texas Nursing Students Association** 

TVCC Theatre

### ACTIVITIES AT THE VALLEY



Valley Disc Golf Course



Food Truck Friday



Youth Skills Football Camp



**Student Activities** 



TVCC Foundation Golf Tournament

### FINANCIAL STATEMENTS

#### STATEMENT OF REVENUES, EXPENSES AND CHANGES IN NET POSITION

#### Statement of Revenues, Expenses, and Changes in Net Position Fiscal Year Ended August 31

	2021	2020	Change			
Operating Revenues				Non-Operating Revenues (Expenses)		
Tuition and Fees - net	\$ 7,877,046	\$ 4,962,566	\$ 2,914,480	State Appropriations	\$ 15,252,721	\$ 15,765,734
Auxiliary Enterprises - net	2,526,956	3,433,834	(906,878)	Ad Valorem Taxes	19,055,153	17,218,609
Federal Grants/Contracts	6,786,522	2,409,362	4,377,160	Federal Non-op Revenue	4,988,596	12,833,944
State Grants/Contracts	581,495	398,168	183,327	Payments for Collection of Taxes	(496,768)	(446,272)
Non-government Grants/Contracts	23,129		23,129	Gifts		2,219,219
Sales and Services of Educational Activities	122,284	132,509	(10,225)	Other Non-op Revenue	215,478	296,256
Other	164,308	128,545	35,763	Investment Income	96,633	191,722
Total Operating Revenues	\$ 18,081,740	\$ 11,464,984	\$ 6,616,756	Loss on Disposal of Fixed Assets	(12,435)	(12,811)
Operating Expenses				Interest on Capital-related Debt	(54,459)	(75,580)
Instruction	\$ 15,356,362	\$ 16,435,843	\$ (1,079,481)	Total Non-Operating Revenues (Expenses)	\$ 39,044,919	\$ 47,990,821
Public Service	731,180	721,524	9,656	Increase in Net Position	\$ 8,469,108	\$ 6,878,464
Academic Support	6,812,173	7,651,067	(838,894)	mercuse in the Fostion	5 0,107,100	5 0,070,101
Student Services	4,158,791	5,036,995	(878,204)			
Institutional Support	6,294,775	5,274,705	1,020,070	Net Position as originally stated, Beginning of The Year	30,663,054	23,784,590
Operation and Maintenance of Plant	3,143,256	2,983,723	159,533			
Scholarships and Fellowships - net	3,890,792	6,663,054	(2,772,262)	Prior Period Adjustment	(346,219)	
Auxiliary Enterprises	5,503,010	5,526,571	(23,561)			
Depreciation	2,767,212	2,283,859	483,353	Net Position, Beginning of year - restated	30,316,835	23,784,590
Total Operating Expenses	\$ 48,657,551	\$ 52,577,341	\$ (3,919,790)			
Operating Income (Loss)	\$ (30,575,811)	\$ (41,112,357)	\$ 10,536,546	Ending Net Position	\$ 38,785,943	\$ 30,663,054

Source: TVCC Annual Financial Report

\$ (513,013) 1,836,544 (7,845,348) (50,496) (2,219,219) (80,778) (95,089) 376 21,121 \$ (8,945,902) \$ 1,590,644

> 6,878,464 (346,219) 6,532,245 8,122,889

### STATEMENT OF NET POSITION

#### STATEMENTS OF NET POSITION AS OF AUGUST 31, 2021 AND 2020

ASSETS Current Assets		2021	_	2020
Cash and Cash Equivalents Accounts Receivable (net of allowance for doubtful accounts	\$	6,095,783	\$	5,694,086
of \$1,072,614 and \$1,215,951 respectively)  Receivable From TVCC Foundation		7,135,391 340,199		6,716,045 438.488
Inventory Prepaid Expenses		245,962 1,307,048		346,507 920.077
Total Current Assets	_	15,124,383	_	14,115,203
Noncurrent Assets		15,124,363	_	14,115,203
Cash and Cash Equivalents Investments		3,548,779 17.916.567		5,873,389 9,862,261
Capital Assets (Net)	_	55,056,219	_	55,748,480
Total Noncurrent Assets	_	76,521,565	_	71,484,130
TOTAL ASSETS	_	91,645,948	_	85,599,333
Deferred Outflows of Resources  Deferred Outflows Related to Pensions  Deferred Outflows Related to Other Post Employment Benefits  Total Deferred Outflows of Resources	_	3,370,414 4,496,765 7,867,179	_	4,404,432 5,425,211 9,829,643

Current Liabilities Accounts Payable and Accrued Liabilities Unearned Revenues Current Portion of Compensated Absences Current Portion of Capital Lease Current Portion of Contingent Liability Current Portion of Contractual Commitments Current Portion of Bonds Payable	3,462,796 7,574,128 49,307 25,000 174,221	2,702,452 6,523,499 56,275 25,000 184,952 1,200,000
Total Current Liabilities	11,285,452	10,692,178
Noncurrent Liabilities Accrued Compensable Absences Payable Net Pension Liability Net Other Post Employment Benefits Liability Capital Lease Payable Contractual Commitments Bonds Payable	443,766 9,468,624 28,599,260 - 844,453	506,474 9,680,885 29,550,414 25,000 1,007,943 2,400,000
Total Noncurrent Liabilities	39,356,103	43,170,716
TOTAL LIABILITIES	50,641,555	53,862,894
Deferred Inflows of Resources Deferred Inflows Related to Pensions Deferred Inflows Related to Other Post Employment Benefits Total Deferred Inflows of Resources	1,934,846 8,150,783 10,085,629	2,345,416 8,557,612 10,903,028
NET POSITION  Net investment in capital assets Restricted  Expendable  Financial Aid and Scholarships  Unrestricted	55,031,219 3,189,141 (19,434,417)	52,098,480 4,097,594 (25,533,020)
TOTAL NET POSITION	\$ 38,785,943	\$ 30,663,054

Source: TVCC Annual Financial Report

Information in the TVCC Fact Book is based on the best data available at the time it was produced.

Please visit the website for Trinity Valley Community College at www.tvcc.edu.

Trinity Valley Community College does not discriminate against any employee or applicant for employment because of race, color, religion, sex (including pregnancy), gender, national origin, age, disability, military status, genetic information, or on any other basis prohibited by law. For questions or concerns regarding discrimination based on disability, contact: ADA/Section 504 Coordinator, 100 Cardinal Drive, Athens, TX 75751, 903-675-6224, disability@tvcc.edu. For all other questions or concerns regarding discrimination including discrimination based on sex, including sexual harassment, contact: Director of Human Resources/Title IX Coordinator, 100 Cardinal Drive, Athens, TX 75751, 903-675-6215, humanresources@tvcc.edu.